

3 Tall Pines LLC

Sample 473-112023-184

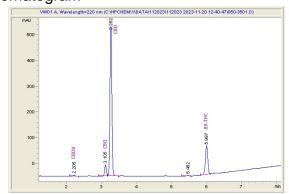
Peppermint Bark Bar

Sample Submitted: 11-20-2023; Report Date: 11-28-2023 Sample Unit Size: 83.00 g

Peppermint Bark Bar

Edible: Candy

Chromatogram



Cannabinoid Profile by HPLC

0.26% Delta-9-THC
1.08% свр
1.43% Total Cannabinoids

 Delta-9-THC
 0.26
 215.8

 Total Cannabinoids
 1.43
 1187.7


 Calculated Total THC
 0.26
 215.80

 Calculated CBD Yield
 1.08
 895.57

 Calculated Total THC = Delta-9-THC + 0.877 * THCA
 Calculated Maximum CBD Yield = CBD + 0.877 * CBDA

Marin Analytics, LLC 250 Bel Marin Keys Blvd, Suite D4 Novato, CA 94949

833-321-TEST / info@marinanalytics.com



Mike Clemmons Lab Manager

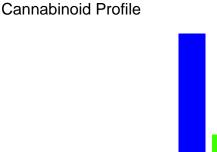
This sample has been tested by Marin Analytics, LLC using valid testing methodologies and a quality system. Values reported relate only to the sample tested. Marin Analytics, LLC makes no claims as to the efficacy, safety, or other risks associated with any detected or non-detected levels of any compounds reported herein. This Certificate shall not be reproduced except in full without the written approval of Marin Analytics, LLC. Copyright 2023 Marin Analytics, LLC All Rights Reserved.

Cannabinoid

CBDV

CBG

CBD



 CBDV
 CBG
 CBD
 Delta-9-THC

 0.01
 0.082
 1.079
 0.26

% wt

0.01

0.082

1.079

mg/unit

8.3

68.06

895.57