

#### Dahsnü Chrome



- Cold and hot water function •Lead free brass material
- •Ceramic cartridge: 500,000 times
- no leakage
- •Max Flow rate: 2.2 gpm with pressure
- 60psi/413.4kpa
- Spout reach 9 7/16"
- •Spout height 6 5/8"
- •Hose reach: 40 inches
- •Box Weight 6.43lbs
- Box Measures: 23.5x12.8x3.1 inches

SKU: BMKF093CHR

#### Dahsnü Black



- Cold and hot water function Lead free brass material
- Ceramic cartridge: 500,000 times
- Max Flow rate: 2.2 gpm with pressure
- 60psi/413.4kpa
- Spout reach 9 7/16"
- •Spout height 6 5/8"
- •Hose reach: 40 inches •Box Weight 6.43lbs
- •Box Measures: 23.5x12.8x3.1 inches

SKU: BMKF093BM

#### Dahsnü ORB



- Cold and hot water function
- ·Lead free brass material
- •Ceramic cartridge: 500,000 times
- no leakage
- •Max Flow rate: 2.2 gpm with pressure 60psi/413.4kpa
- •Spout reach 9 7/16"
- •Spout height 6 5/8"
- •Hose reach: 40 inches
- Box Weight 6.43lbs
- Box Measures: 23.5x12.8x3.1 inches

SKU: BMKF093ORB

#### Döretz Chrome



- Cold and hot water function
- ·Lead free brass material
- •Ceramic cartridge: 500,000 times
- no leakage
- •Max Flow rate: 2.2 gpm with pressure
- 60psi/413.4kpa
- •Spout reach 8 1/16"
- •Spout height 3 3/8"
- •Hose reach: 40 inches
- Box Weight: 6.68lbs
- •Box Measures: 23.5x12.8x3.1 inches

SKU: BMKF092CHR

#### Döretz Black



- Cold and hot water function
- ·Lead free brass material
- •Ceramic cartridge: 500,000 times
- no leakage
- •Max Flow rate: 2.2 gpm with pressure 60psi/413.4kpa
- •Spout reach 8 1/16"
- •Spout height 3 3/8"
- •Hose reach: 40 inches
- •Box Weight: 6.68lbs
- •Box Measures: 23.5x12.8x3.1 inches

SKU: BMKF092BM



#### Sëgen Chrome



- •Hot and Cold water mixer ·Lead free brass material
- Ceramic cartridge: 500.000 times
- no leakage •Max Flow rate: 2.2 gpm with pressure 60psi/413.4kpa
- •Spout reach 4 7/16"
- •Spout height 3 7/8" •Box Weight: 6.25lbs
- •Box Measures: 18.5x10x3 inches

SKU: BMBF110CHR

#### Sëgen Black



- •Hot and Cold water mixer
- ·Lead free brass material
- •Ceramic cartridge: 500,000 times no leakage
- •Max Flow rate: 2.2 gpm with pressure 60psi/413.4kpa
- •Spout reach 4 7/16"
- •Spout height 3 7/8"
- •Box Weight: 6.25lbs
- •Box Measures: 18.5x10x3 inches

SKU: BMBF110BM

#### Rëgen Black



- Hot and Cold water mixer ·Lead free brass material
- Ceramic cartridge: 500,000 times
- no leakage •Max Flow rate: 2.5 gpm with pressure 80psi
- •Hose reach: 60 inches
- •Box Weight: 8.75lbs
- •Box Measures: 17x12x6 inches

SKU: BMSH111BM

### Spülung Chrome



- •Hot and Cold water mixer
- ·Lead free brass material •Ceramic cartridge: 500,000 times no leakage
- •Max Flow rate: 2.5 gpm with pressure
- •Hose reach: 60 inches •Box Weight: 9.5lbs
- •Box Measures: 17x12x6 inches

SKU: BMSH101CHR





### Undermount 18x16



- 16 gauge stainless steel
- Premium 304 grade stainless steel
- Brushed Stainless finish Easy to clean and long-lasting
- Heavy duty sound guard padding and undercoating
- Slanted bottom with elegant drain grooves for easy draining
- Zero Radius inside corners

SKU: BMHMSS-1816/SB

## Farmhouse 32x25



- 16 gauge stainless steel
- Premium 304 grade stainless steel
- Brushed Stainless finish Easy to clean and long-lasting
- Heavy duty sound guard padding and undercoating
- Slanted bottom with elegant drain grooves for easy draining
- Zero Radius inside corners

SKU: BMFHSS-3225/SB

### Undermount 24x18



- 16 gauge stainless steel
- Premium 304 grade stainless steel
- Brushed Stainless finish Easy to clean and long-lasting
- Heavy duty sound guard padding and undercoating
- Slanted bottom with elegant drain grooves for easy draining
- Zero Radius inside corners

SKU: BMHMSS-2418/SB

### Drop - In 31x21



- 20 gauge stainless steel
- Premium 304 grade stainless steel
- Brushed Stainless finish Easy to clean and long-lasting
- Heavy duty sound guard padding and undercoating

SKU: BMDISS-3121/SB

### Undermount 30x18



- 16 gauge stainless steel
- Premium 304 grade stainless steel
- Brushed Stainless finish Easy to clean and long-lasting
- Heavy duty sound guard padding and undercoating
- Slanted bottom with elegant drain grooves for easy draining
- Zero Radius inside corners

SKU: BMHMSS-3018/SB

### Drop - In 33x22





- 20 gauge stainless steel
- Premium 304 grade stainless steel
- Brushed Stainless finish Easy to clean and long-lasting
- Heavy duty sound guard padding and undercoating

SKU: BMDISS-3322/DB



One-Handle

**Pulldown Kitchen Faucets** Also Available in: Brushed Gold ORB White











NSF/ANSI 61 NSF/ANSI 372





Ceramic cartridge

## Pulldown Kitchen Faucets





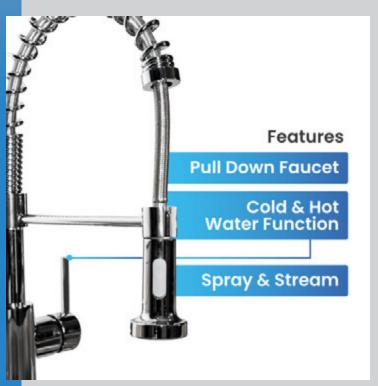


Dahsnü / 82H11





## Pulldown Kitchen Faucets









Döretz / 82H10



# Pulldown Kitchen Faucets

## Brüdermaim vs. Competition

KITCHEN FAUCETS	BRUDERMAIM	COMPETITION
MATERIAL	LEAD FREE BRASS	ALLOY STEEL/UNSPECIFIED METAL/ZINC/BRASS
NSF/ANSI 61 & NSF/ANSI 372 COMPLIANCE	YES	NO
HOSE/SUPPLY LINES MATERIAL	STAINLESS STEEL	UNSPECIFIED/ POLYETHYLENE/NYLON
FITS 1-3 HOLES	YES	DEPENDING ON THE PRODUCT
EASY INSTALL BRASS LOCK NUT	YES	NO
CERAMIC CARTRIDGE	YES	NO
WHAT CUSTOMER IS PAYING FOR	QUALITY + STYLE	UNRELIABLE PRODUCT



# Bathroom Vessel Faucet















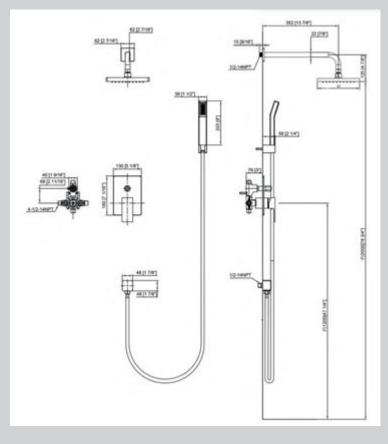
NSF/ANSI 61 NSF/ANSI 372

Built to last Built in Lead Easy to install Free Brass

Sëgen / 83H27



# Pressure Balance Shower System
















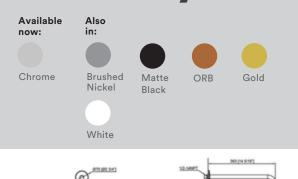


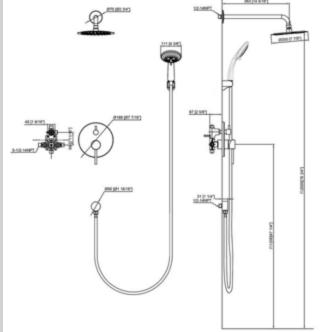




Single Handle

Pressure Balance Shower System



























# Handmade Undermount Kitchen Sinks

Premium 16- gauge, T-304 stainless steel

25-37% thicker than most standard kitchen sinks



Equipped with drain grooves that direct water and ensure the most efficient drainage

Zero radius corners



Under coating features sound dampening system with extra-thick padding on all sides for superior noise reduction







Each accessory is thoughtfully packed in individual boxes to reduce the risk of components scratching the sink and ensure that the product is received by the customer in the same way that it left the factory.

Available in 18x16x8"/24x18x9"/30x18x9"





32x24.5

that the product is received by the customer in the same way that it left the factory.



Deep Drawn Drop-in Kitchen Sinks

INCLUDED ACCESSORIES

\*Premium 20- gauge, T-304 stainless steel

\*The widest rubber padding coverage in the market

\*Under coating features sound dampening system withextra-thick padding on all sides for superior noise reduction

\*Each accessory is thoughtfully packed in individual boxes to reduce the risk of components scratching the sink and ensure that the product is received by the customer in the same way that it left the factory.



FOR MORE INFORMATION

31x21x10"



33x22x6"

## **CONTACT US**

www.brüdermaim.com brudermaim@buniccorp.com (312) 483-9738



/brudermaim



/brudermaim







www.brudermaim.com