# melr.

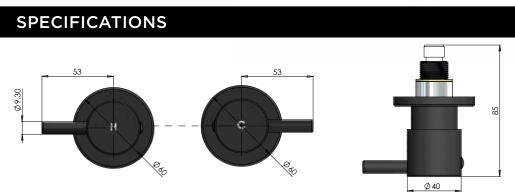


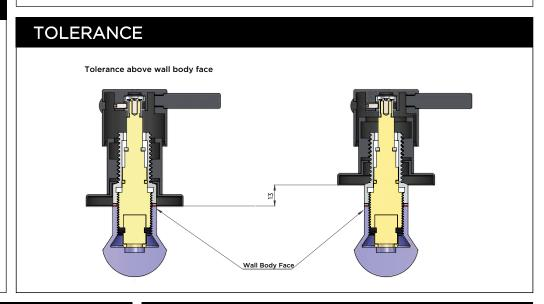
#### **FEATURES**

- Refer to the Meir website for warranty terms & conditions, and available finishes
- 1/4 turn 85mm ceramic spindle
- Flow rate 20L p/min at 3 bar pressure.
- · Solid brass construction
- Required Parts MSABR00/MP13
- Box Weight 0.6Kg

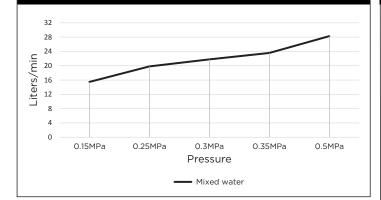
#### **CARE**

- Do not install tapware using any form of acetone silicones.
- Do not apply physical items (such as tools)directlytoproduct.
- Never use house-hold or commercial detergents, citrus based cleaners, or abrasive cleaners.
- Clean using a mild washing soap solution rinsed, and dry with a soft cloth.
- Check for any product defects before installation.
- Refer to the installation manual for correct installation.





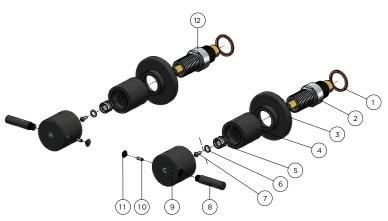
#### FLOW RATE GRAPH



### CREDENTIALS

Watermark AS/NZS 3718 WMKA 20374

## EXPLODED VIEW



- 1. Fibre washer
  - tridge 6. Washer
- 5. Connector
- 9. Handle 10. Screw
- 2. Cold cartridge

3. Back plate

- 7. Screw
- 11. Decor knob

- 4. Nut
- 8. Handle lever
- 12. Hot cartridge