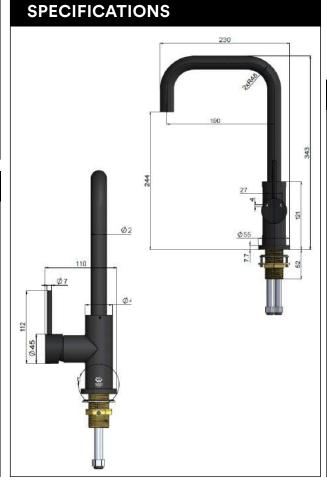
# meir.

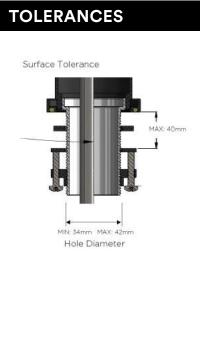
### **FEATURES**

- Refer to the Meir website for warranty terms & conditions, and available finishes.
- Flow rate **6** L p/m at 3 bar pressure.
- European components and cartridge
- Solid brass construction
- Box Weight 2.1 Kg

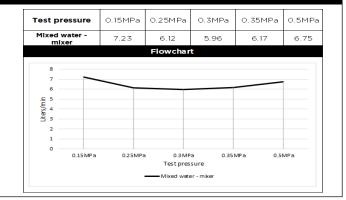
#### **CARE**

- Do not install tapware using any form of acetone silicones.
- Do not apply physical items (such as tools) directly to product.
- Never use house-hold or commercial detergents, citrus based cleaners, or abrasive cleaners.
- Clean using a mild washing soap solution rinsed, and dry with a soft cloth.
- Check for any product defects before installation.
- Refer to the installation manual for correct installation.





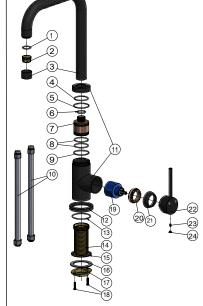
### **FLOW RATE GRAPH**



## **CREDENTIALS**

- Watermark AS/NZS3718WMKA25013
- 5-star WELS rated
- 6 Iltres p/minute
- WELS registration No: T36450

# **EXPLODED VIEW**



	N0.	Part Number
	1	O-ring
	2	Aerator
	3	Spout
	4	O-ring
	5	Wear-resisting ring
	6	O-ring
	7	Connector
	8	O-ring
	9	Wear-resisting ring
	10	Inlet hose
	11	Body
	12	Base
	13	O-ring
	14	Thread tube
	15	Flat rubber washer
	16	Washer
	17	Mout nut
	18	Bolt
	19	D35 cartridge
	20	Nut
	21	Decor cover
	22	Handle
	23	Screw
	24	Decor Knob