

Beyond LED Yonah 3rd Gen Linkable T8 LED Integrated Lamps perform efficiently in conditions where low voltage, halogen, or fluorescent luminaires have traditionally been used. Our LED tubes incorporate integral drivers, are self-supporting and can be surface mounted. Individual units can be plugged together for continuous lengths up to 200W. Our Yonah 3rd Gen Lamps connect directly to line voltage and can be used in any interior space.

Product Features

- Efficacy up to 140 Lumens per watt
- 6 Wattages Adjustable 18W/20W/22W/25W/28W/30W
- 6 CCT Adjustable 3K/3500K/4K/5K/6K/6500K
- Operates directly from line voltage
- Usable as a stand alone fixture

- Linkable up to 200W at AC120V
- Aluminum and PC housing
- Input Voltage 100-277Vac 50-60Hz
- ETL Listed
- 5 Year warranty

YONAH 3rd Gen

SKU #	Model #	Wattage Adjustable	Lumens	CCT Adjustable	Size	Lens	Input Voltage	Certifications
156779	BLT-T8-30P4FT-INT2-MM	18W/20W/22W/ 25W/28W/30W	Max 4200Lm	3K/3500K/4K 5K/6K/6500K	4FT	Frosted	100-277Vac	ETL
156780	BLT-T8-60P8FT - INT2-MM	40W/45W/48W/ 52W/56W/60W	Max 8400Lm	3K/3500K/4K 5K/6K/6500K	8FT	Frosted	100-277Vac	ETL

SKU: 156779

Specifications

Parameter	Description	Value		
	Model No.	BLT-T8-30P4FT-INT2-MM		
	Wattage Adjustable	18W/20W/22W/25W/28W/30W		
	Lumen	4200Lm		
General	Lumen Efficacy	Up to 140LM/W		
Performance	Color Temperature	3K/3500K/4K/5K/6K/6500K		
	CRI (Ra)	>80		
	Beam Angle	120° Degree		
	Diffuser Type	Frosted		
Electrical	Input Voltage	100-277Vac		
	Frequency	50/60Hz		
	Power Factor	≥0.95		
	Operating Temperature	N/A		
Physical	Operating Humidity	N/A		
	Storage Temperature	N/A		
	LED Type	N/A		
	Housing Material	Aluminium + PC		
	Housing Color	White		
Qualification	IP Rating	IP22		
	Warranty	5 Year		









SKU: 156780

Specifications

Parameter	Description	Value
	Model No.	BLT-T8-60P8FT - INT2-MM
	Wattage Adjustable	40W/45W/48W/52W/56W/60W
	Lumen	7800Lm
General Performance	Lumen Efficacy	Up to 140LM/W
Performance	Color Temperature	3K/3500K/4K/5K/6K/6500K
	CRI (Ra)	>80
	Beam Angle	120° Degree
	Diffuser Type	Frosted
Electrical	Input Voltage	100-277Vac
	Frequency	50/60Hz
	Power Factor	≥0.95
	Operating Temperature	N/A
Physical	Operating Humidity	N/A
	Storage Temperature	N/A
	LED Type	N/A
	Housing Material	Aluminium + PC
Overlifteettee	Housing Color	White
Qualification	IP Rating	IP22
	Warranty	5 Year



Accessories

Linkable Options





Mounting Clips



Linkable Options Mounting Clips



Installation, Hanging



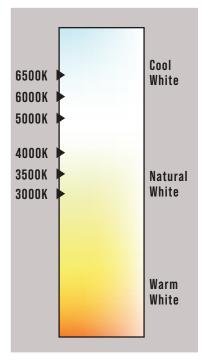




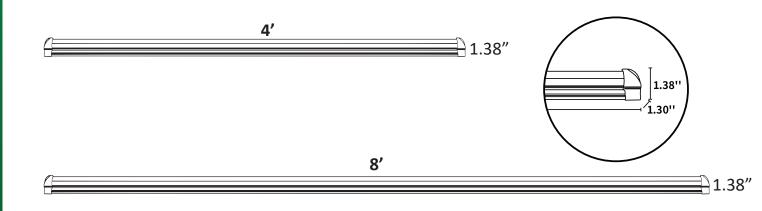




Correlated Color Temperature (CCT)



Dimension

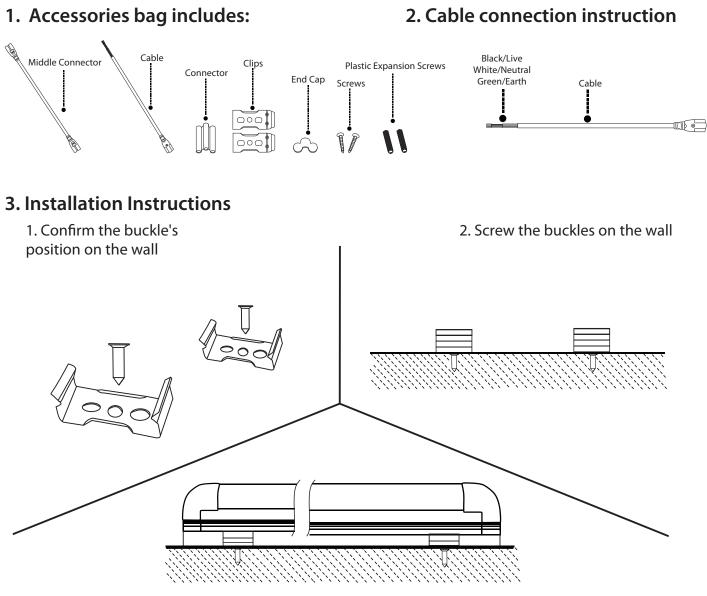




Installation

Installation Guide for Surface Mounted LED Tube Integrated T8

This is LED surface mounted light. Please take the time to read this quick installation guide. The guide contains important information and notes regarding installation and operation.



3. Fix the light into the buckles

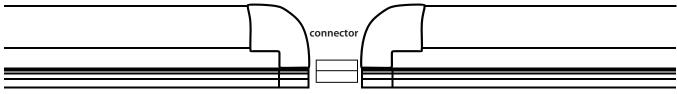




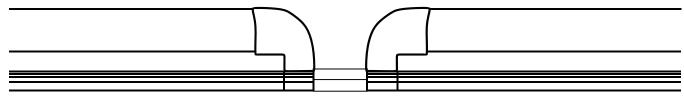


Installation

Connection Installation



1.Please find the connector in the accessories bag



2. Plug the connector into the tube

Notes:

For safety standard, in a row please do not connect more than 300w (add up) at 120VAC, do not connect more than 600w (add up) at 220-277VAC.

Warnings

End cap: Please insert the END CAP at the end of last connection lamp as isolation protection. This product must be installed in accordance with the applicable installation code by a person familiar with the construction and operation of the product and hazards involved. Risk of fire or electric shock. LED tube installation requires knowledge of luminaries' electrical systems. If not qualified, do not attempt installation. Contact a qualified electrician.

Do not use with dimmers. Small noises when shaking does not affect the quality.



Packaging

SKU	Size	Dimension (Inches)	Qty	Net Weight	Gross Weight
15677	9 4FT	48.82 x 8.27 x 7.08	20 Pcs/Box	14.53 LBS	17.86 LBS
15678	0 8FT	95.28 x 8.27 x 7.48	20 Pcs/Box	28.66 LBS	33.40 LBS










Application Picture



Warranty

5 Year Warranty