SET KARTELL BY LAUFEN

Countertop small washbasin 81533.1



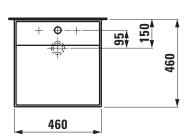
TECHNICAL DA	ТА
Order no.	81533.1
Certified to	EN 31
Dimensions	460 x 460 mm
Inside dimensions	
of the basin	444 x 315 mm
Specification	with special hidden drain
	Charge 111 – 1 centre tap hole, without overflow
Special specification	Charge 112 - without tap holes, without overflow
	Charge 158 – 3 tap holes, without overflow
	Charge 815 – 1 centre tap hole, 1 hole right for
	mixing unit, without overflow
	Charge 104 - 1 centre tap hole, hidden overflow
	Charge 108 – 3 tap holes, hidden overflow
	Charge 814 – 1 centre tap hole, 1 hole right for
	mixing unit, hidden overflow
Weight	12,0 kg
Accessories excl.	Towel frame, order no. 38533.4

Colours SPECIFICATION TEX	see colour table
	Mounting set M10 x 140 mm, order no. 89988.2
Mounting acc. excl.	Siphon D40 chrome, order no. 89397.9
	order no. 89830.2
	Charge 104, 108, 814 – pop up valve,
	overflow always open, order no. 89830.1
	Charge 111, 112, 158, 815 - valve without
Mounting acc. incl.	Valve pre-assembled

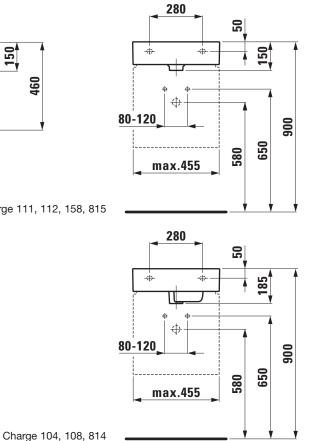
Countertop small washbasin KARTELL BY LAUFEN, SaphirKeramik EN 31, dimensions 460 x 460 mm, square

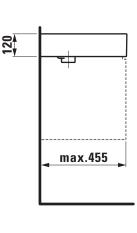
1 centre tap hole, without overflow, valve without overflow always open Special feature: with special hidden drain, valve pre-assembled Further options / accessories: Surface refinement LCC (only white), without tap holes and overflow, 3 tap holes without overflow, 1 centre tap hole with 1 hole right for mixing unit and without overflow, 1 centre tap hole with hidden overflow, 3 tap holes with hidden overflow, 1 centre tap hole with 1 hole right for mixing unit and hidden overflow, towel frame, bathtubs, shower trays, furniture, accessories Order no. 81533.1

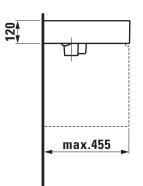
TECHNICAL DRAWINGS / S 1 : 20



Charge 111, 112, 158, 815







LAUFEN