

iQ700, Built-in oven with added steam function, 60 x 60 cm, Stainless steel HR676GBS6B













Included accessories

2 x combination grid

1 x universal pan

Optional accessories

HZ915003 HZ66X650 HZ638370 HZ638170

HZ636000

HZ634000

HZ631070

HZ625071

HZ531010 HZ327000 Shorten your cooking time thanks to fast preheat, coolStart and activeClean. And remote control your oven from anywhere with Home Connect.

- ✓ fast preheat: reach the required baking temperature sooner; coolStart: no need to preheat the oven for deep frozen food.
- ✓ activeClean: the automatic system for effortless cleaning.
- ✓ pulseSteam: for crispy crusts and juicy roasts.
- ✓ cookControl Plus: guaranteed success for numerous dishes.
- ✓ 4D hotAir: flexible choice of shelf.

Feature

Technical Data

Color / Material Front : Stainless steel

Construction type: Built-in

Integrated Cleaning system: Hydrolytic, Pyrolytic

Required niche size for installation (HxWxD): 585-595 x 560-568 x

550

Dimensions: 595 x 594 x 548

Dimensions of the packed product (HxWxD) (mm): 675 x 690 x 660

Control Panel Material: Stainless steel

Door Material : Glass Net weight (kg) : 41.468 Usable volume of cavity (l) : 71

Cooking method: Bottom heat, Conventional heat, Full width grill, Half width grill, Hot Air-Eco, Hot air grilling, low temperature cooking,

Pizza setting, pre-heating, warming Temperature control : electronic Number of interior lights : 1 Approval certificates : CE, VDE

Length of electrical supply cord (cm): 120

EAN code: 4242003794876 Number of cavities (2010/30/EC): 1 Energy efficiency rating: A+

Energy consumption per cycle conventional (2010/30/EC): 0.87 Energy consumption per cycle forced air convection (2010/30/EC):

0.69

Energy efficiency index (2010/30/EC): 81.2

Connection rating (W): 3600

Current (A): 16 Voltage (V): 220-240 Frequency (Hz): 60; 50 Plug type: no plug





iQ700, Built-in oven with added steam function, 60 x 60 cm, Stainless steel HR676GBS6B

Design

- 3.7" TFT touchDisplay
- Cavity inner surface: enamel anthracite
- Drop down oven door, softClose, softOpen
- Stainless steel control dial
- We recommend you to choose complementary products within IQ700, in order to assure an optimal design combination of your Built-In appliances.

Features

- Digital temperature display with proposal
- Actual temperature display
- Heating-up indicator
- Electronic door lock
- Control panel lock
- · Automatic safety switch off
- Residual heat indicator
- Start button
- Door contact switch
- WLAN Home connect enabled
- cookControl Plus
- Electronic oven clock timer
- LED light, Light on/off when door opened/closed
- Tank empty indicator
- Integral cooling fan
- 5 shelf positions in oven

Cleaning

- activeClean
- Full glass inner door

Programmes/functions

- Additional heating methods with steam: reheating with steam, Dough proving
- Additional functions:
- Descaling programme
- Drying function
- Fast preheat

Accessories

- 2 x combination grid, 1 x universal pan
- Cavity with shelf support rails, pyrolitic proof

Technical information

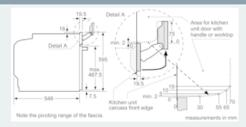
- Energy efficiency rating (acc. EU Nr. 65/2014): A+
- Energy consumption per cycle in conventional mode: 0.87 kWh
- Energy consumption per cycle in fan-forced convection mode: 0.69
- Number of cavities: Main cavity
- Heat source: electrical
- Cavity volume: 71 litres
- 1 | Water tank capacity:
- Temperature range 30 °C 275 °C
- Location of water tank: Outside cavity
- Total connected load electric: 3.6 KW

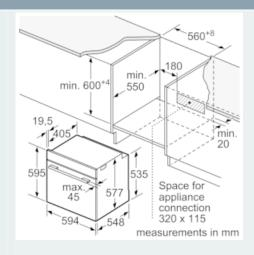
- 120 cm Cable length
- Nominal voltage: 220 240 V
- Appliance dimension (hxwxd): 595 mm x 594 mm x 548 mm
- Niche dimension (hxwxd): 585 mm 595 mm x 560 mm 568 mm
- Please refer to the dimensions provided in the installation manual

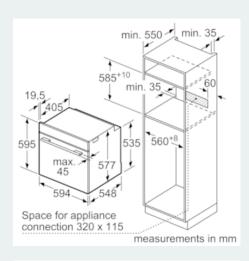


iQ700, Built-in oven with added steam function, 60 x 60 cm, Stainless steel HR676GBS6B

Dimensioned drawings







If the appliance will be installed underneath a hob, the following worktop thicknesses (including substructure if necessary) must be taken into account.

Hob type	min. worktop thickness	
	fitted	flush
Induction hob	37 mm	38 mm
Full surface Induction hob	47 mm	48 mm
Gas hob	30 mm	38 mm
Electric hob	27 mm	30 mm