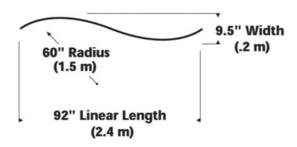
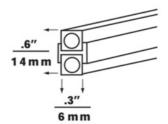
### **PRODUCT FEATURES**

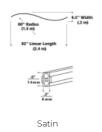


## LAMPING

Consult the drawing for approximate dimensions. For a factory bend not shown, please call for a custom quotation.



Satin



#### ORDERING INFORMATION

700MOBHSC60 SHAPE OR SIZE	LENGTH (A)	COLOR	FINISH
PRE-BENT S-CURVE	92"	BR BROWN	Z ANTIQUE BRONZE
		CLEAR	S SATIN NICKEL

700MOBHSC60	
JOB NAME	
NOTES	

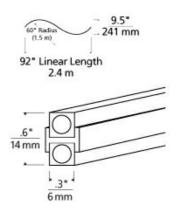


# PRE-BENT S CURVE MONORAIL

## TECH LIGHTING

### **SPECIFICATIONS**

HARDWARE MATERIAL		
SHADE MATERIAL		
NET WEIGHT	1.1 lbs	
HEIGHT	0.6in	
WIDTH	0.3in	
LENGTH	Oin	
WET LISTED		
DAMP LISTED		
DRY LISTED		
GENERAL LISTING	ETL Listed	
INCLUDES		



#### LAMPING SPECIFICATIONS

	LED LAMP	INTEGRATED LED	NON LED	NO LAMP
DELIVERED LUMENS				
WATTS				
MAX WATTAGE PER BULB				
INPUT VOLTAGE			OV	
DIMMING TYPE*				
ССТ				
CRI				
LED LIFETIME				
L70				
AVERAGE BULB HOURS				
FIELD SERVICEABLE LED				
LAMP BASE				
LAMP SHAPE				
LAMP INCLUDED?			Υ	
WARRANTY**			1 Year	

 $<sup>* \ \, \</sup>text{Dimming information available at} \, \underline{\text{www.techlighting.com/Downloads\#dimming}}$ 

# T20 / T24 INFORMATION

	Integrated LED	Replacement LED Lamp	No Lamp *
This product can be used to comply with California Building Energy Efficiency Standards 2016 Title 24 Part 6.			N/A
This product can be used to comply with California Appliance Efficiency Standards 2016 Title 20 and may be shipped to anc sold in California.	ı		N/A

 $<sup>^*</sup>$  If a light fixture or component does not include a lamp or light source, it is the responsibility of the customer to select a lamp that meets the T24 and T20 requirements.



<sup>\*</sup>Visit techlighting.com for specific warranty limitations and details.