1.0

700CNDR

Candora 19, 29, and 34 Chandelier

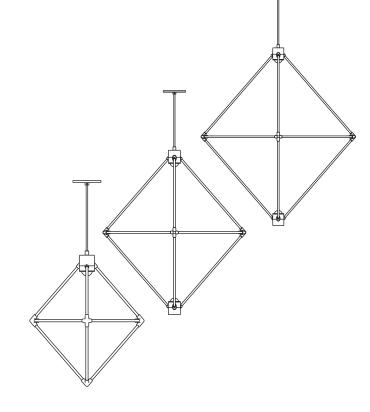
TECH LIGHTING

GENERAL PRODUCT INFORMATION:

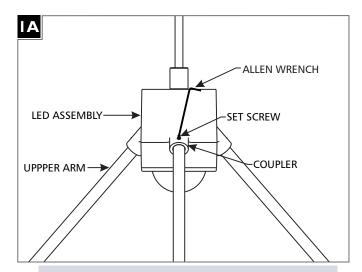
These fixtures are intended to be installed utilizing NEC compliant junction boxes.



This product is suitable for damp locations.



Assemble the Fixture

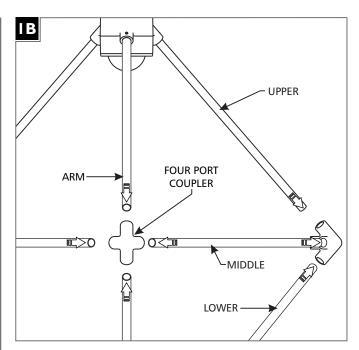


Note: Candora 29 and 34 fixtures have two preassembled arms with fixture wires running through

Note: Arms are separated into upper, middle and lower arms.

- Loosen (do not remove) the set screws on the LED assembly couplers using the provided Allen wrench.

 Note: Candora 29 and 34 have two LED assemblies.
- Insert the arms into the couplers and secure them by retightening the set screws using the provided Allen wrench.



Install the remaining arms by inserting them into the four port couplers. Make sure arms are fully inserted.

SAVE THESE INSTRUCTIONS!



7400 Linder Ave, Skokie, IL 60077 847.410.4400

www.techlighting.com

© 2019 Tech Lighting, L.L.C. All rights reserved. The "Tech Lighting" graphic is a registered trademark of Tech Lighting, L.L.C. Tech Lighting reserves the right to change specifications for product improvements without notification.

A Generation Brands Company