

Project:

Location:

Fixture Type:

Catalog Number:

AVAILABLE FINISHES:



Pi

FM-W44806

PRODUCT DESCRIPTION

This brand-new design in durable stainless steel handles the outdoor elements with ease, while the sleek polished hardware also gives interiors a welcome touch of industrialrefinement. A user-friendly twist lock mechanism makes installation a snap. As for illumination, the finely crafted diffuser enhances the brightness for a beautiful mix of task and ambient light.

FEATURES

- ACLED driverless technology
- Weather-resistant 316 stainless steel body
- · Lightweight injection-molded acrylic diffuser enhances brightness
- Easy twist-lock installation prevents slippage with no visible hardware
- 277V option available for 9", 12" and 15" only (special order), not available for 6"

SPECIFICATIONS

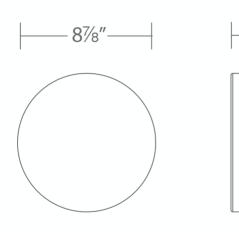
SIECHICAHONS	
Rated Life	54000 Hours
Standards	ETL, cETL,Wet Location Listed,IP65,Title 24 JA8: 2019
	Compliant,Energy Star 2.0
Input	120 VAC,50/60Hz
Dimming	ELV: 100-10%,TRIAC: 100-10%
Mounting	Can be mounted on ceiling or wall in all orientations
Color Temp	3500K,3000K
CRI	90
Construction	Weather-resistant 316 stainless steel body with acrylic shade

Model & Size	Color Temp	Finish	LED Watts	LED Lumens	Delivered Lumens
FM-W44806 6"	3000K	BK Black	10.6W	790	572
	3000K	SS Stainless Steel	10.6W	790	572
	3500K	BK Black	10.6W	800	600
	3500K	SS Stainless Steel	10.6W	800	600

2½″

Example: FM-W44806-35-SS





Project:

Location:

Fixture Type:

Catalog Number:

AVAILABLE FINISHES:



Pi

FM-W44809

PRODUCT DESCRIPTION

This brand-new design in durable stainless steel handles the outdoor elements with ease, while the sleek polished hardware also gives interiors a welcome touch of industrialrefinement. A user-friendly twist lock mechanism makes installation a snap. As for illumination, the finely crafted diffuser enhances the brightness for a beautiful mix of task and ambient light.

FEATURES

- ACLED driverless technology
- 277V option available for special order.
- Weather-resistant 316 stainless steel body
- · Lightweight injection-molded acrylic diffuser enhances brightness
- · Easy twist-lock installation prevents slippage with no visible hardware
- 277V option available for 9", 12" and 15" only (special order), not available for 6"

SPECIFICATIONS

Rated Life	54000 Hours
Standards	ETL, cETL,Wet Location Listed,IP65,Title 24 JA8: 2019
	Compliant,Energy Star 2.0
Input	120 VAC,50/60Hz
Dimming	ELV: 100-10%,TRIAC: 100-10%
Mounting	Can be mounted on ceiling or wall in all orientations
Color Temp	3500K,3000K
CRI	90
Construction	Weather-resistant 316 stainless steel body with acrylic shade

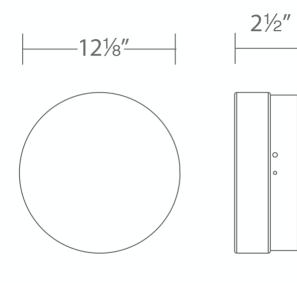
Model & Size	Color Temp	Finish	LED Watts	LED Lumens	Delivered Lumens
FM-W44809 9"	3000K 3000K 3500K 3500K	BK Black SS Stainless Steel BK Black SS Stainless Steel	17.1W 17.1W 17.1W 17.1W 17.1W	1400 1400 1542 1542	997 997 1082 1082

21⁄2″

Example: FM-W44809-35-SS

•For 277V special order, add an "F" before the finish: FM-W44809F-35-SS





Project:

Location:

Fixture Type:

Catalog Number:

AVAILABLE FINISHES:



Pi

FM-W44812

PRODUCT DESCRIPTION

This brand-new design in durable stainless steel handles the outdoor elements with ease, while the sleek polished hardware also gives interiors a welcome touch of industrialrefinement. A user-friendly twist lock mechanism makes installation a snap. As for illumination, the finely crafted diffuser enhances the brightness for a beautiful mix of task and ambient light.

FEATURES

- ACLED driverless technology
- 277V option available for special order.
- Weather-resistant 316 stainless steel body
- Lightweight injection-molded acrylic diffuser enhances brightness
- Easy twist-lock installation prevents slippage with no visible hardware
- 277V option available for 9", 12" and 15" only (special order), not available for 6"

SPECIFICATIONS

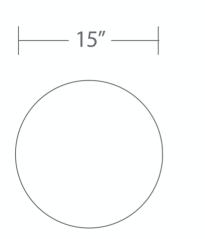
Rated Life	54000 Hours
Standards	ETL, cETL,Wet Location Listed,IP65,Title 24 JA8: 2019
	Compliant,Energy Star 2.0
Input	120 VAC,50/60Hz
Dimming	ELV: 100-10%,TRIAC: 100-10%
Mounting	Can be mounted on ceiling or wall in all orientations
Color Temp	3500K,3000K
CRI	90
Construction	Weather-resistant 316 stainless steel body with acrylic shade

Model & Size	Color Temp	Finish	LED Watts	LED Lumens	Delivered Lumens
FM-W44812 12"	3000K 3000K 3500K 3500K	BKBlackSSStainless SteelBKBlackSSStainless Steel	26.6W 26.6W 26.6W 26.6W	2315 2315 2400 2400	1495 1495 1550 1550

Example: FM-W44812-35-SS

•For 277V special order, add an "F" before the finish: FM-W44812F-30-BK





Project:

Location:

Fixture Type:

Catalog Number:

AVAILABLE FINISHES:



Pi

FM-W44815

PRODUCT DESCRIPTION

This brand-new design in durable stainless steel handles the outdoor elements with ease, while the sleek polished hardware also gives interiors a welcome touch of industrialrefinement. A user-friendly twist lock mechanism makes installation a snap. As for illumination, the finely crafted diffuser enhances the brightness for a beautiful mix of task and ambient light.

FEATURES

- ACLED driverless technology
- Weather-resistant 316 stainless steel body
- · Lightweight injection-molded acrylic diffuser enhances brightness
- · Easy twist-lock installation prevents slippage with no visible hardware
- 277V option available for 9", 12" and 15" only (special order), not available for 6"
- 277V option available for special order.

SPECIFICATIONS

Rated Life	54000 Hours
Standards	ETL, cETL,Wet Location Listed,IP65,Title 24 JA8: 2019
	Compliant,Energy Star 2.0
Input	120 VAC,50/60Hz
Dimming	ELV: 100-10%,TRIAC: 100-10%
Mounting	Can be mounted on ceiling or wall in all orientations
Color Temp	3000K,3500K
CRI	90
Construction	Weather-resistant 316 stainless steel body with acrylic shade

Model & Size	Color Temp	Finish	LED Watts	LED Lumens	Delivered Lumens
FM-W44815 15"	3000K	BK Black	31.3W	2400	1773
	3000K	SS Stainless Steel	31.3W	2400	1773
	3500K	BK Black	31.3W	2934	1838
	3500K	SS Stainless Steel	31.3W	2934	1838

21⁄2″

Example: FM-W44815-35-SS

•For 277V special order, add an "F" before the finish: FM-W44815F-30-BK