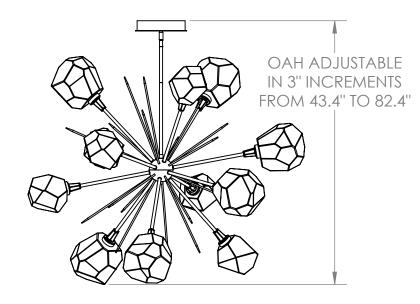
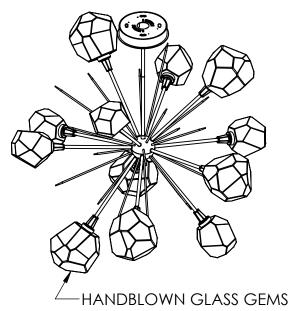
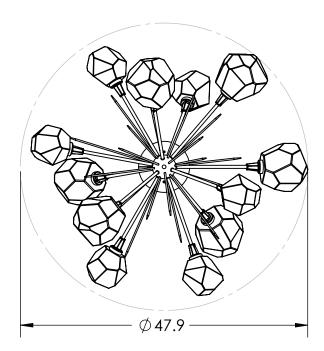
## **HAMMERTON**STUDIO<sup>®</sup>

SPECIFICATION DRAWING

Collection: GEM Product #: CHB0039-0H







All dimensions are shown in inches unless otherwise stated. Visit <u>hammertonstudio.com</u> for product options.

QTY: 6 MEDIUM GEM	6.2
QTY: 6 LARGE GEM	7.6

8/13/2019 (A)

Mounting Packet: Z	Electrical Type: LED			CCT: 2700 K		
UL Location: DRY	Elec. Qty	: 12	Wattage: 21 Voltage: 12			
Finish: SEE WEB SITE FO	Source Lumens: A		: Ambie	Ambient: 1565		
Top Diffuser: CLOSED	Dimmable: Forward/Reverse Phase To 1%					
Bottom Diffuser: CLOS	CRI: 93	3+	Power Factor: >0.9			

All fixtures created by Hammerton are handcrafted by artisans. Dimensions may vary up to 7/8".

© Copyright 2019. All rights in design, detail or invention of this drawing are reserved as the property of Hammerton. Any imitation or adaptation without written consent is strictly prohibited.

Hammerton Inc. 217 Wright Brothers Dr. Salt Lake City, UT 84116 (801)973-8095

Canopy Mounting Detail



MOUNTS TO BUILDING STRUCTURE