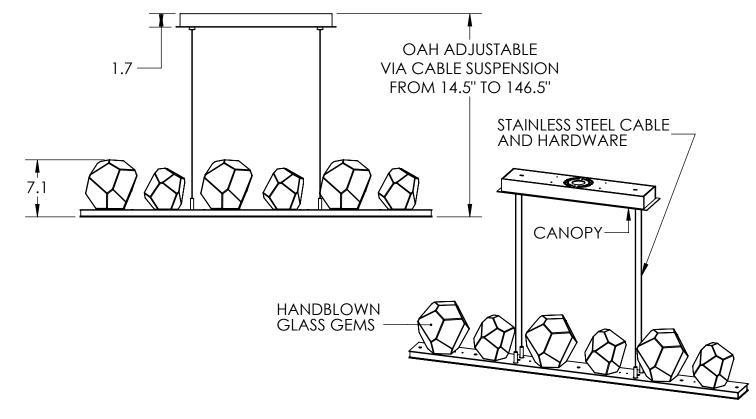
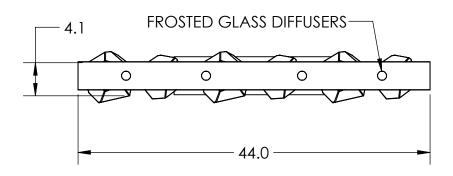
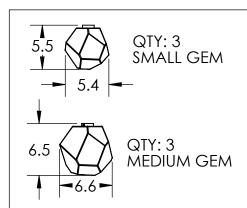
## **HAMMERTON**STUDIO\*\*

## SPECIFICATION DRAWING

Collection: GEM Product #: PLB0039-0B







All dimensions are shown in inches unless otherwise stated.

Visit <u>hammertonstudio.com</u> for product options and specifications.

1/29/2020 (C)

Mounting Packet: X Weight(lbs.): 35	Electrical Type: LED	CCT: 2700 K	
UL Location: DRY	Elec. Qty: 10 Wattage	: 36 Voltage: 120	
Finish: SEE WEB SITE FOR OPTIONS	Source Lumens: Up: 10	75 Down: 1370	
Top Diffuser: CLOSED GLASS	Forward/Reverse Phase Dimmable To 1%		
Bottom Diffuser: FROSTED GLASS	CRI: 93+ Power	3+ Power Factor: >0.9	

All fixtures created by Hammerton are handcrafted by artisans. Dimensions may vary up to 7/8".

© Copyright 2020. All rights in design, detail or invention of this drawing are reserved as the property of Hammerton. Any imitation or adaptation without written consent is strictly prohibited.

Hammerton Inc. 217 Wright Brothers Dr. Salt Lake City, UT 84116 (801)973-8095

