CTOLIGHTING

NIMBUS WALL

A showstopper which has the same 'quiet luxury' characterised by CTO designs. Developed exclusively by our artisans where crystal like crushed glass is combined with refined metalwork.

FINISH

bronze CTO-07-080-0001

satin brass CTO-07-080-0002

BULBS

240v - 1 x G9, 2.3w 2700k - LED ONLY 120v - 1 x G9, 2.3w 2700k - LED ONLY (no bulbs supplied)

WEIGHT

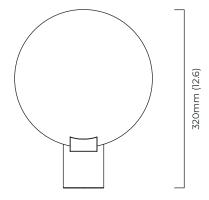
3kg (6.6lbs)

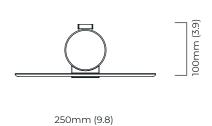
CERTIFICATION



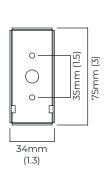








mounting plate dimensions



North America junction box cover

