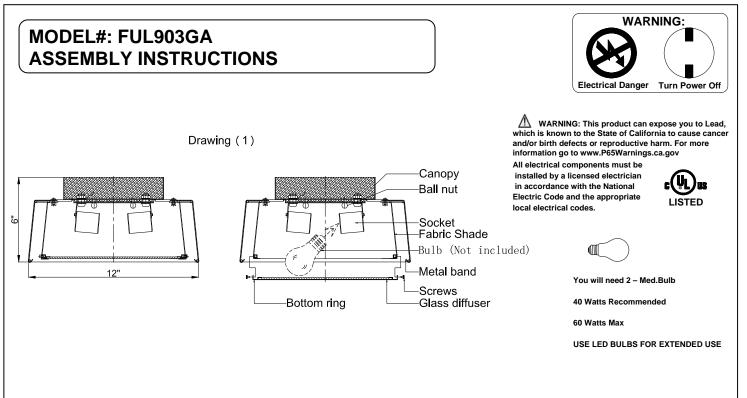
CRYST RAMA

95 Cantiague Rock Road , Westbury, NY 11590 • toll free: 1.800.888.4470 fax: 516.931 .1254 • info@crystorama.com • www.crystorama.com

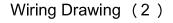


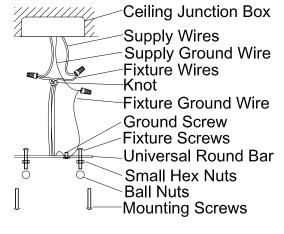
Assembly:

- 1. Attach the canopy onto ceiling junction box and secure it with ball nut.
- 2. Install the bulb onto the socket.
- 3. Put the bottom ring over the fabric shade and secure it with screws.

Bulb replacement:

1. Take the bottom ring off by removing screws.





2018-12-03