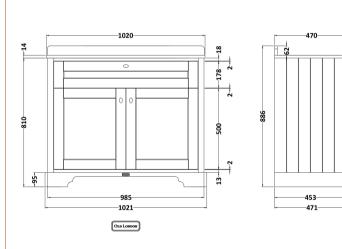
TECHNICAL DATA SHEET

ROXOR

Sales Code: LOF480 Description: 1000 4-Door Unit & Marble Top 3Th



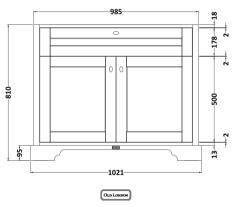


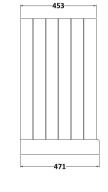
Packaging Details

Barcode: 5056211847755

Sales Code: LON407 Description: 1000 2-Door Basin Unit







Handle Included:

Handle Type:

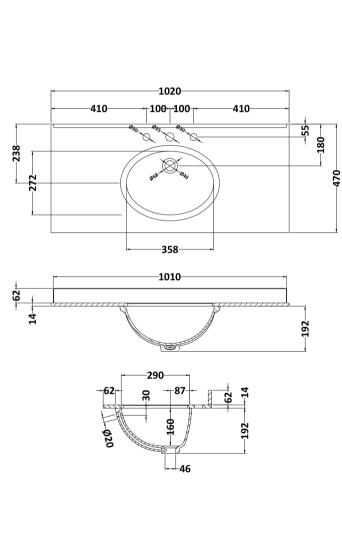
Product Dimensions Height (mm):	810
Width (mm):	1021
Depth (mm):	471
Nett Weight (kg):	43.5
	43.3
Packaging Dimensions	
Height (mm):	850
Width (mm):	1055
Depth (mm):	510
Gross Weight (kg):	43.5
Packaging Data	
Box Colour:	Brown Cardboard Box
Box Qty:	1
Label Size:	150 x 100
Label Colour:	White Label
abel Qty:	2
Outer Box Dimensions (If	Applicable)
Height (mm):	
Width (mm):	
Depth (mm):	
Gross Weight (kg):	
Barcode:	5056211844600
Product Details	
Country of Origin:	Ireland
Fitting Instruction:	No
CE Certification:	
FSC Certified Materials:	Yes
Colour:	Timeless Sand
Construction Method:	Cam & Wood Dowel
Construction Type:	Rigid
Cabinet Finish:	Mdf Vinyl Textured Woodgrain
Fascia Finish:	Mdf Vinyl Textured Woodgrain
Cabinet Thickness (mm):	18
Fascia Thickness (mm):	18
Drawer Included:	No
Drawer Type:	Not Applicable
No of Shelves:	1
Hinge Type:	95 Degree Inset Clip-On S/C
Hinge Included:	Yes
Adjustable Legs:	Not Applicable
Fixings Included:	Not Required
Handle Style:	Traditional
Waste Shroud:	No
Tandla Included	V

Yes

Knob

Sales Code: LOM249 Description: 1000 Rectangle Marble Top/Basin 3Th





Product Dime	nsions	
Height (mm):	268	
Width (mm):	1020	
Depth (mm):	470	
Nett Weight (kg)	: 18	
Packaging Dir	nensions	
Height (mm):	250	
Width (mm):	1100	
Depth (mm):	580	
Gross Weight (kg	3): 18.5	
Packaging Dat	ta	
Box Colour:	White Cardboard Box	
Box Qty:	1	
Label Size:	100 x 50	
Label Colour:	White Label	
Label Qty:	ty: 2	
Outer Box Dir	nensions (If Applicable)	
Height (mm):		
Width (mm):		
Depth (mm):		
Gross Weight (kg	x):	
Barcode: 5056211825777		
Product Detai	ls	
Country of Origin	n: China	
Fitting Instruction		
Certification:	CE: N/A WRAS: N/A WRAS No: N/A	
Product Material:		
Fixing Supplied:	No	
I ming puppineu.		
D/D: J-4	Trans Challes Mark Applicables I I I C (Mark Applicable	
Pans/Bidets:	Trap Style: Not Applicable Includes Seat: Not Applicable	
- C .		
Seats:	Seat Type: Not Applicable Material: Not Applicable	
	Function: Not Applicable Hinge Type: Not Applicable	
	Hinge Material: Not Applicable	
Cisterns:	Operating Type: Not Applicable Fittings: Not Applicable	
	Lever Type: Not Applicable	
Basins:	Tap Hole: Three Tapholes Chain Stay Hole: No	
	Template: Not Applicable Waste Type Req: Slotted	
	Overflow Inc: Yes Overflow Cover: Yes	
	Inner Bowl Depth (mm): 160mm	
	milet bowt beptil (min). 160/min	