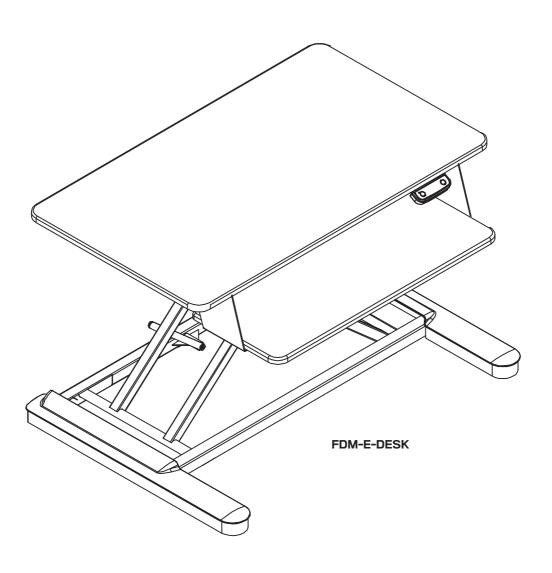
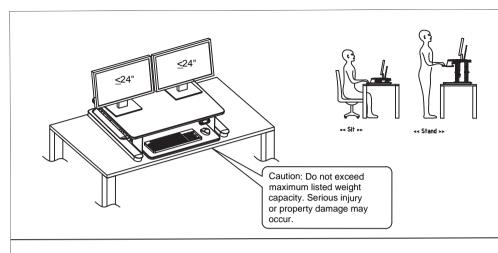


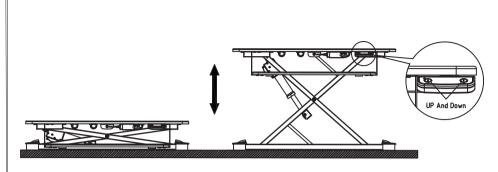
## FREEDOM E-DESK

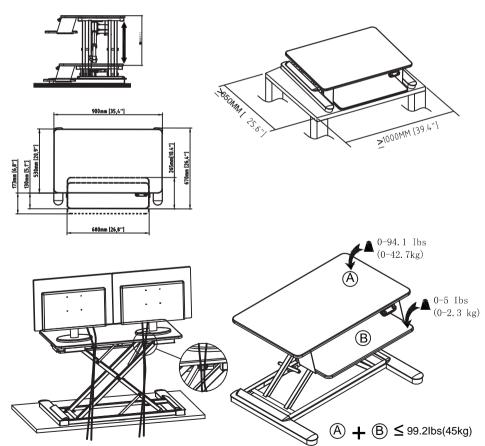
Installatio n Instructions

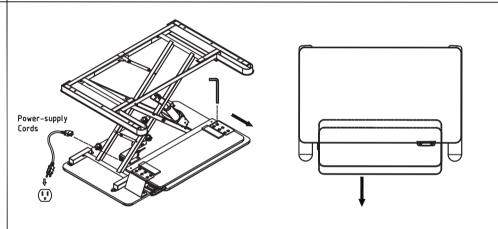


StandDesk 800 524 2744 hi@standdesk.co standdesk.com









## Important Information:

- 1. Heavy product, after opening the box, lift the product from the box with an additional person is recommended.
- 2. After plugging in the power, the power indicator lights up. Press "up button", the worktop raises; press "down button", the worktop goes down.
- 3. Make sure all cord lengths are su cient to use with this product.