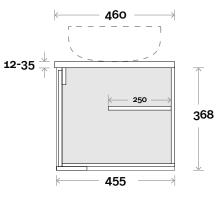


Peak 1 600mm centre basin

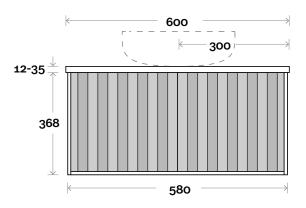
Profile

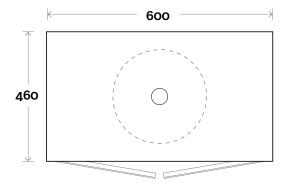
Top Thickness Caesarstone: 20mm Dekton: 12mm Symphony: 20mm Timber: 30-35mm (Above counter only) Note: • Waste centre: 300mm std

Plumbing allowance



Configuration







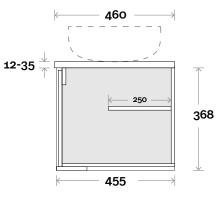
Peak 2 750mm centre basin

Profile

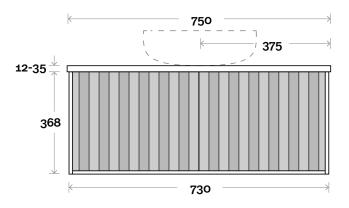
Top Thickness Caesarstone: 20mm Dekton: 12mm Symphony: 20mm Timber: 30-35mm (Above counter only)

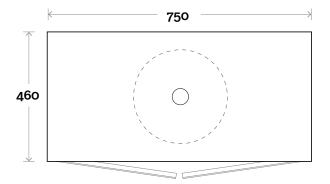
Note: • Waste centre: 375mm std

Plumbing allowance



Configuration





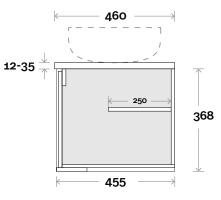


Peak 3 900mm centre basin

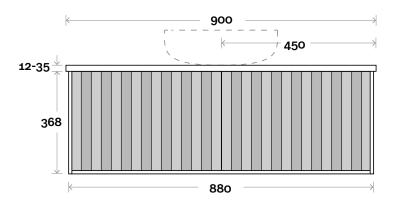
Profile

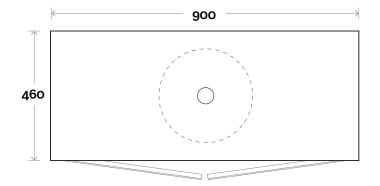
Top Thickness Caesarstone: 20mm Dekton: 12mm Symphony: 20mm Timber: 30-35mm (Above counter only) Note: • Waste centre: 450mm std

Plumbing allowance



Configuration







Peak 4 900mm off centre basin

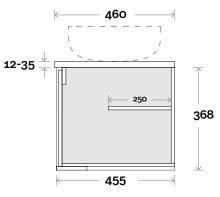
Profile

Top Thickness Caesarstone: 20mm Dekton: 12mm Symphony: 20mm Timber: 30-35mm (Above counter only)

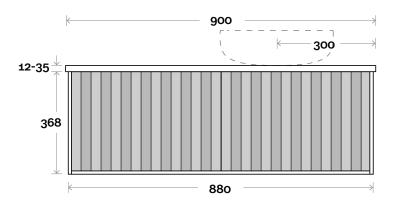
Note:

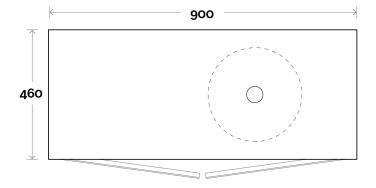
Waste centre: 300mm std
Left or Right hand Basin

Plumbing allowance



Configuration





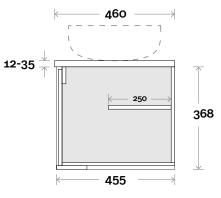


Peak 5 1200mm centre basin

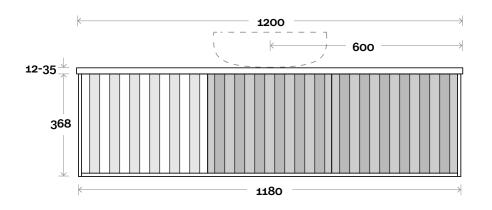
Profile

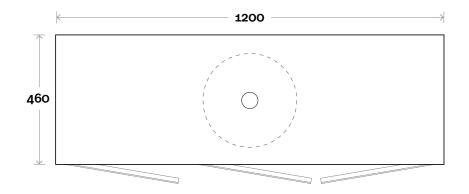
Top Thickness Caesarstone: 20mm Dekton: 12mm Symphony: 20mm Timber: 30-35mm (Above counter only) Note: • Waste centre: 600mm std

Plumbing allowance



Configuration





MARQUIS Peak

Peak 6 1200mm off centre basin

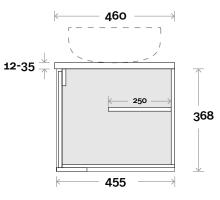
Profile

Top Thickness Caesarstone: 20mm Dekton: 12mm Symphony: 20mm Timber: 30-35mm (Above counter only)

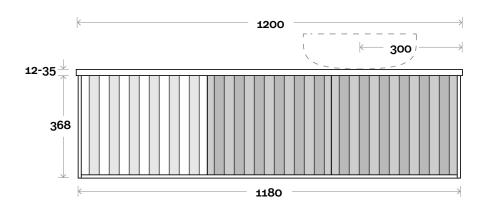
Note:

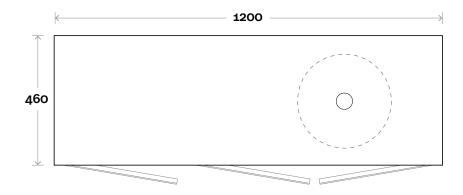
Waste centre: 300mm std
Left or Right hand Basin

Plumbing allowance



Configuration





marquis Peak

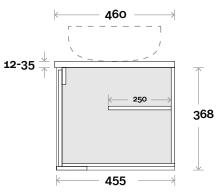
Peak 7 1500mm off centre basin

Profile

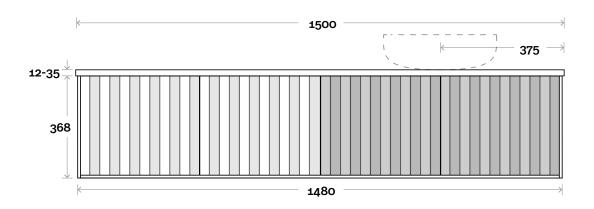
Top Thickness Caesarstone: 20mm Dekton: 12mm Symphony: 20mm Timber: 30-35mm (Above counter only)

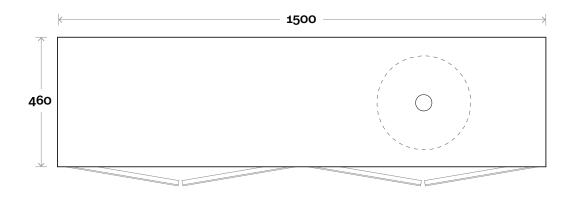
Note: • Waste centre: 375mm std • Left or Right hand Basin

Plumbing allowance



Configuration





MARQUIS Peak


Peak 8 1500mm double basin

Profile

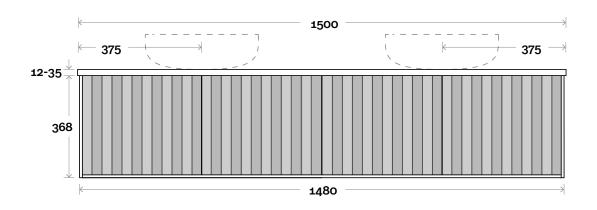
Top Thickness Caesarstone: 20mm Dekton: 12mm Symphony: 20mm Timber: 30-35mm (Above counter only)

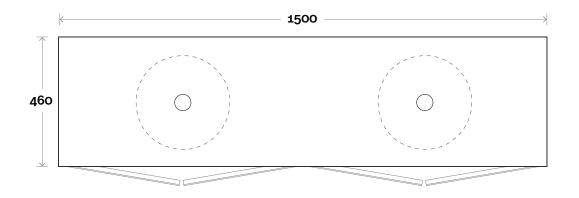
Note: • Waste centre: 375mm std

Plumbing allowance



Configuration





marquis Peak

Peak 9 1800mm off centre basin


Profile

Top Thickness Caesarstone: 20mm Dekton: 12mm Symphony: 20mm Timber: 30-35mm (Above counter only)

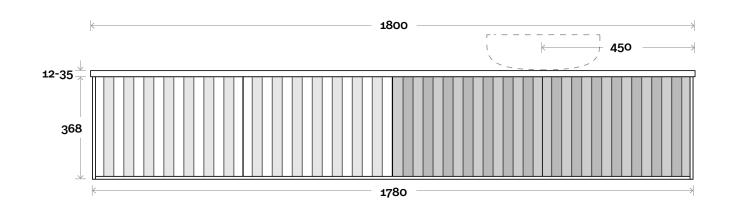
Note:

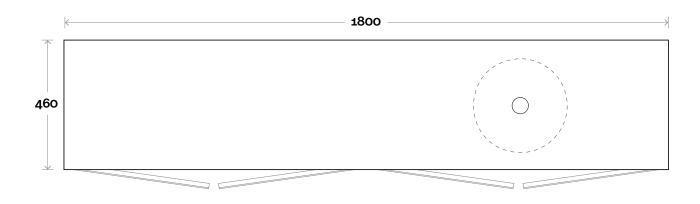
• Waste centre: 450mm std • Left or Right hand Basin

Plumbing allowance



Configuration





MARQUIS Peak

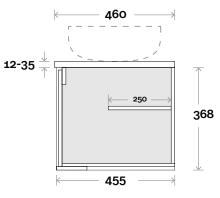
Peak 10 1800mm double basin

Profile

Top Thickness Caesarstone: 20mm Dekton: 12mm Symphony: 20mm Timber: 30-35mm (Above counter only)

Note: • Waste centre: 450mm std

Plumbing allowance



Configuration

