

CELIA SHOWER MIXER WITH DIVERTER



SPECIFICATION

PRODUCT CODE YSW3015-09A

WELS RATING N/A

WATERMARK LICENSE WM-060073

TEMPERATURE RATING MIN 1°C-MAX 75°C

PRESSURE RATING MIN 150KPa-MAX 500KPa

FINISH



CHROME

PaCH

MATTE BLACK

NR301509aMB

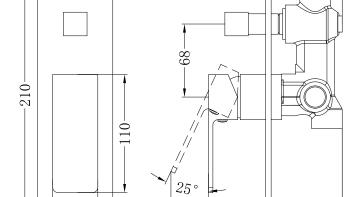
NR301509aCH



66.25-

BRUSHED NICKEL

NR301509aBN



MAINTENANCE AND CARE

All surfaces should be cleaned with mild liquid detergent or soap and water.

Do not use cream cleaners or citrus based cleaning products, as they are abrasive.

Use of unsuitable cleaning agents may damage the surface. Any damage caused in this way will not be covered by warranty

PACKING INCLUDES

- 1x mixer body
- 1x handle
- 1x plate
- 1x diverter

- 1x installation kit

Dimensions are nominal measurements only.



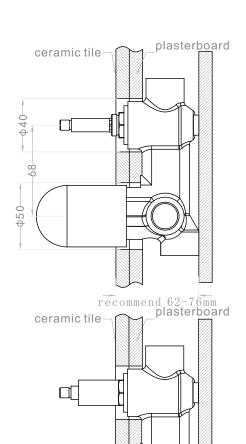
-42**-**

 $1\bar{2}4.5$

159.58

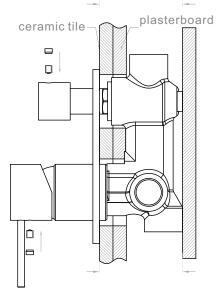


Installation Instruction



- 1. Fix body on noggin and ensure installation depth is 62-76mm from noggin to ceramic tile.
- 2. Connect cold water hose and hot water hose and test for leakage.
- 3.Install plasterboard and ceramic tile after drilling a ϕ 50 and a ϕ 40 hole according to the right drawing.

4. Remove the plastic sleeve and install sleeve of divertor.



5. Install plate, handle and knob.