

# **S14 Drag Wing Install**

#### What's in the box:

wnat's II	n tne box:		
	Hardware	Parts	
	x15 M5x16mm Bolts (Spill Plate) (Wicker Bill)	x1 Main Deck	
	x24 M5x12mm Bolts x24 M5 Nuts (Main Deck to Supports)	x2 Spill Plates	
	x16 3/16" Rivets (Mounts to Car Body)		
	x10 M6x14mm Bolts x10 M6 Nuts	x2 Inner Wing Brackets	
	(Mount Pivots)	x2 Outer Wing Brackets	
	x4 3D Printed Mount Spacer		
3	x2 Splitter Rods	x2 Outer Wing Bracket Mounts	
	x4 1/4-20x1/2 Bolts	x2 Inner Wing	
	Single Sided Edge Protectant Tape	Bracket Mounts	
		x2 Corner Brackets	77

x1 Wicker Bill



### **Tools Required**

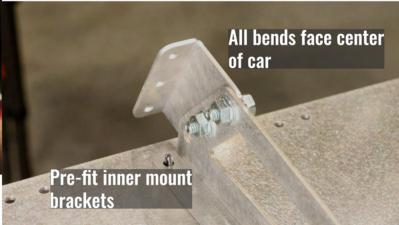
Drill w/ pilot bit, 7/32", 3/16" bit Masking tape Sharpie 3mm Hex Drive 10mm Wrench Tape Measure Rivet Tool




















## TFF



























## TFF







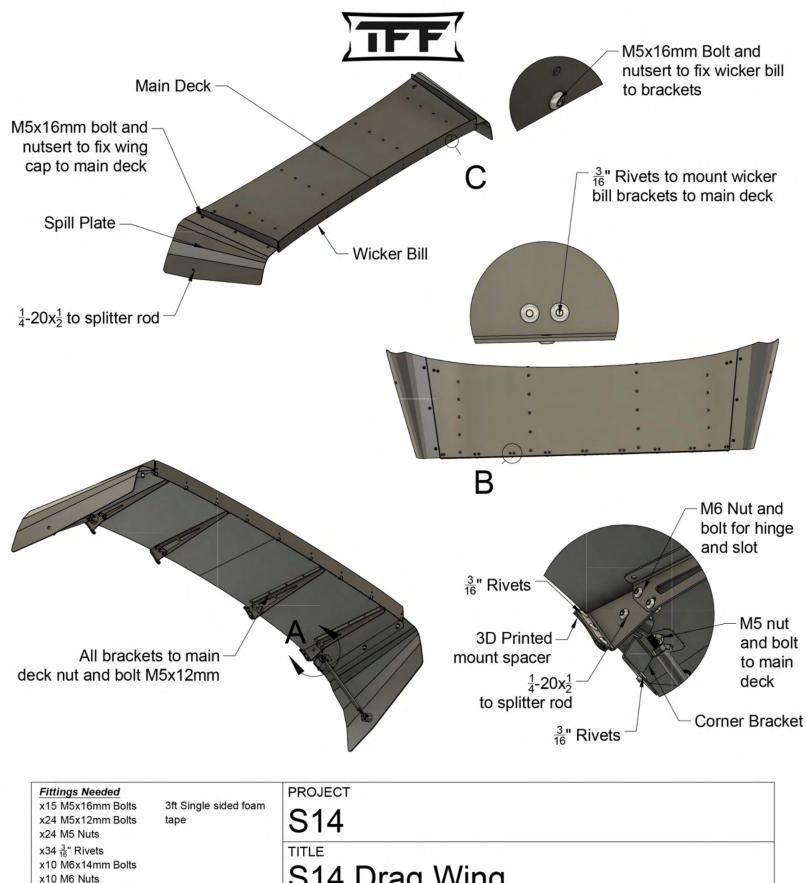












x15 M5x16mm Bolts 3ft S x24 M5x12mm Bolts tape x24 M5 Nuts	ingle sided foam	S14				
x34 $\frac{3}{16}$ " Rivets x10 M6x14mm Bolts x10 M6 Nuts x4 3D Printed Mount Spacer x2 Splitter Rods x4 $\frac{1}{4}$ -20x $\frac{1}{2}$ Bolts	S	์ 14 Drag	y Wing			
APPROVED	SIZE	CODE	DWG NO		REV	
CHECKED	Α					
DRAWN		ALE 1:10	WEIGHT	SHEET 1/1		