

User Manual

LED GROW LIGHT BBT-CS400



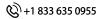


Please scan the QR CODE for more services.

Any question? Please contact us at support@snapfreshtools.com

A Read all safety rules and instructions carefully before operating this tool.





IMPORTANT SAFETY INSTRUCTIONS:



WATCH OUT THE WATER AND FIRE

-Keep the device away from fire, water and avert the product immersed in water in order to avoid explosion, leakage.

\Lambda do not disassemble the light

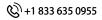
-No one except professional technicians should attempt to disassemble the device in order to avoid damaging the product.

NEVER LOOK STRAIGHT THE LIGHT

-Do not stare directly at the light beam. ensure that it is not directed towards the eye of a person for longer than 2 seconds.

TEAR OFF THE PROTECTIVE FILM

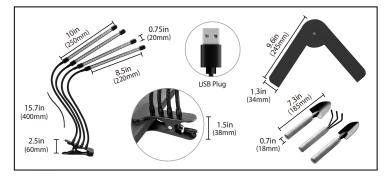
-In order to prevent damage during transportation, we have put a transparent protective film on the light bar, please tear it off before use.



PACKING LIST:

1 x 4-Head LED Grow Light 1 x Bracket

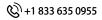
3 x Garden Tools 1 x User Manual



SPECIFICATION:

Package Size: 13.8 * 5.5 * 3.1 inches	Input voltage: 5V
Product Weight: 1.8 lbs	Input Current: 3A
Wavelength: (Red:622nm/Blue:460nm)	Life time: 50000 hours
Material: PVC/Metal	Working Temperature: -20 ℃~40 ℃
Power: Max 80W	Certification: CE FCC





PRODUCT OVERVIEW:



GETTING STARTED:

UNPACK: In order to prevent damage during transportation, we have put a transparent protective film on the light bar, please tear it off before use.

POWER ON: Plug the USB cable into an adapter.

BRIGHT YOUR LIGHT: Press () turn on your light, press again to turn off the light.

support@snapfreshtools.com

ADJUST THE LIGHT MODE: Press light/ Blue+Red light.

Mange the lighting mode: Blue light/ Red

ADJUST THE BRIGHTNESS: Press (total 9 levels).

total just the brightness of the light

SETTING THE TIME: Press

etting the timer for 3h/9h/12h.

360-DEGREE ROTATABLE GOOSENECK: The gooseneck can be rotated 360 degrees. You can rotate the angle of the gooseneck at will to ensure that plants in different positions can get enough light.

STRONG CLIP: The planting light clip can be fixed at most 1.5 inches on any surface.

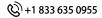
USED FOR DIFFERENT PLANTS:

The Blue spectrum promotes plant germination.

The Red spectrum promotes plant flowering and fruit.


The Red and blue spectrum ensure the healthy and prosperous growth of plants.

Set different brightness levels and spectrum modes according to the stage of your plant growth.

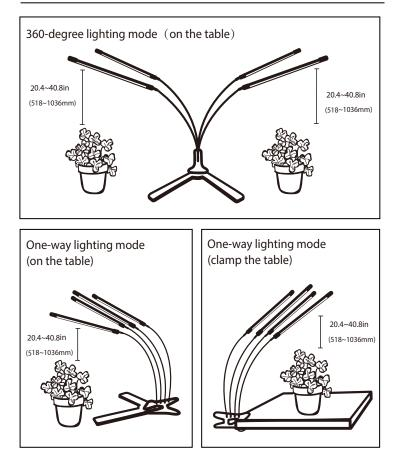


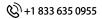
USAGE SCENARIOS:

Clips should be clamped on both sides of the stabilizer



Note: If the stabilizer becomes loose, please tighten the screw on it again. Feel free to contact us if there is any problem.





ENVIRONMENT:

Faulty and/or discarded electrical or electronic apparatus have to be
collected at the appropriate recycling locations.

WARRANTY:

Ningbo Babytec Technology Co., Ltd (Hereinafter referred to as Babytec) promises the product you receive against any defects. And we provide a oneyear warranty for every customer.

🗘 Warranty

If there is a defect arises during one year, please feel free to contact us to get your valid claim. To obtain warranty service, please your model and order of the product via:



support@snapfreshtools.com

(Monday - Friday 9 a.m. - 5 p.m. EST 6 a.m. - 2 p.m. PST)

We will provide the most satisfactory after-sales service to you.

Any question? Please contact us at support@snapfreshtools.com

All rights reserved by Ningbo Babytec Technology Co.,Ltd