



Free flow nose to side check valve

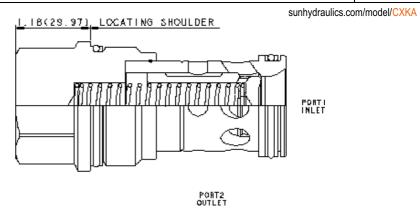
SERIES 4 / CAPACITY: 900 L/min. / CAVITY: T-18AU



2 1

CONFIGURATION

X	Control	Not Adjustable	
Α	Cracking Pressure	4 psi (0,3 bar)	
N	Seal Material	Buna-N	
(none) Material/Coating		Standard Material/Coating	



Free-flow, nose-to-side check valves are on/off circuit components that allow free flow from the inlet (port 1) to the outlet (port 2) and block flow in the opposite direction.

TECHNICAL DATA

NOTE: DATA MAY VARY BY CONFIGURATION. SEE CONFIGURATION SECTION.

(NI) MATERIAL (COATING

Cavity	T-18AU
Series	4
Capacity	900 L/min.
Maximum Operating Pressure	350 bar
Maximum Valve Leakage at 110 SUS (24 cSt)	0,07 cc/min.
Valve Hex Size	41,3 mm
Valve Installation Torque	474 - 508 Nm
Seal kit - Cartridge	Buna: 990018007
Seal kit - Cartridge	EPDM: 990018014
Seal kit - Cartridge	Viton: 990018006
Model Weight	0.90 kg.

CONFIGURATION OPTIONS

CONTROL

Model Code Example: CXKAXAN

/A\ A=A. AAA===

CONTROL	(X) CRACKING PRESSURI	E (A) SEAL MATERIAL	(N) MATERIAL/COATING
X Not Adjustable	A 4 psi (0,3 bar)	N Buna-N	Standard Material/Coating
	B 15 psi (1 bar)	E EPDM	/AP Stainless Steel, Passivated
	C 30 psi (2 bar)	V Viton	/LH Mild Steel, Zinc-Nickel
	D 50 psi (3,5 bar)		
	E 75 psi (5 bar)		

TECHNICAL FEATURES

- These valves will work in Sun's standard T-18A cavity at lower capacity. To realize the full stated capacity, the T-18AU cavity should be used.
- Cartridges configured with EPDM seals are for use in systems with phosphate ester fluids. Exposure to petroleum based fluids, greases and lubricants will damage the seals.
- Check valves offer extremely low leakage rates with a maximum leakage of less than 1 drop per minute (0,07 cc/min).

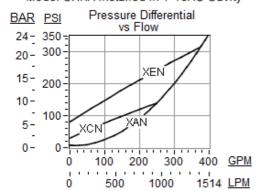
F 100 psi (7 bar) **G** 150 psi (10,5 bar)

- Will accept 5000 psi (350 bar) at ports 1 and 2.
- Corrosion resistant cartridge valves are intended for use in corrosive environments and are identified by the model code suffix /AP or /LH (see CONFIGURATION section). For further details, please see the Materials of Construction page.
- Incorporates the Sun floating style construction to minimize the possibility of internal parts binding due to excessive installation torque and/or cavity/cartridge
 machining variations.

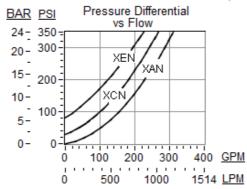
PERFORMANCE CURVES

© 2019 Sun Hydraulics 1 of 2

Model CXKA installed in T-18AU Cavity



Model CXKA installed in T-18A Cavity



© 2019 Sun Hydraulics 2 of 2