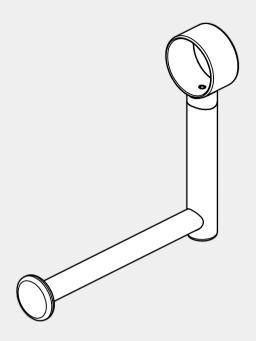
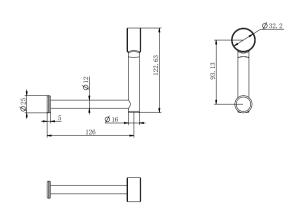
Mecca Care Add On Toilet Roll Holder





Drawing



Specifications

SKU

NRCR3286t

Warning:

Finish

These rails are designed to be mounted onto wall studs or masonry walls. Installation is recommended to be completed by qualified trades person who complies with the AS 1428.1-2009 design for access and mobility standard. It is recommended rail location is determined by a qualified occupational therapist or trained professional to the AS 1428.1-2009 standard. Correct installation is required to ensure safe, long term operation. Incorrect mounting can result in reduced capacity of the rail which can result in injury to user and damage to the wall.

Chrome NRCR3286tCH

Matte Black NRCR3286tMB





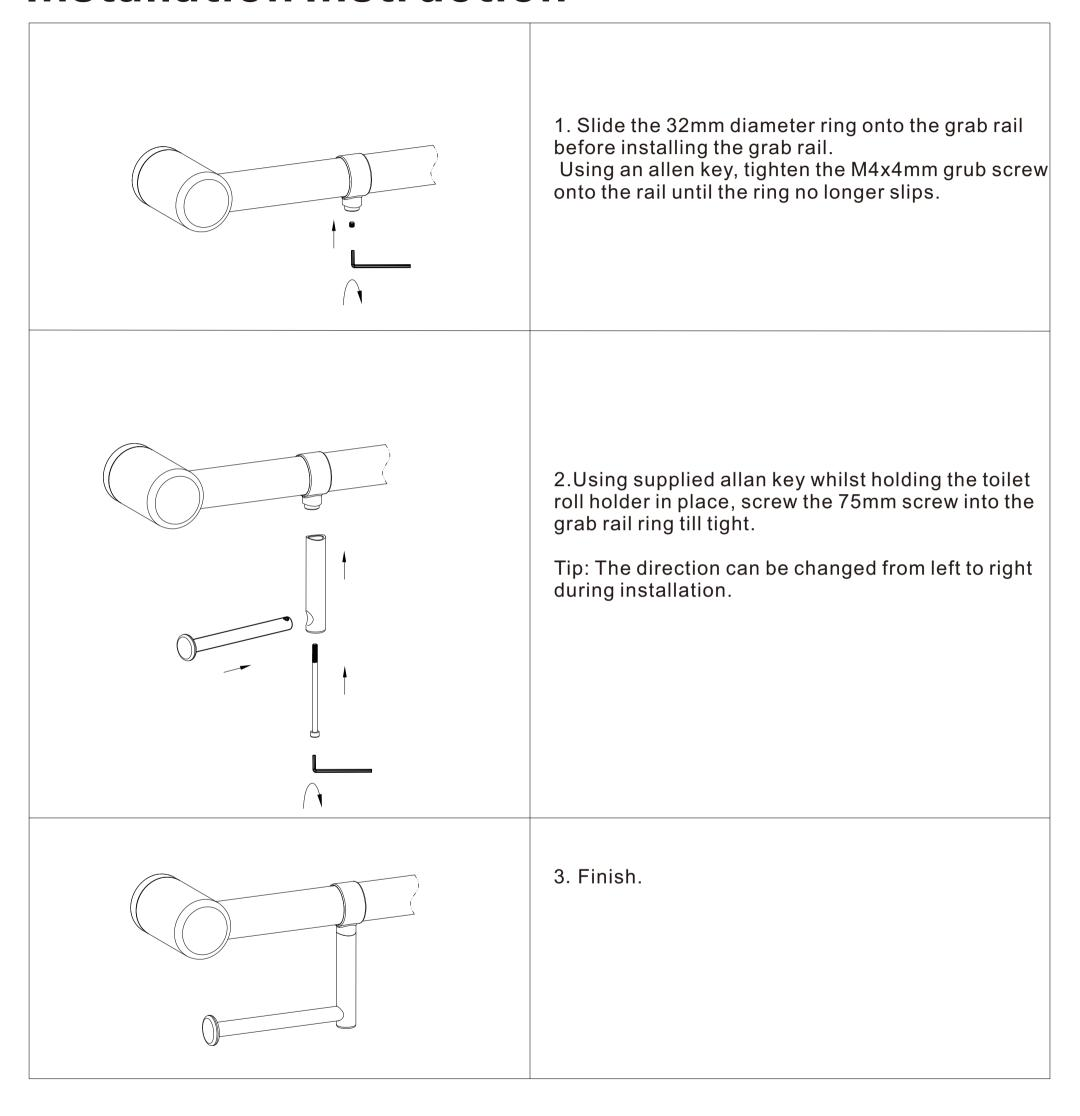
Features

- Australian owned and designed.
- $2. \, This \, adjustable \, to illet \, roll \, holder \, can \, be \, added \, onto \, any \, modular \, 32mm \, grab \, rail.$
- 3. The direction can be changed from left to right during
- Grub screw secures holder onto the rail.
- $5.\,Gun\,metal, brushed\,gold\,and\,brushed\,bronze\,colours\,are\,\\ PVD\,coated\,for\,long\,term\,durability.$





Installation Instruction



Nero

