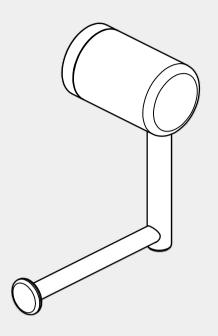
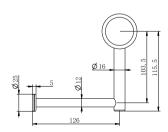
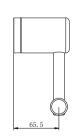
Mecca Care Heavy Duty Toilet Roll Holder

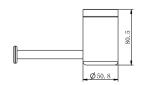




Drawing







Specifications

NRCR3286

Warning:

These rails are designed to be mounted onto wall studs or masonry walls These rails are designed to be mounted onto wall studs or masonry walls. Installation is recommended to be completed by qualified trades person who complies with the A5 1428.1-2009 design for access and mobility standard. It is recommended rail location is determined by a qualified occupational therapist or trained professional to the A5 1428.1-2009 standard. Correct installation is required to ensure safe, long term operation. Incorrect mounting can result in reduced capacity of the rail which can result in injury to user and damage to the wall.

Features

- 1. Australian owned and designed.
- 2. Provides a helping hand and a handy toilet roll holder. 3. The direction can be changed from left to right during
- installation.
- 5. Gun metal, brushed gold and brushed bronze colours are PVD coated for long term durability.

Finish







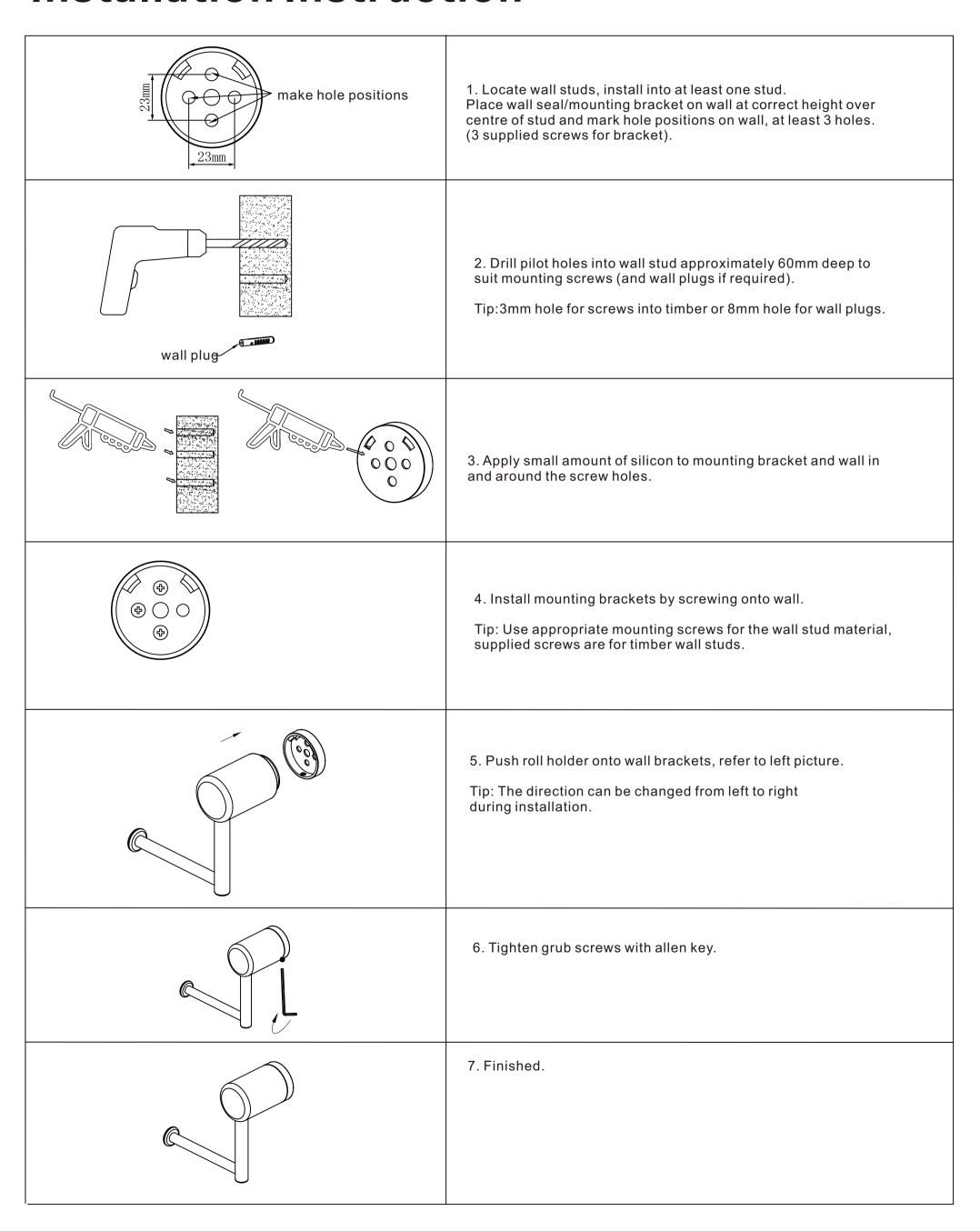






^{*}Dimensions are nominal measurements only.

Installation Instruction



Nero

