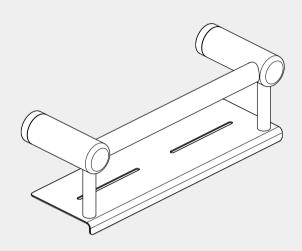
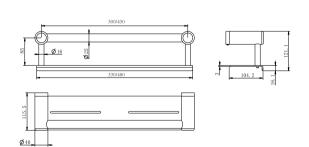
Mecca Care 25mm Grab Rail With Shelf 300/450mm





Versions:202311

Drawing



Specifications

300mm Length:NRCR2512c 450mm Length:NRCR2518c

Warning:

These rails are designed to be mounted onto wall studs or masonry walls These rails are designed to be mounted onto wall studs or masonry walls. Installation is recommended to be completed by qualified trades person who complies with the A5 1428.1-2009 design for access and mobility standard. It is recommended rail location is determined by a qualified occupational therapist or trained professional to the AS 1428.1-2009 standard. Correct installation is required to ensure safe, long term operation. Incorrect mounting can result in reduced capacity of the rail which can result in injury to user and damage to the wall.

Features

- 1. Australian owned and designed.
- 2. Handy 300mm Rail with a shelf suitable for shampoo bottles and soap.
- 3. Comfortable 25mm diameter rail.
- 4. 25mm diameter rails are suitable for support rails and smaller hands in private and non-DDA bathrooms.
- 5. Gun metal, brushed gold and brushed bronze colours are PVD coated for long term durability

Finish

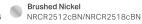




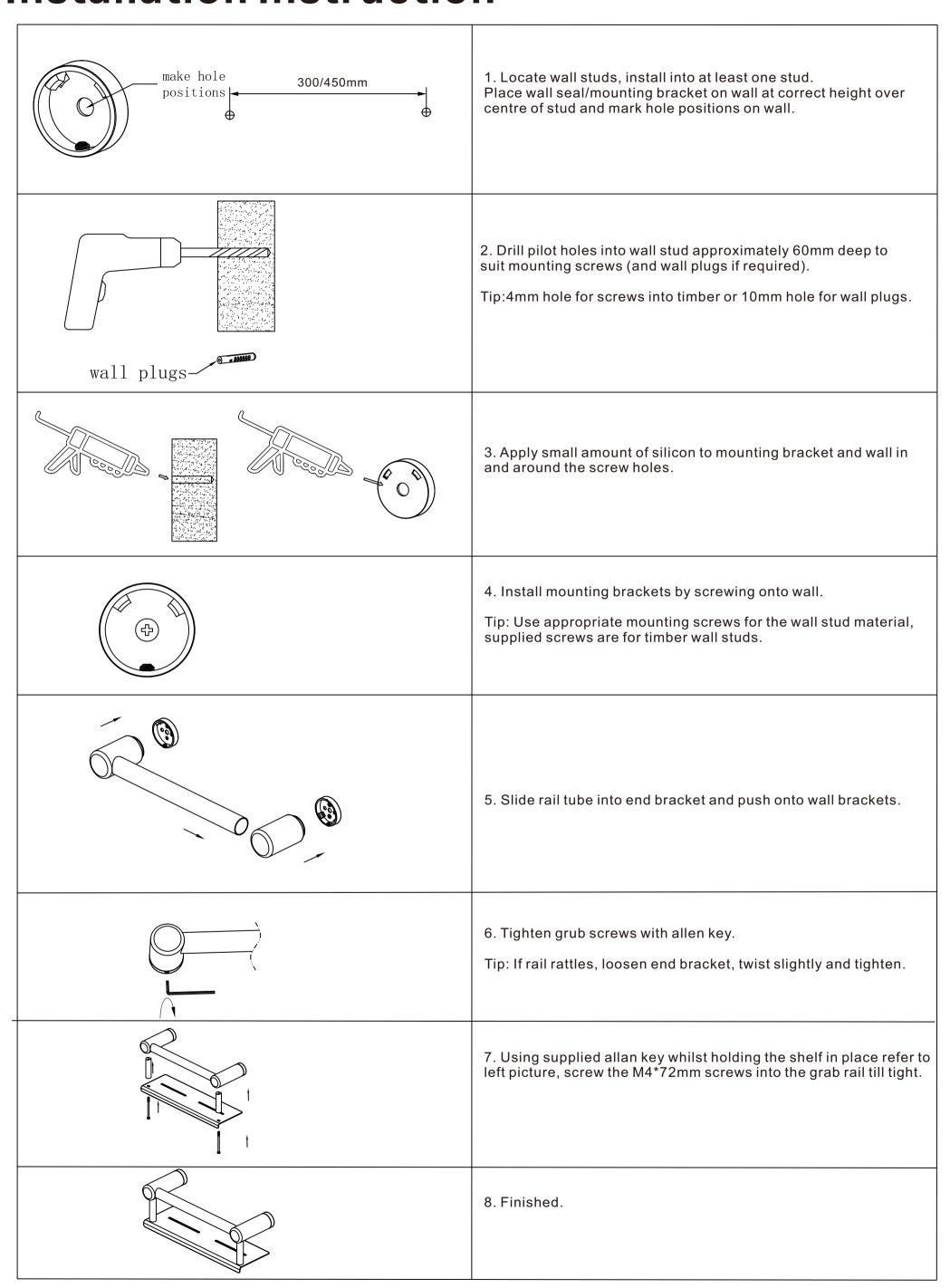








Installation Instruction



Nero

