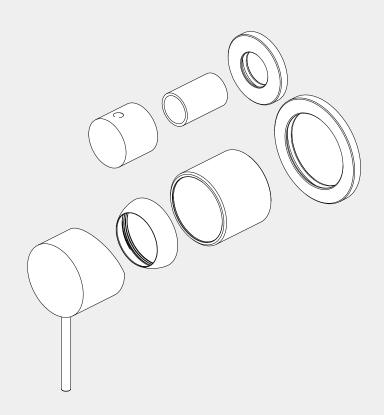
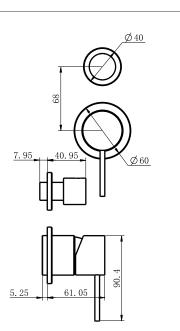
Mecca Shower Mixer With Divertor Separate Back Plate Trim Kits Only



Versions:202401

Drawing



Specifications

Watermark License

WM-060073

Temperature Rating

Min 1°C-Max 75°C

Pressure Rating

Min 150kpa - Max 500kpa

Packaging Includes

2x Plates

1x Handle

1x Knob 1x Sleeve

1x Cartridge Bell

1x Dressing Ring

Finish & SKU

Chrome NR221911stCH Gun Metal NR221911stGM

GM (

Brushed Bronze NR221911stBZ Brushed Nickel NR221911stBN

Matte Black
NR221911stMB

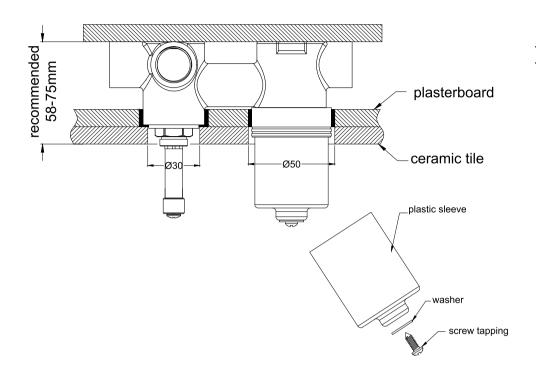




Matte White NR221911stMW

^{*}Dimensions are nominal measurements only.

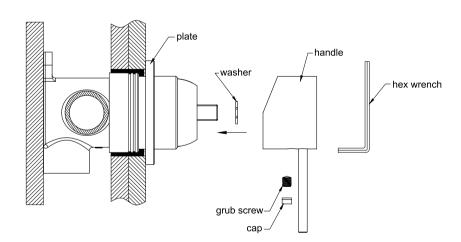
Installation Instruction For Trim Kits Only



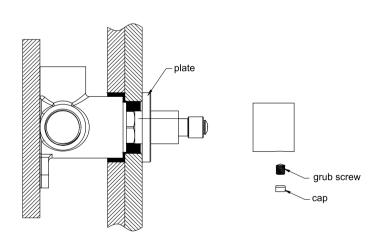
- plasterboard

 do waterproof
 treatment

 O ring
- 1.Drill a ϕ 50mm and a ϕ 30mm hole in the ceramic tile, then position it as shown in the above diagram.
- 2. Undo the self-tapping screw to remove the plastic sleeve.
- 3. Insert the O ring to the dressing bell groove, and slide the cartridge bell onto cartridge and slide divertor dressing bell onto divertor cartridge.
- 4. Apply waterproof treatment to the area indicated in the diagram above.
- 5. Tighten up the dressing ring on the cartridge bell.



- 6. Slide the backplates onto body.
- 7. Attach the washer to cartridge rod, position the handle, tighten it with a grub screw using an Allen key, and cap the grub screw hole.



8. Put knob onto divertor cartridge, tighten it with grub screw using Allen key, and cap the grub screw hole.

Nero