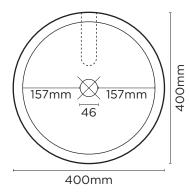
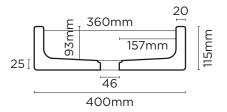




PLAN VIEW



#### SECTION VIEW



# Bowl (2 tone)

The Bowl Basin is back with a stunning new outfit. Two tones add a dynamic to your bathroom space like never before seen.

### SPECIFICATIONS

UHP Concrete
Matte / Low Sheen
<b>10kg</b> (22lbs)
<b>D400mm x H115mm</b> (D15in x H4in)
8.9L (2.35gal)
N/A
N/A
32mm or 40mm Standard (not provided by Nood)
24 months
46mm (1.8in)
20mm
Surface Mount / Wall Hung / Stand / Cylinder
Mount before tiling - to timber frame or masonry wall.

All dimensions are estimate. We suggest waiting until receiving Nood basins before cutting holes in cabinetry items. Colours of concrete may vary slightly.

## WALL HUNG BRACKET



8mm aluminium powdercoated. Bracket, fixings, adhesive provided with each wall hung basin purchased.

#### AVAILABLE COLOURS



L365mm x W300mm x H90mm (L14.3in x W11.8in x H3.5in)

THICKNESS Wall Hang Bracket: 8mm (0.3in) L Bracket: 3mm (0.1in)

WEIGHT Wall Hang Bracket: 1.76kg (3.88lbs)

L Bracket: <250g (0.5lbs) INSTALLATION Timber Wall: tiny.cc/udkhlz Masonry

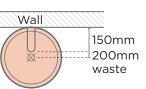
Wall: tiny.cc/0gkhlz

Basin to be mounted after tiling



## SUGGESTED TAP / FAUCET **POSITION & LENGTH**

#### WALL HUNG BASIN



#### SURFACE MOUNTED BASIN

