
Hercules.

This compact and highly-resilient solution is perfect for extreme-traffic areas. Hercules is a smooth-finish needlepunch product constructed with Stainproof Miracle Fibre (Polypropylene) which offers high appearance retention.

Product Information

The popular and practical colourways of Hercules allow for attractive finishes and superb design options in the most demanding heavy-commercial environments. Available in both modular tiles and wall-to-wall carpeting.




BILL OF QUANTITIES:

- Belgotex HERCULES 3.66m ResinBac Broadloom, HERCULES 50cm x 50cm ResinBac tiles are manufactured from Stainproof Miracle fibre (Polypropylene) & Stainproof Eco Fibre Blend (Polypropylene).
- This product is to be laid in accordance with SANS 10186 fitting code of practice.
- ${\boldsymbol \cdot}$ Belgotex HERCULES ResinBac tiles must be tessellated at installation.
- ullet Belgotex recommends the use of carpet protector mats where castor wheels are used.

** Weighted Average *** Also available in 60 x 60cm, 1m x 50cm, 1m x 1m NexBac tiles, 25cm x 100cm and 30cm x 120cm NexBac plank tiles. As these sizes and backings are not standard, minimum production quantities apply. Please contact your nearest Belgotex representative for more information.

Product Catalogue 2019

Commercial Carpet: Hercules



Extended Specifications

Construction

Heavy Commercial, PP, Needlepunch,
ResinBac Tile/Broadloom
Stainproof Miracle Fibre (Polypropylene)
550g/m2
Face Fibre (Certain colours only)
Heavy Commercial
4mm (±0.5mm)
±712g/m2**
3.66m
2 (SANS 10177-IV)
7 (ISO 105-B02)
(a) Wet 4-5 (ISO 105-X12)

ResinBac Broadloom

Needlepunch

(II) Rubbing	(a) Wet 4-5 (150 105-X12)
Rubbing	(b) Dry 4-5 (ISO 105-X12)
(iii) Water	4-5 (ISO 105-E01)
Electrostatic Propensity	Less than 2.0kV (ISO 6356
Static Control	Permanent
VOC Tested	Passed

50 × 50cm***

2 (SANS 10177-IV)

7 (ISO 105-B02)

50 105-X12)

60 105-X12)

(a) Wet 4-5 (ISO 105-X12)

(b) Dry 4-5 (ISO 105-X12)

E01)

4-5 (ISO 105-E01)

Less than 2.0kV (ISO 6356 & EN1307)

Permanent

Passed

ResinBac Tiles

Needlepunch

550g/m2

Heavy Commercial, PP, Needlepunch,

Stainproof Miracle Fibre (Polypropylene)

ResinBac Tile/Broadloom

Heavy Commercial

4mm (±0.5mm)

±712g/m2**

Face Fibre (Certain colours only)





Belgotex

20 Chesterfield Road, Pietermaritzburg, 3201, South Africa

This is to Certify that the following Product/s have been found in conformance with the Global GreenTag Scheme Standard for the Tier and Level noted herein:

Structured Needlepunch Commercial Carpet [LCARate EcoPOINT 0.35], GBCSA Level A

GreenStar SA® 'Interiors v1' Credits:

MAT 4: Flooring, Credit IEQ-6: Reduced Exposure to Air Pollutants

WELL v1.0 Features - IWBI

Feature 04: VOC Reduction, Feature 11: Fundamental Material Safe Part 1c and 5b, Feature 25: Toxic Material Reduction Part 1 Pefluorinated Compund Limitation, Feature 26: Enhanced Material Safety, Feature 97: Material Transparency

WELL v2.0 Features - IWBI

X10: Volatile Compound Reduction, X11: Long-Term Emission Control, X13: Enhanced Material Precaution, X14: Material Transparency

Licenced Sites:

Pietermaritzburg, South Africa

Licence No.:

BEL-002-v1-2019

Licence Date:

28 August 2019

Latest Revision Date:

04 September 2019

Valid to:

28 August 2020

GreenTag Standard:

Standard Version 4.0

GREEN TAG' SOUTH AFRICA

green product certification trust brands www.globalgreentag.co.za

Sustainability Assessment	Cate	gory –	- AVEI	RAGE	SCORES
Synergy					1.00
Health & Ecotoxicity		\rangle	\geq	\geq	0.00
Biodiversity		\rangle			0.68
LCA Score		\rangle	\rangle		0.37
GHG =6.22kgC0₂e/m²		\rangle	\rangle		0.38
Social Responsibility		\rangle	\rangle	\rangle	-0.1

Range: -1.00 to +1.00. The smaller the number, the better!





Conditions of Licence

The conditions of licence are contained in full in the Ecospecifier Global GreenTag Standard, Terms and Conditions, and Rules for the Use of the Mark Documents as sighted and/or executed by the Licensee.

green product certification trust brands

In summary it is the responsibility of the licensee in particular to:

- 1. always comply with the relevant provisions of the GreenTag certification program;
- 2. make all necessary arrangements for the conduct of the future evaluation, including provision for examining documentation and access to all areas, records (including internal audit reports) and personnel for the purposes of evaluation (e.g. testing, inspection, assessment surveillance, reassessment) and resolution of complaints;
- 3. make claims regarding certification only in respect of the scope for which certification has been granted;
- 4. not use its product certification in such a manner as to bring the GreenTag into disrepute and not make any statement regarding its product certification which the certification body may consider misleading or unauthorized;
- 5. upon suspension or cancellation of certification, discontinue its use of all advertising matter that contains any reference thereto and returns any certification documents as required by GreenTag;
- 6. use certification only to indicate that products are certified as being in conformity with specified GreenTag standards;
- 7. endeavour to ensure that no certificate or report nor any part thereof is used in a misleading manner;
- 8. make comment or inclusions solely in accordance with license requirements in making reference to its product certification in communication media such as online, emails, documents, brochures or advertising;
- 9. Inform GreenTag of any change in the Certified product or manufacturing process that is likely to significantly affect the product's design or specification, or changes in the ownership, structure or management of the Licensee, if relevant, or any other information that indicates the product may no longer comply with the requirements of this Standard;
- In the event of GreenTag determining changes have been made to product or supplier details and not notified to GreenTag, the Licensee will, on receipt of a GreenTag 'Notice to Rectify', immediately provide GreenTag with the required details and any fees necessary to allow recertification. Failure to do so may result in the withdrawal of the Licence. If the product Licence is withdrawn, the Licensee must, within 7 days, cease to further promulgate all product marketing, packaging, advertising or other material carrying the logo. Furthermore all material carrying the Certification Mark/s must be withdrawn within 90 days.

Revision date		Notes
28 August 2019	BEL-002-v1-2019	Products re-certified to GreenTag Standard v4.0



Belgotex

Structured Needlepunch Commercial Carpet

Structured Needlepunch Commercial Carpet is a solution dyed polypropylene Needlepunch commercial carpet in an array of colors and designs.

Products/Ranges: Structured Needlepunch Commercial Carpet

Product Stages Assessed: Manufacturing and in-use

CSI Masterformat: 096816

Licenced Site/s: Pietermaritzburg, South Africa

Licence Number: BEL-002-v1-2019 Licence Date: 28th August 2019 Valid To: 28th August 2020 Standard: GGT International v4.0 **Screening Date:** 29th October 2019 PHD URL: globalgreentag.com/xxxxxxx

This PHD ceases currency when original GreenTag GreenRate/LCARate certification expires or is revoked. Please check www.globalgreentag.com for currency. Note disclaimer over.





PHD Summary Percentage Assessed: 100%

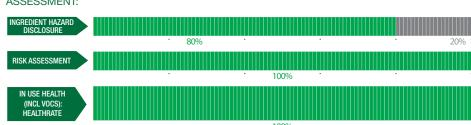
Inventory Threshold: 100ppm Product Level

Inventory Method: Nested Materials

- GreenTag Banned List Compliant
- Meets WELL™ Building Standard: Feature 04 VOC Reduction Part 3: Flooring, X10 Volatile Compound Reduction
- Meets WELL™ Building Standard: Feature 11 Fundamental Material Safety Part 1c and 5b
- Meets WELL™ Building Standard: Feature 25: Toxic Material Reduction
- Meets WELL™ Building Standard: Feature 26 Part 1: Precautionary Material Selection, X13 Enhanced Material Precaution 1
- Meets WELL™ Building Standard: Feature 97: Material Transparency, Feature X14: Material Transparency Part 1
- No worker exposure to Carcinogens, Mutagens, Reproductive Toxicant or Endocrine Disruptors
- No user exposure to Carcinogens, Mutagens, Reproductive Toxicant or Endocrine Disruptors
- No environmental exposure to Carcinogens, Mutagens, Reproductive Toxicant or Endocrine Disruptors

INGREDIENT HAZARD DISCLOSURE, RISK ASSESSMENT, & IN USE HEALTH, % by mass.

ASSESSMENT:



Declared by: Global GreenTag International Pty Ltd



David Baggs CEO & Program Director Verified compliant with: ISO 14024 & ISO 17065

1.0 Scope

The Global GreenTag International (GGT) Product Health Declaration (PHD) has been designed to provide an additional level of service to the green product sector in facilitating an easier understanding of both the hazard and risk associated with any certified products and is intended to indicate:

- Chemical hazards of both finished product and unique ingredients to a minimum level of 100ppm for each homogeneous ingredient throughout the
 product life cycle, (including any VOC or other gaseous emissions);
- An assessment of exposure or risk associated with ingredient handling, product use, and disposal in relation to established mitigation and management processes:

It is not intended to assess:

- i. substances used or created during the manufacturing process unless they remain in the final product; or
- ii. substances created after the product is delivered for end use (e.g., if the product unusually degrades, combusts or otherwise changes chemical composition).

GGT PHDs are only issued to products that have passed GGT Standards' certification requirements. The Level of Assessment (BronzeHEALTH, SilverHEALTH GoldHEALTH or PlatinumHEALTH) rating relates ONLY to GGT Standard Sustainability Assessment Criteria 3, and is declared separately to the overall Bronze, Silver Gold or Platinum Green Tag Certification Mark Tier Levels.

1.2 Preparing an PHD

GGT PHDs are prepared using Hazard Classifications from the UN Globally Harmonised System of Classification and Labelling of Chemicals (GHS) and as an outcome of a successful Application for Certification. Assessments are undertaken by GGT Qualified Exemplar Global Lead Auditors and subsequently accepted for Certification by the GGT Program Director (also a Qualified Exemplar Global Lead Auditor) under the GGT International Standard v4.0, Personal Products Standard v1.0, and Cleaning Products Standard v1.0 and above Program Rules.

1.3 External Peer Review

Every GGT PHD is independently peer reviewed by an external Consultant Toxicologist and Member of the Australian College of Toxicology &Risk Assessment.

2.0 Declaration of Ingredients

Where a manufacturer wishes recognition under a rating program that requires transparency of ingredients such as LEED v4.0, Living Building Challenge, Estidama etc., the following information is declared from audit:

Colour	Ingredient Name
Green	Ideal- Low No Comment required
Yellow	Medium to Low No Comment, or 'Issue of Concern' required depending on % of ingredient.
Orange	Moderate 'Issue of Concern' or 'Red Light' Comment depending on % of ingredient. Limit 10%
Red	Problematic (Red): Target for Phase 'Issue of Concern' or 'Red Light' Comment depending on % of ingredient. Strict Upper Limit of 1%
Grey	Uncategorised Not able to be categorised due to lack of toxicity impact information.
Black	Banned Ingredients POPs, SVHCs plus a wide range of compounds depending on specific Standard requirements

Global GreenTag International Pty Ltd (Global GreenTag) is not a medical professional organisation. Global GreenTag does not purport to provide medical advice, and makes no warranty, representation, or guarantee regarding the declaration that it provides in relation to any allergies, chemical sensitivities or any other medical condition, nor does Global GreenTag assume any liability whatsoever arising out of the application or use of any product or piece of equipment that has been chemically assessed by Global GreenTag.

The chemical assessments carried out provide transparent information peer reviewed by a consultant toxicologist regarding the chemical make-up and ingredients of certain materials and products, but such assessments are not to be taken as any form of medical assessment or health advice and are not targeted towards providing specific solutions to allergenic conditions or any other type of medical concerns.

Users must carry out their own investigations if they are concerned about specific medical conditions and the impact of certain products or ingredients in relation to specific medical concerns.

Global GreenTag takes no responsibility and is not liable in any way with respect to any medical or health issues arising from a person's use of materials or products that have been chemically assessed by Global GreenTag. Global GreenTag shall not be liable for any direct, indirect, punitive, incidental, special or consequential damages to property or life whatsoever, arising out of or connected with the use or misuse of any materials or products that have been assessed by Global GreenTag.

Ingredient Name	CAS Number OR Function	Proportion in finished product	GHS, IARC & Endocrine Category	Ingredient Assessment (Raw)	Whole Of Life Assessment	In Use Health Assessment	Comment
Material: Yarn							
Polypropylene	9003-07-0	50-60%	IARC 3		_	_	Recycled Content: None Nanomaterials: Yes
Declaration	Additive	0-1%	None				Recycled Content: Unknown Nanomaterials: Unknown
Declaration	Finish	0-1%	None				Recycled Content: Unknown Nanomaterials: Unknown
Material: Precoat							
Declaration	Latex	10-20%	None				Recycled Content: Unknown Nanomaterials: Unknown
Material: Resin							



Emulsion Styrene/ butadiene	9003-55-8	0-5%	IARC3	_	_	-	The occupants can be exposed to the VOC emissions from the emulsion styrene-butadiene rubber. The final product has passed the low VOC test. Hence, it is not expected to be harmful to the end users based on current scientific evidence. Recycled Content: None Nanomaterials: Yes
Declaration	Latex	0-1%	None				Recycled Content: Unknown Nanomaterials: Unknown
Water	7732-18-5	5-10%	None				Recycled Content: None Nanomaterials: None

Comments:

VOC emissions: Global GreenTag International Program Standard v4.0 Formaldehyde Content Supplementary Standard in accordance with requirements of the Green Building Council of Australia and LEED v4, as updated from time to time.

VOC content: TVOC mg/m2/hr for product applied on site is <0.5 mg/m2/hr measured using Test method ASTM D5116 "Standard Guide for Small-Scale Environmental Chamber Determinations of Organic Emissions from Indoor Material/Products". Sample tested in November 2009 at FORAY Laboratories - ISO 17025 Accredited. Test approved by CETEC.



Belgotex®

Compliant to ISO 14025
Structured Needlepunch® Carpet

This Environmental Product Declaration (EPD) discloses potential environmental outcomes compliant with ISO 14025 for business to business communication.

The declared Structured Needlepunch Commercial Carpet was made by Belgotex in South Africa in 2017. In South Africa it is sold with a 15 year warranty for flooring application in commercial sectors.

Belgotex is a South African manufacturer serving a worldwide soft flooring export market.

They have a strong focus on innovation, quality, and environmental imperatives.

The company is ISO 14001 certified and monitors its energy and water use, waste flows and carbon emissions.

About 10% of their manufacturing energy needs are generated from renewable energy.

Their waste management applies Reduce, Reuse and Recycle hierarchy.

It continuously works to reduce water by recycling and their processes needing less water.

The company is committed to the recruitment and development of employees drawn from the communities surrounding its factories.

It has initiated a Learnership intake focused on African born females.

Belgotex is a certified Level 7 B-BBEEE contributor.

The company aims for good and fair labour practices and a safe working environment, and furthermore they are OHSAS 18001 certified.

Belgotex 100 000 m2 manufacturing facility is 6 Green Star certified demonstrating world leadership for green buildings.

The http://www.belgotex.co.za/ site offers more information.






Figure 1 Structured Needlepunch Carpet



Table of Contents

Heading	Page
1. Details of This Declaration	3
2. Product Characterisation	3
3. Verification of this Declaration	3
4. Base Material Origin and Detail	4
5. Packaging, Installation, Use & Disposal	4
6. Whole of life Performance	4
7. Life Cycle Inventory Results	5
8. Life Cycle Impact Potential Results	5
9. Supply Chain Modelling	6
10. Life Cycle Assessment Method	7
11. Data Sources Representativeness and Quality	8
12. Supply Chain Modelling Assumptions	9
13. References for this LCA & EPD	10
14. Reviewers Report Conclusions	11

Different program EPDs may not be comparable as e.g. South African transport may be different from elsewhere. Further explanatory information is found at http://www.globalgreentag.com/ or contact: certification1@globalgreentag.com/ © This EPD remains the property of Global GreenTag Pty Ltd.



1. Details of This Declaration

Program Operator

GreenTag Global Pty Ltd hereafter called Global GreenTag noted at

www.globalgreentag.com

EPD Number BEL-002-2019

Date issue 05 July 2019

Validity 05 July 2022

Reference PCR Compliant with PCR FC: 2017 Floor Coverings

Time Made in and sold from 2017 for 20 years use

Geography Made in South Africa. Uses are assumed as for South Africa.

Application Function in Commercial buildings

Declared Unit Structured Needlepunch Commercial Carpet/m² cradle to gate

Functional unit Structured Needlepunch Commercial Carpet kg/m² flooring 20 year use cradle

to fate

2. Product Characterisation

Structured Needlepunch Commercial Carpet by Belgotex used for floor covering

in commercial buildings

SANS 1375 Ed. 3.02 (2012) Textile Floor Covering: Pile Construction

Standard SANS 10177 Ed. 1.03 (2005) Part 4 Floor Covering Surface Fire Index (SFI)

SANS 10361 Ed. 2 (2015) Textile Floor Coverings Appearance Retention (AR)

3. Verification of this Declaration

This EPD was approved on 5th July 2019 according to requirements of ISO14025 8.1.3b.

Role	Name	Position	Signature
PCR Review Chair	Murray Jones	Ecquate Pty Ltd CEO	N 25- 127-2019
LCA EPD Review	Delwyn Jones	The Evah Institute	Delyn Gores 0507 2019
LCI, LCIA & EPD Developer	Mathilde Vlieg	VliegLCA Consultant	200 107 2019
Internal EPD Audit	David Baggs	Global GreenTag CEO & Program Director	David O



4. Base Material Origin and Detail

Table 1 lists key components by sources, function, type, key operations and % mass amounts.

Table 1 Base Material

Function	Component	Production	Origin	%
SDN Yarn	Polypropylene	Drill, Refine, Polymerise, Dye, Spin	South Africa	>60<80
Thickener	Polyacrylate	Rill, Farm, Extract, Polymerise	South Africa	>15<25
Water	Water	Catchment, Store, Pump, Recycle	South Africa	>5<10
Binder	SBR Latex	Drill, Farm, Extract, Polymerise	Germany	>1>5
Spin Finish	Glycine	Acquire, React, Precipitate, Mill	South Africa	<0.5
Pigments	Inks & Paste	Drill, Extract, Mill, Polymerise	South Africa	<0.5
	White Titania	Mine, Digest, Precipitate, Coat	South Africa	<0.5

5. Packaging, Installation, Use & Disposal

Cardboard boxes & plastic wrap on reused pallets. **Packaging**

Commercial refits vary but 20 year life is assumed typical. Service life

Apart from compliance to occupational and workplace health safety and **Health Safety &** environmental laws no additional personal protection is considered essential. **Environment**

Mill off-cuts are reused. Installation scrap of 5% is assumed to recycling. **Residual Scrap** The recommended cleaning and maintenance raises no ecosystem or human Maintenance &

health concerns. Care and maintenance guides are on company websites. Cleaning

Weekly vacuum cleaning, twice yearly deep steam cleaning. **Scenario**

Home mill, fabrication and installation scrap is reworked into new product. Recycling This study assumes 60% product is serviceable for reuse over 40 more years. Re-use The fate is assumed recycled or donated. Incineration is rare in South Africa. **Disposal**

6. Whole of life Performance

Effluent

The product does not contain levels of carcinogenic, toxic or hazardous Health substances that warrant ecological or human health concern cradle to grave. It **Protection** passed the Ecospecifier Cautionary Assessment Process (ESCAP) and no

issues or red-light concerns existed for product human or ecological toxicity. The LCI results and ESCAP raised no red-light concerns in emissions to water1.

Waste Cradle to grave waste to landfill was non-hazardous.

Continuous improvement under the maker's certified ISO14001 EMS aims to **Environmental**

avoid toxics, waste and pollution plus reduce their material and energy use. **Protection**

Installed products are certified as having VOC's compliant with Green Star® **Environmental** IEQ VOC credits for indoor environment² quality credits. No other potential in-**Health Effects**

use impacts on environment or health are known.

¹ According with national standards in ANZECC Guideline For Fresh & Marine Water Quality (2000)

² in accordance with national standards and practice



7. Life Cycle Inventory Results

Table 2 lists material and energy resources use per functional unit. Figure 3 depicts the phases:

- Production including supply manufacture with transport cradle to gate then upstream;
- Construction with transport to site, installation and commissioning;
- Use and operation including maintenance, repair, replacement, refurbishment with transport, and
- End-of-life from deconstruction, demolition, reuse, recycling and disposal with transport.

Table 2 Cradle to Grave Inventory of Flows/ Functional Unit

Total Input use of	Unit	Result
Product Mass	kg	1.3
Embodied Water	kl	92
Fuel + Feedstock	MJ	130

8. Life Cycle Impact Potential Results

Table 3 shows Life Cycle Impact Assessment (LCIA) results for product use cradle to grave.

Table 3 Cradle to Grave Potential Impact Results/Functional Unit

Evaluation Category	Unit	Result
Global warming Potential	kg CO _{2e}	6.2
Ozone Depletion	kg R11 _e	1.6E-10
Acidification	kg SO _{2e}	0.18
Ecosystem Quality Damages	PDF*m ² *yr	3.9E-05
Human Health Damages	DALY	7.3E-04
Fossil Fuel Depletion	MJ _{surplus}	8.1
Mineral Resource	MJ _{surplus}	2.0E-03
EcoIndicator 99	ecopoint	0.51



9. Supply Chain Modelling

Processes to acquire, refine, transport, fabricate, coat, use, clean, repair, reuse and dispose of metal, masonry, ceramic, timber, glass, plastic and composites are modelled.

A flow chart in Figure 2 shows key product supply chain operations from cradle to fate including those of:

- Mining, extracting and refining resources to make commodities and packaging;
- Acquiring, cultivating, harvesting, extracting, refining produce and biomass;
- Fuel production to supply power and process energy and freight;
- Chemicals use in processing resources, intermediates and ancillaries;
- Process energy, fuel and freight of resources, intermediates and ancillaries;
- Use, cleaning, recoating, repair, recycling, re-use and landfill, as well as
- Infrastructure process energy transformed and material wear loss e.g. tyres.

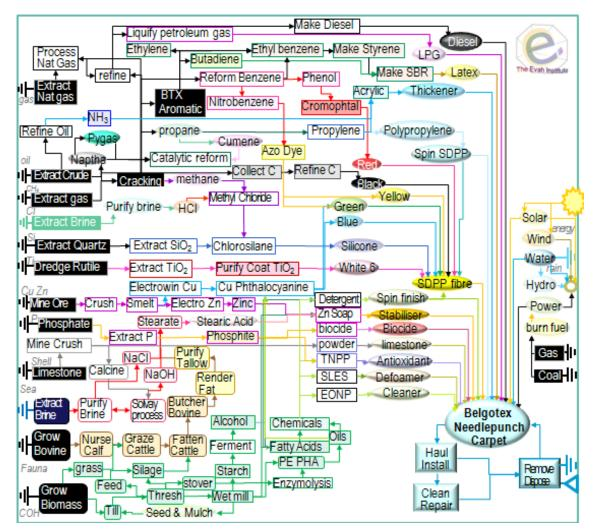


Figure 2 Major Product Operations



LCIA method

System

Boundaries

Processes

Cradle to Gate+options

Cradle to Gate

Compliant to ISO 14025 Structured Needlepunch® Carpet

10. Life Cycle Assessment Method

The Evah Institute as described at www.evah.com.au LCA Author Factory data was collected from 2017 to 2019 Study Period LCA Method Compliant with ISO 14040 and ISO 14044 Standards

EcoIndicator 99 Life Cycle Impact (LCIA) Assessment

Cradle to Fate including all supply chain phases and stages depicted in Figure 2. Scope The LCA covered all known flows in all known stages cradle to end of life fate. **Phases**

Typical use is to Australian Facility Management professional practice. Assumptions

Use, cleaning, maintenance plus disposal and re-use were scenario-based using Scenarios Facility Management Association denoted and published typical operations.

> The LCA system boundary depicted in Figure 3 includes all operations A1-A3 production with upstream supply & transport; A4 package & deliver & A5 construct; B1 use with cleaning, B2 maintain, B3 repair³ B5 refurbish, C1 demolish, C2 transport

and C4 disposal.

All significant resource acquisition, water, fuel & energy use, power generation & distribution, freight, refining, intermediates, manufacture, scrap re-use, packing and dispatch, installation, use, maintenance, landfill waste and emission flows from all supply chain operations involved to make, pack and install the product are included.

Actual Scenarios Modeling Phases Modules A1 Jnit Operations Resource supply Cradle to Grave Ma

	Act	Actual Scenarios								Pot	tent	tial					
	Produce			Cons	nstruct Building Fabric & Operation			End of life			Beyond Boundary						
	A1	A2	A3	A4	A5	B1	B2	ВЗ	В4	B5	C1	C2	C3	C4	D 1,	2 3	
	Resource supply	Transport	Manufacturing	Transport	Construction	86 Op B7 Op					Demolish	Transport	Process Waste	Disposal	Reuse	Recovery	Recycling
N	Man	Mandatory for each and every phase								C	Optional						
- 1		ach phase			Optional for each and every phase							Optional					
1																	

Figure 3 Phases and Stages Cradle to Grave

Evah industry databases cover all known domestic and global scope 1 and 2 operations. They exclude scope 3 burdens from capital facilities, equipment churn, noise and dehydration as well as incidental activities and employee commuting. The databases exist in top zones of commercial global modelling and calculating engines. Electricity supply models in active databases are updated annually. As each project is modelled and new data is available the databases are updated and audited by external Type 1 ecolabel certifiers. Quality control methods are applied to ensure:

- Coverage of place in time with all information⁴ for each dataset noted, checked and updated;
- Consistency to Evah guidelines⁵ for all process technology, transport and energy demand;
- Completeness of modeling based on in-house reports, literature and industry reviews;
- Plausibility in 2 way checks of LCI input and output flows of data checked for validity, plus Mathematical correctness of all calculations in mass and energy balance cross checks.

³ No activities are assumed to occur in B4, B6 or B7 or C4 waste processing.

⁴ Jones D G (2004) LCI Database for Commercial Building Report 2001-006-B-15 Icon.net, Australia

⁵ Evah Tools, Databases and Methodology Queensland, Australia at http://www.evah.com.au/tools.html



11. Data Sources Representativeness and Quality

Primary data used for modelling the state of art of each operation includes all known process for:

- Technology sequences;
- Energy and water use;
- Landfill and effluent plus
- · Reliance on raw and recycled material;
- · High and reduced process emissions;
- Freight and distribution systems.

Primary data is sourced from clients, annual reports and their publications on corporate locations, logistics, technology use, market share, management systems, standards and commitment to improved environmental performance. Information on operations is also sourced from client:

- Supply chain mills, their technical manuals, corporate annual reports and sector experts, and
- Manufacturing specifications websites and factory site development licensed applications.

Background data is sourced from the International Energy Agency, IBISWorld, USGS Minerals, Franklin Associates, Boustead 6, Plastics Europe, CML2, SimaPro 8, EcoInvent 3 and NREL USLCI model databases. Information on operations is also sourced from:

- Library, document, NPI and web searches, review papers, building manuals and
- Global Industry Association and Government reports on Best Available Technology (BAT).

For benchmarking, comparison and integrity checks inventory data is developed to represent BAT, business as usual and worst practice options with operations covering industry sector supply and infrastructure in Australia and overseas.

Such technology, performance and license conditions were modelled and evaluated across mining, farming, forestry, freight, infrastructure and manufacturing and building industry sectors since 1995.

As most sources do not provide estimates of accuracy, a pedigree matrix of uncertainty estimates to 95% confidence levels of geometric standard deviation² (σ_0) is used to define quality as in Table 4⁶.

Table 4 Da	ta Quality Pa	rameters and	l Uncertainty (l	J)
Correlation	Metric σ _q	U ±0.01	U ±0.05	U

Correlation	Metric σ _g	U ±0.01	U ±0.05	U ±0.10	U ±0.20	U ±0.30	
Reliability	Reporting	site audit	expert verify	region	sector	academic	
	Sample	>66% trend	>25% trend	>10% batch	>5% batch	<1% batch	
Completion	Including	>50%	>25%	>10%	>5%	<5%	
	Cut-off	0.01%w/w	0.05%w/w	0.1%w/w	0.5%w/w	1%w/w	
Temporal	Data Age	<3 years	≤5 years	<10 years	<15 years	>16 years	
	Duration	>3 years	<3 years	<2 years	1 year	<1 year	
Geography	Focus	process	line	plant	corporate	sector	
	Range	continent	nation	plant	line	process	
Technology	Typology	actual	comparable	in class	convention	in sector	

No data set with >±30% uncertainty is used without notation in the LCA as well as the EPD.

6 Evah Institute data quality control system accords with UNEP SETAC Global LCI Database Quality 2010 Guidelines



12. Supply Chain Modelling Assumptions

Australian building sector rules and Evah assumptions applied are defined in Table 5.

Table 5 Scope Boundaries Assumptions and Metadata

Quality/Domain	National including Import and Export							
Process Model	Typical industry practice with currently most common or best (BAT) technology							
Resource flows	Regional data for resource mapping, fuels, energy, electricity and logistics							
Temporal	Project data was collated from 2017 to 2019							
Geography	Designated client, site, regional, national, Pacific Rim then European jurisdiction							
Representation	Designated client, their suppliers and energy supply chains back to the cradle							
Consistency	Model all operations by known given operations with closest proximity							
Technology	Pacific Rim industry supply chain technology typical of 2015 to 2019							
Functional Unit	Typical product usage with cleaning& disposal/m² over the set year service life							
System Control								
Primary Sources	Clients and suppliers' mills, publications, websites, specifications & manuals							
Other Sources	IEA 2019, GGT 2019, Boustead 2013, Simapro 2016, IBIS 2019, EcoInvent 2019							
Data mix	Power grid and renewable shares updated to latest IEA 2019 reports							
Operational	Company data for process performance, product share, waste and emissions							
Logistics	Local data is used for power, fuel mix, water supply, logistics share & capacity							
New Data Entry	VliegLCA, Evah Institute 2019; Global Green Tag Researchers 2019							
Data Generator	Manufacturers, Evah Institute 2019; GGT 2019; Meta: IBIS 2019, Other pre 2019							
Data Publisher	The Evah Institute Pty Ltd to Global GreenTag and designated client only							
Persons input	All contributors cited in Evah & Global GreenTag records or websites							
Data Flow & Mix								
System Boundary	Earth's cradle of all resource & emission flows to end of use, fitout or build life							
System flows	All known from and to air, land, water and community sources & sinks							
Capital inclusions	Natural stocks, industry stockpiles, capital wear, system losses and use							
Arid Practice	Dry technology adopted; Water use is factored by 0.1 as for e.g. mining							
Transportation	Distance >20% than EU; >20% fuel efficient larger vehicles, load & distance							
Industrial	Company or industry sector data for manufacturing and minerals involved							
Mining	All raw material extraction is based on Australian or Pacific Rim technology							
Imported fuel	Mix is from nearest sources is e.g. UAE, SE Asia, Canada or New Zealand							
Finishes	Processing inputs with finishing burdens are factored in. If not, that is denoted							
Validation								
Accuracy	10 th generation study is ± 5 to 15% uncertain due to some background data							
Completeness	All significant operations are tracked and documented from the cradle to grave							
Precision	Tracking of >90% flows applies a 90:10 rule sequentially to 99.9% and beyond							
Allocation	%100 to co products on reaction stoichiometry by energetic or mass fraction							
Burdens	All resource use from & emissions to community air land, water are included							
Plausibility	Results are checked and benchmarked against BAT, BAU & worst practice							
Sensitivity	Calculated U is reported & compared to libraries of Bath U RICE & EcoInvent 3.2							
Validity Checks	Are made versus Plastics Europe, Ecobilan, GaBi & or Industry LCA Literature							
	·							



13. References for this LCA & EPD

Australian & New Zealand (ANZECC) Guidelines For Fresh & Marine Water Quality (2000) http://www.environment.gov.au/water/quality/national-water-quality-management-strategy

Basel Convention (2011) Control of Transboundary Movement of Hazardous Waste & Disposal http://www.basel.int/portals/4/basel%20convention/docs/text/baselconventiontext-e.pdf

Boustead (2014) Model 6 LCI database http://www.boustead-consulting.co.uk/publicat.htm USA & UK

EcoInvent (2016) LCI Model 3 database http://www.ecoinvent.ch/ EcoInvent, Switzerland

Evah (2018) LCA Tools, Databases & Methodology at http://www.evah.com.au/tools.html

Franklin Associates (2016) US LCI Database http://www.fal.com/index.html Eastern Research Group US

GreenTag™ Certification (2019) http://www2.ecospecifier.org/services_offered/greentag_certification

GreenTag™ (2019) Product Category Rules http://www.globalgreentag.com/greentag-epd-program

Jones D., Mitchell. P. & Watson P. (2004) LCI Database for Australian Commercial Building Material: Report 2001-006-B-15, Sustainable Built Assets, CRC for Construction Innovation

Jones D.G et al. (2009) Chapter 3: Material Environmental LCA in Newton P et al., (eds) Technology, Design & Process Innovation in the Built Environment, Taylor & Francis, UK

IBISWorld (2019) Market Research, http://www.ibisworld.com.au/ IBISWorld Australia

International Energy Agency (2016) Energy Statistics http://www.iea.org/countries/membercountries/

ISO 9001:2008 Quality Management Systems Requirements

ISO 14001:2004 Environmental management systems: Requirements with guidance for use

ISO 14004:2004 EMS: General guidelines on principles, systems & support techniques

ISO 14015:2001 EMS: Environmental assessment of sites & organizations (EASO)

ISO 14020:2000 Environmental labels & declarations — General principles

ISO 14024:2009 Environmental labels & declarations -- Type I Principles & procedures

ISO 14025:2006 Environmental labelling & declarations Type III EPDs Principles & procedures

ISO 14031:1999 EM: Environmental performance evaluation: Guidelines

ISO 14040:2006 EM: Life cycle assessment (LCA): Principles & framework

ISO 14044:2006 EM: LCA: Requirement & guideline for data review: LCI; LCIA, Interpretation results

ISO 14064:2006 EM: Greenhouse Gases: Organisation & Project reporting, Validation & verification

ISO 15392:2008 Sustainability in building construction General principles

ISO 15686-1:2011 Buildings & constructed assets Service life planning Part 1: General principles

ISO 15686-2:2012 Buildings & constructed assets Service life (SL) planning Part 2: prediction

ISO 15686-8:2008 Buildings & constructed assets SL planning Part 8: Reference & estimation

ISO 21929-1:2011 Sustainability in building construction Sustainability indicators Part 1: Framework

ISO 21930:2007 Building construction: Sustainability, Environmental declaration of building products

ISO/TS 21931-1:2010 Sustainability in building construction: Framework for assessment, Part 1:

ISO 21932:2013 Sustainability in buildings and civil engineering works -- A review of terminology

Plastics Europe (2019) Portal http://www.plasticseurope.org/plastics-sustainability/eco-profiles.aspx

Pre (2016) SimaPro 8 Software, The Netherlands http://www.pre-sustainability.com/simapro-manuals

Myhre et al, 2013, Anthropogenic and Natural Radiative Forcing Chapter 8 in Stocker et al (eds.) Climate Change 2013, AR5 of the IPCC, Cambridge U Press UK. http://www.ipcc.ch/report/ar5/wg1/

Roache S. K. (2012) IMF Report WP/12/115 China's Impact on World Commodity Markets http://www.imf.org/external/pubs/ft/wp/2012/wp12115.pdf International Monetary Fund

UNEP (2016) Persistent Organic Pollutants http://www.chem.unep.ch/pops/ The UN

USLCI (2019) Life-Cycle Inventory Database https://www.lcacommons.gov/nrel/search, USA

U.S. Geological Survey National Minerals (2019) http://minerals.usgs.gov/minerals/pubs/country/ USA

US EPA (2019) Database of Sources of Environmental Releases of Dioxin like Compounds in U.S http://cfpub.epa.gov/ncea/cfm/recordisplay.cfm?deid=20797 p 1-38, 6-9, USA



14. Reviewers Report Conclusions

The independent LCA reviewer's report confirmed that the LCA project report and addition information addressed the EPD.

The verifier was not involved in developing the LCA or EPD and has no conflict of interests from their organisational position.

While the report is confidential its conclusions confirmed that documentation according to set ISO Standard requirements was provided including evidence from the:

The Evah Institute, the LCA developer: a) Recipes of input and output data of unit processes used for LCA calculations b) Datasheets of measures, calculations, estimates and emails with sources as in Table 6 e) References to literature and databases from which data was extracted as noted in Table 6 g) Notes on supply chain processes and scenarios satisfying requirements of this Standard i) Embodied Energy shares as used for sensitivity analyses re ISO 14044:2006, 4.5.3.3 j) Proof percentages or figures in calculations in the end of life scenario k) Notes on proof of % and allocation calculations o) All operations covered Vs criteria and substantiation used to determine system boundaries **Product Manufacturer in:** c) Specifications used to create the manufacturer's product d) Citations, references, specifications or regulations & data showing completeness f) Specification demonstrating that the building product can fulfil the intended use The Certifier Global GreenTag on: I) Notes and calculation of averages of different locations yielding generic data m) Substantiating additional environmental information ISO 14025:2006, 7.2.4 n) Procedures for data collection, questionnaires, instructions, confidentiality deeds Requiring No Evidence: As the EPD is cradle to grave as well as PCR compliant the independent reviewer did not need to: h) Substantiate a few stages as all stages were substantiated $\sqrt{}$ p) Substantiate alternatives when no other choices and assumptions were applied q) Demonstrate consistency for few stages as the same rules in Tables 5 and 6 applied to all. $\sqrt{}$



This Environmental Product Declaration (EPD) discloses potential environmental outcomes compliant with ISO 14025 for business to business communication.

Further and explanatory information is found at

http://www.globalgreentag.com/ or contact:

certification1@globalgreentag.com



Global GreenTagCertTM EPD Program

Environmental Product Declaration

Compliant to ISO 14025

© This EPD remains the property of the Global GreenTag Pty Ltd