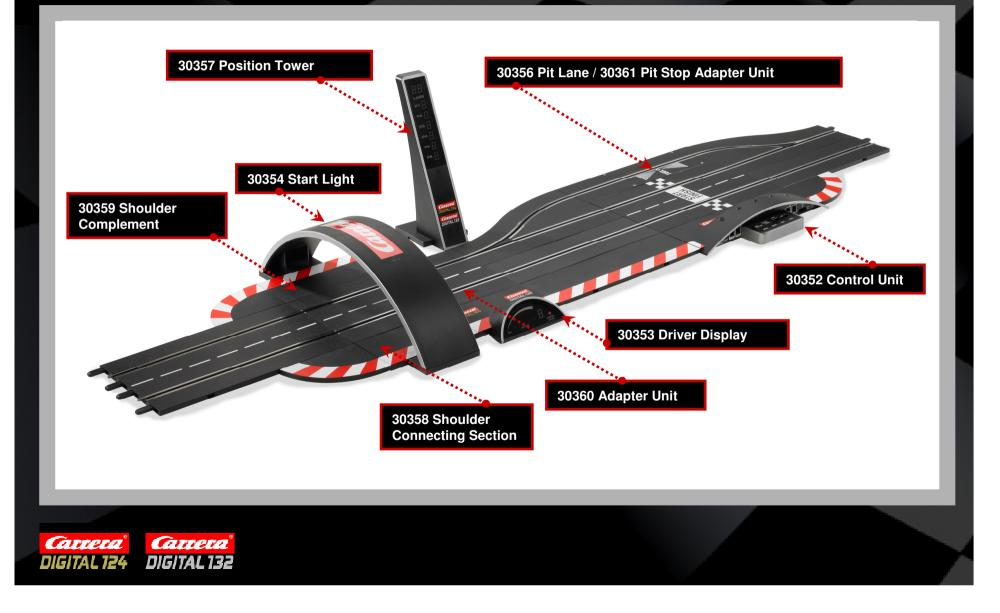
New Digital Features 2010



Carrera



30352 Control Unit



Required basic element for the operation of Driver Display, Start Light and Position Tower

Available in 2010 as accessory only


Programming possibility for:

- \rightarrow Braking performance, tank capacity and max. speed
- \rightarrow Pit Stop function
- \rightarrow Pace Car function
- \rightarrow Autonomous Car function

Garrera Garrera DIGITAL124 DIGITAL132



30353 Driver Display



Functions only in combination with Control Unit (30352)

as well as

Pit Lane (30356) or Pit Stop Lane (30346) in combination with Pit Stop Adapter Unit (30361)

Display:

- → Tank capacity
- → Car's allocation
- \rightarrow Current race position
- \rightarrow Control display for up to 10 Pit Stops

"Rev Counter":

→ In case the Pit Stop function is <u>not</u> activated via the Control Unit (30352), the actual fuel tank gauge acts as "Rev Counter"

Carrera Carrera DIGITAL124 DIGITAL132




Functions only in combination with Control Unit (30352) or Black Box (30344) of 2009 production (identifiable by the absence of PRO-X mode)

Display:

- \rightarrow Start sequence, the Startlight indicates the starting-light-phase at a race's start
- → Jump start (will be indicated with all LEDs permanently flashing / new start required)
- \rightarrow The Carrera lettering at the top of the Startlight will start to light as soon as the racetrack is being operated

Carrera®

30356 Pit Lane



Functions only available in combination with Control Unit (30352)

Functiones:

- \rightarrow "Refuelling" of the cars
- \rightarrow Lap counting (can be deactivated optionally)
- \rightarrow Displaying of the tank fuel capacity is only possible in combination with the Driver Display (30353)
- \rightarrow Fuelling function: please refer to the manual of the Control Unit (30352)





30357 Position Tower



Content: 1x Position Tower 1x Adapter Unit

Functions only available in combination with Control Unit (30352)

Display:

 \rightarrow Current race position of up to 6 cars (optionally also autonomous car and pace car)

 \rightarrow Laps driven of the leading car



→ Possibility to connect Position Tower (30357) or Driver Display (30353) when consistently using the Power Slide Shoulders



30359 Shoulder Complement



→ Possibility to complement Adapter Unit (30360) when consistently using the Power Slide Shoulders





30360 Adapter Unit




Connecting section for:

- → Driver Display (30353)
- → Startlight (30354)
- \rightarrow Position Tower (30357)
- \rightarrow Can also be used for track expansion purposes





30361 Pit Stop Adapter Unit



Works only available in combination with Control Unit (30352)

 \rightarrow To retrofit the Pit Stop Lane (30346) when using the Driver Display (30353)

