STARNA

The Spectroscopy Specialists

Quartz and Glass Cells for:





about Starna Cells, Inc....

1971, can be traced back to the earlier part of the 20th century. Utilizing their optical expertise, the founders of the original company manufactured specialized optics and, during the early 1950s, had already developed the technique necessary for manufacturing the first fully fused form of spectrophotometer cells.

As a wholly owned subsidiary of the Starna international group of companies, Starna Cells provides many instrument manufacturers with specialized optical components and other private labeled products, including the Starna® brand of high quality spectrophotometer cells, accessories and the extensive range of NIST Traceable Reference Materials.

Starna products are distributed worldwide through the Starna network to instrument manufacturers, distributors and direct to end users. A dedicated technical applications and development team is ready to answer questions.

Cell Construction Specifications

All the cells Starna manufactures, unless specifically designed otherwise, are assembled using a fully fused method. This technique, pioneered and perfected by Starna, ensures that cells are fused into a single homogeneous unit by heat alone, using no intermediate adhesives. The cells achieve maximum physical strength as well as being unaffected by solvents.

All cells are carefully annealed to remove any residual strain left from the fusing process and, with few exceptions, can be used safely with pressure differentials of up to three atmospheres.

General Specifications:

Windows parallel to:	better than 3 minut	tes of arc
Window flatness to:	less than 4 Newton	n fringes
Window polish:	60/40 scratch/dig	
Window thickness:	1.25mm	
Material-	Path lengths	Tolerance
Glass	up to 20mm	+/- 0.1mm
Glass	30 to 100mm	+/- 0.2mm
Special Optical Glass	up to 20mm	+/- 0.01mm
Special Optical Glass	30 to 100mm	+/- 0.02mm
Quartz	up to 0.05mm	+/- 0.002mm
Quartz	0.1 to 0.4mm	+/- 0.005mm
Quartz	0.5 to 20mm	+/- 0.01mm
Quartz	40 to 100mm	+/- 0.02mm

The cells can be used with most solvents and acidic solutions. Acids such as HF should be avoided as they will attack the quartz itself while most other acids will not affect the cells. Strongly basic solutions (pH 9.0 and above) will etch the surface of the windows and shorten the useful life of the cells.

Note: Dimensions and specifications may change without notice.

Material Specifications

The origin of the optical skills available from Starna, formed in Starna offers five window materials, Optical Glass, Special Optical Glass and Pyrex[®] for the visible range, Spectrosil[®] Quartz for the far UV range and Infrasil® Quartz or equivalent for the near infrared. If a material required is not shown in this catalog, please contact us for availability. All materials used to construct the cells are suitable for use in the following wavelength range:

Optical Glass	334 through 2500 nm
Special Optical Glass	320 through 2500 nm
Pyrex [®]	320 through 2500 nm
Spectrosil [®] Quartz	170 through 2700 nm
Infrasil [®]	220 through 3800 nm

For fluorescent applications, Spectrosil® is recommended as it does not exhibit any background fluorescence. Some other materials, especially glass and lower grades of quartz may have some background fluorescence. Standard window thickness is 1.25mm, polished to a flatness tolerance of better than 4 Newton Fringes per centimeter in the viewing area. They are typically flat to better than 1 micron (0.001mm) over the whole window area. The scratch and dig specification for surface polish is 60/40. The meticulous care taken in the preparation and construction of regular quartz fluorescent cells allows for normal tolerances to be sufficiently stringent for use in laser applications.

Cell Matching

The high degree of accuracy maintained during production ensures a standard path length tolerance of +/- 0.01mm. The tolerance maintained for parallelism of the windows is better than 3 minutes of arc, therefore quartz cells vary little in transmission values. Slight differences in the transmission of new glass cells are due to variations in raw material transmission characteristics. The transmission of matched cells is measured and each cell is given a match code. These codes are only of real value when comparing new cells because the transmission characteristics may change as surface contamination or deterioration occurs during normal use. Thus, a new cell of a particular match code will not necessarily match an older cell of the same match code.

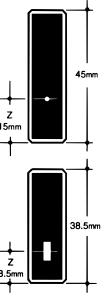
Cells which are commonly used (eg. 1-Q-10) are normally supplied from stock in unlimited quantities of the same match code. The less commonly used cells can usually be supplied in matched sets of two or four. In the case of Tablet Dissolution flow cells, matched sets of eight or more can be supplied.

Window	Matching	Measured at
Material	Tolerance	Wavelength
	0.5.97	250
Optical Glass	0.5 %	350 nm
Special Optical Glass	1.0 %	320 nm
Spectrosil Quartz	1.5 %	200 nm
Infrasil Quartz	1.5 %	240 nm

'Z' Dimension for small volumes

The 'Z' dimension is the distance from the base of a cell to the center of the sample chamber window. The 'Z' dimension is very important for small volume cells of any design, where the sample compartment cross section dimension is very small. The correct 'Z' dimension should be added to the part number for small volume cells

'Z' Dimension	per Instrument
Manufacturer:	Z' Dimension:
Agilent [®]	15 mm
Beckman [®]	8.5 mm
Bio-Rad [®]	8.5 mm
Eppendorf [®]	8.5 mm
GBC®	15 mm
Hewlett Packard	⁰ 15 mm
Hitachi [®]	varies by instrument
Jasco [®]	11 mm
Ocean Optics [®]	15 mm
Perkin-Elmer [®]	15 mm
Pharmacia [®]	15 mm
Shimadzu®	15 mm
StellarNet [®]	15 mm
Thermo Spectron	ic [®] 8.5 and 15 mm
Turner [®]	8.5 mm
Varian [®]	20 mm



How to determine 'Z' Dimension:

1) Cut a piece of paper 12mm x 100mm

2) Punch a hole with a pen 15mm from one end and 8.5mm from the other end

3) Put your instrument in %T at about 535nm.

4) Place the paper in the cell holder and see which hole transmits light through the hole.

5) If neither transmits light, cut another piece of paper and try other dimensions from the end of the paper.



Contents:

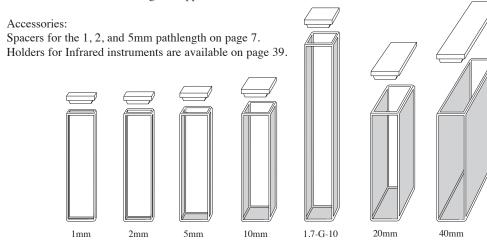
Spectrophotometer Cells

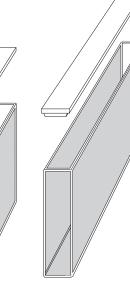
Spectro	photometer Cells	
•	Closed screw cap	12, 13
	Cylindrical	22 - 25
	Demountable, short path	14
	Demountable, flow	15
	Dual pathlength	30
	Flow cells	15 - 21
	Graded seal attached	35
	Low head space	11
	Micro volume	8, 9
	Mixing Cells	31, 37
	Semi-micro volume	6, 7
	Septum cap cells	12, 13
	Standard rectangular	4, 5
	Stirring cells	-, 3 37
	Sub-micro volume	10
	Tablet dissolution	17 - 19
	Tube attached to cells	35
		38
	Water jacket cells	30
Fluoron	neter Cells	
	Closed screw cap	31
	Dual pathlength	30
	Flow cells	32, 33
	Graded seal attached	35
	Micro volume	26, 27
	Micro, square	28
	Semi-micro volume	26, 27
	Septum cap cells	[′] 31
	Standard rectangular	26, 27
	Stirring cells	37
	Sub-micro volume	29
	Tandem or Divided	31
	Triangular	30
	Tube attached to cells	35
Special	Cells and Accessor	
	Cell adaptors 7, 14, 15, 24	
	Colorimeter cells	36
	Laser cells	34
	Magnetic Stirrer	37
	Microscope cells	16
Validati	on sets	
Vandati	Fluoresence reference set	33
		00

Standard Rectangular

Standard rectangular cells or Macro cells, Type 1, are the most common cells used in analytical chemistry. The exterior dimensions allow the cells to be used with virtually every spectrophotometer and photometer instrument currently in use.

These cells have an exterior height of 45mm, two clear windows and an open top. The walls of the cell and the bottom are smooth on the inside. On the outside, the light path windows are clear while the adjacent windows and the bottom are frosted or grey. Typically, windows are 1.25mm thick and each cell in this range is supplied with a PTFE cover.





50mm

100mm

Catalog	Path Length	E	xterior, m	m	Inter	ior, mm	Nominal	Polished	Price
Number	mm	Width	Length	Height	Width	Length	Vol. ml	Windows	per cell
Optical Glas	ss windows, Useabl	e range: 3	34 to 250	0 nm					
1-G-1	1	12.5	3.5	45	10	1	0.400	2	\$58.49
1-G-2	2	12.5	4.5	45	10	2	0.700	2	58.49
1-G-5	5	12.5	7.5	45	10	5	1.700	2	53.36
1-G-10	10	12.5	12.5	45	10	10	3.500	2	38.59
1.7-G-10	10	12.5	12.5	70	10	10	6.500	2	82.25
1-G-20	20	12.5	22.5	45	10	20	7.000	2	58.49
1-G-40	40	12.5	42.5	45	10	40	14.000	2	74.14
1-G-50	50	12.5	52.5	45	9.5	50	17.500	2	101.37
1-G-100	100	12.5	102.5	45	9	100	35.000	2	172.71
Special Opti	cal Glass windows,	, Useable	range: 32	0 to 2500 n	ım				
1-SOG-10	10	12.5	12.5	45	10	10	3.500	2	\$53.36
Spectrosil [®]	Far UV Quartz wit	ndows, Us	eable ran	ge: 170 to 2	2700 nm				
1-Q-1	~1	12.5	3.5	45	10	1	0.400	2	\$ 142.00
1-Q-2	2	12.5	4.5	45	10	2	0.700	2	142.00
1-Q-5	5	12.5	7.5	45	10	5	1.700	2	129.76
1-Q-10	10	12.5	12.5	45	10	10	3.500	2	84.00
1-Q-20	20	12.5	22.5	45	10	20	7.000	2	154.13
1-Q-40	40	12.5	42.5	45	10	40	14.00	2	208.59
1-Q-50	50	12.5	52.5	45	9.5	50	17.500	2	232.85
1-Q-100	100	12.5	102.5	45	9	100	35.000	2	376.01
Infrasil [®] or	equivalent Near In	nfrared O	uartz wind	lows, Used	able range: 2	220 to 3800 n	m		
1-I-1	1	12.5	3.5	45	10	1	0.400	2	\$ 161.08
1-I-2	2	12.5	4.5	45	10	2	0.700	2	161.08
1-I-5	5	12.5	7.5	45	10	5	1.700	2	149.50
1-I-10	10	12.5	12.5	45	10	10	3.500	2	129.76
1-I-20	20	12.5	22.5	45	10	20	7.000	2	184.84
1-I-40	40	12.5	42.5	45	10	40	14.00	2	261.35
1-I-50	50	12.5	52.5	45	9.5	50	17.500	2	292.00
1-I-100	100	12.5	102.5	45	9	100	35.000	2	428.76

4

Standard Rectangular with stopper

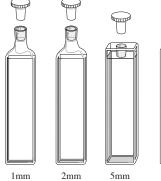
Type 21 cells are identical to Standard Rectangular or Macro cells listed on page 4, except that instead of having an open rectangular hole at the top, a block is fused to the top of the cell with a ground hole to receive a PTFE stopper. This provides a more suitable seal for volatile liquids.

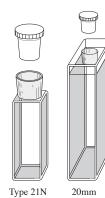
Cells with a path length of greater than 20mm are supplied with two stoppers and the height of the cell body is 48 mm with an overall height including the stopper of approximately 53mm.

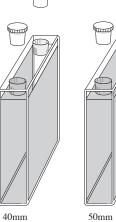
10mm

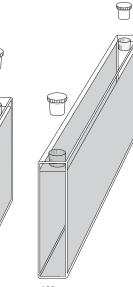
Accessories:

Spacers for the 1, 2, and 5mm pathlength on page 7. Holders for Infrared instruments are available on page 39.









10mm

.....

100mm

5

Catalog	Path Length		terior, m			or, mm	Nominal	Number	Polished	Price
Number	mm	Width	Length	Height	Width	Length	Vol. ml	of Stoppers	Windows	per cell
Optical Glass	s windows, Useable	e range: 3	34 to 250	0 nm						
21-G-1	1	12.5	3.5	55	10	1	0.400	1	2	\$ 118.19
21-G-2	2	12.5	4.5	55	10	2	0.700	1	2	118.19
21-G-5	5	12.5	7.5	48	10	5	1.700	1	2	93.82
21-G-10	10	12.5	12.5	48	10	10	3.500	1	2	82.30
21-G-20	20	12.5	22.5	48	10	20	7.000	1	2	106.06
21-G-40	40	12.5	42.5	48	10	40	14.00	2	2	137.32
21-G-50	50	12.5	52.5	48	9.5	50	17.500	2	2	149.50
21-G-100	100	12.5	102.5	48	9	100	35.000	2	2	285.11
Special Optic	al Glass windows,	Useable 1	ange: 32	0 to 2500 i	nm					
21-SOG-10	10	12.5	12.5	48	10	10	3.500	1	2	\$ 93.82
Spectrosil [®] 1	Far UV Quartz wir	idows, Us	eable ran	ge: 170 to	2700 nm					
21-Q-1	1	12.5	3.5	55	10	1	0.400	1	2	\$ 197.02
21-Q-2	2	12.5	4.5	55	10	2	0.700	1	2	197.02
21-Q-5	5	12.5	7.5	48	10	5	1.700	1	2	172.71
21-Q-10	10	12.5	12.5	48	10	10	3.500	1	2	142.00
21N-Q-10	10	12.5	12.5	44	10	10	3.000	1	2	172.71
21-Q-20	20	12.5	22.5	48	10	20	7.000	1	2	220.72
21-Q-40	40	12.5	42.5	48	10	40	14.00	2	2	297.23
21-Q-50	50	12.5	52.5	48	9.5	50	17.500	2	2	340.12
21-Q-100	100	12.5	102.5	48	9	100	35.000	2	2	595.57
Infrasil [®] or	equivalent Near In	ifrared Qi	iartz wind	lows, Use	able range: 2	220 to 3800	nm			
21-I-1	1	12.5	3.5	55	10	1	0.400	1	2	\$ 201.59
21-I-2	2	12.5	4.5	55	10	2	0.700	1	2	201.59
21-I-5	5	12.5	7.5	48	10	5	1.700	1	2	197.02
21-I-10	10	12.5	12.5	48	10	10	3.500	1	2	184.84
21-I-20	20	12.5	22.5	48	10	20	7.000	1	2	249.17
21-I-40	40	12.5	42.5	48	10	40	14.00	2	2	368.51
21-I-50	50	12.5	52.5	48	9.5	50	17.500	2	2	392.82
21-I-100	100	12.5	102.5	48	9	100	35.000	2	2	631.51

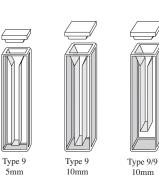
Semi-Micro

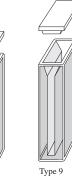
The purpose of Semi-Micro Type 9 cells is to reduce the sample volume necessary to make a measurement. The volume of a Semi-Micro cell is approximately 40% of an equivalent path length standard rectangular cell.

Semi-Micro cells are available with either clear walls parallel to the light beam or non transmitting self masking black walls which improve sensitivity by eliminating stray light from measurements. The interior sample compartment width of Semi-Micro cells is reduced to 4mm, therefore it is essential to determine that the light beam from the instrument passes centrally through the sample compartment. This is especially important for long path length cells. Both the Type 9 and Type 9B are supplied with a PTFE cover (not pictured with the Type 9B or 9B9).

Smaller sample volumes can be achieved by using cell Type 9/9 or 9B9 with a 9mm instead of a 3mm thick base. *Note: Cells with a 9mm base are not suitable for an instrument with an 8.5mm* 'Z' dimension.

Path Length





20mm

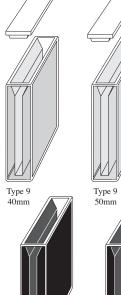
Type 9B

20mm

Nominal

Type 9B9

10mm



Type 9B

40mm

Polished



Price

Number	mm	Width	Length	Height	Width	Length	Vol. ml	Windows	per cell
Special Optical Glass windows, Useable range: 320 to 2500 nm Clear Walls									Clear Walls
9-SOG-10	10	12.5	12.5	45	4	10	1.400	2	77.62
Spectrosil [®] Fai	· UV Ouartz, w	vindows, Us	eable ran	ge: 170 to	2700 nm				
9-Q-5	~5	12.5	7.5	45	4	5	0.700	2	\$ 184.84
9-Q-10	10	12.5	12.5	45	4	10	1.400	2	149.50
9/9-Q-10	10	12.5	12.5	45	4	10	1.160	2	184.84
9-Q-20	20	12.5	22.5	45	4	20	2.800	2	225.41
9-Q-40	40	12.5	42.5	45	4	40	5.600	2	273.48
9-Q-50	50	12.5	52.5	45	4	50	7.000	2	297.23
Spectrosil [®] Fa	r UV Quartz	windows, U	seable rai	nge: 170 to	2700 nm				
9B-Q-5	5	12.5	7.5	45	4	5	0.700	2	\$ 293.25
9B-Q-10	10	12.5	12.5	45	4	10	1.400	2	239.50
9B9-Q-10	10	12.5	12.5	45	4	10	1.160	2	305.73
9B-Q-20	20	12.5	22.5	45	4	20	2.800	2	362.31
9B-Q-40	40	12.5	42.5	45	4	40	5.600	2	477.30
9B-Q-50	50	12.5	52.5	45	4	50	7.000	2	595.35

Type 9B

5mm

Exterior, mm

Type 9B

10mm

Interior, mm

Starna Cells, Inc (800) 228-4482



Catalog

Semi-Micro with stopper

Similar in all respects to the Type 9 Semi-Micro cells, with the exception that these cells are supplied with a PTFE stopper, or stoppers as pictured, to fit in a ground fitting to reduce evaporation of volatile samples (The Type 29B comes with stoppers even though the stoppers are not pictured). The Type 29 and Type 29B cells have an external height of 48 mm plus stopper.

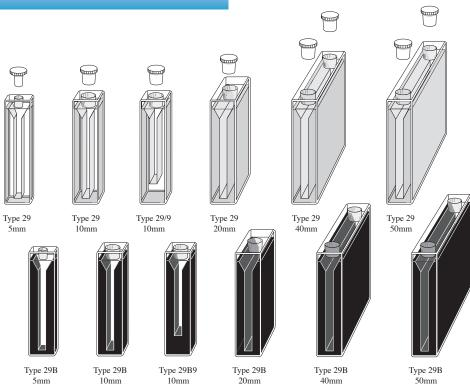
Smaller sample volumes can be achieved by using cell Type 29/9 or 29B9 with a 9mm instead of a 3mm thick base.

Note: Cells with a 9mm base are not suitable for an instrument with an 8.5mm 'Z' dimension.

Short Pathlength Spacers

Black anodized aluminum spacers are available in
three sizes for use with 1, 2, and 5mm path length
cells, supporting them in a normal 12.5 x 12.5mm
holder where there is no cell holder path length
adjustment facility.Cat. NoDescriptionPrice, each

SPA-1for 1mm path length cells\$ 68.36SPA-2for 2mm path length cells68.36SPA-5for 5mm path length cells68.36



Catalog Number	Path Length mm		xterior, n Length		Interi Width	ior, mm Length	Nominal Vol. ml	Polished Windows	Price per cell
Special Optical Glass windows, Useable range: 320 to 2500 nm Cl									
29-SOG-10	10	12.5	12.5	48	4	10	1.400	2	137.32
Spectrosil [®]	Far UV Quartz win	idows. Us	seable ran	ge: 170 to	2700 nm				
29-Q-5	5	12.5	7.5	48	4	5	0.700	2	\$ 220.72
29-0-10	10	12.5	12.5	48	4	10	1.400	2	197.02
29/9-Q-10	10	12.5	12.5	48	4	10	1.160	2	249.17
29-0-20	20	12.5	22.5	48	4	20	2.800	2	316.31
29-Q-40	40	12.5	42.5	48	4	40	5.600	2	376.06
29-Q-50	50	12.5	52.5	48	4	50	7.000	2	416.58
Spectrosil [®]	Far UV Quartz win	idows.Us	seable ran	ge: 170 to	2700 nm				
29B-Q-5	5	12.5	7.5	48	4	5	0.700	2	\$ 386.75
29B-Q-10	10	12.5	12.5	48	4	10	1.400	2	312.87
29B9-Q-10	10	12.5	12.5	48	4	10	1.160	2	362.31
29B-Q-20	20	12.5	22.5	48	4	20	2.800	2	472.54
29B-Q-40	40	12.5	42.5	48	4	40	5.600	2	595.35
29B-Q-50	50	12.5	52.5	48	4	50	7.000	2	698.43

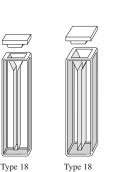
Micro Cells

Micro cells, Type 18, with a 2mm internal width are for use with sample volumes smaller than the standard rectangular or Semi-Micro cells. The nominal working volume of this range represents only 20% of the standard rectangular cells Type 1 with the same path length.

Micro cells are available with either clear walls or black walls which are opaque and improve sensitivity. The cells have an exterior height of 45mm. Each cell has an open top and is supplied with a PTFE cover (not pictured with the Type 18B or 18B9).

Smaller sample volumes can be achieved by using cell Type 18/9 or 18B9 with a 9mm instead of a 3mm thick base.

Note: Cells with a 9mm base are not suitable for instruments with an 8.5mm 'Z' dimension.



10mm

Type 18B

10mm

10mm

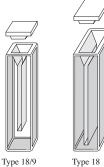
Type 18B9

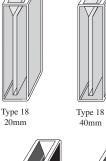
10mm

5mm

Type 18B

5mm



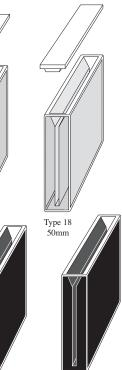


Type 18B

20mm

Type 18B

40mm



Type 18B

50mm

Catalog Number	Path Length mm		xterior, n Length		Interi Width	or, mm Length	Nominal Vol. ml	Polished Windows	Price per cell
Special Optical Glass windows, Useable range: 320 to 2500 nm Clea									
18-SOG-10	10	12.5	12.5	45	2	10	0.700	2	89.19
Spectrosil [®] 1	Far UV Quartz win	idows, Us	eable ran	ge: 170 to	2700 nm				
18-Q-5	5	12.5	7.5	45	2	5	0.350	2	\$ 184.84
18-Q-10	10	12.5	12.5	45	2	10	0.700	2	161.08
18/9-Q-10	10	12.5	12.5	45	2	10	0.580	2	197.02
18-Q-20	20	12.5	22.5	45	2	20	1.400	2	213.22
18-Q-40	40	12.5	42.5	45	2	40	2.800	2	268.90
18-Q-50	50	12.5	52.5	45	2	50	3.500	2	292.05
Spectrosil [®] 1	Far UV Quartz win	idows, Us	eable ran	ge: 170 to	2700 nm				
18B-Q-5	5	12.5	7.5	45	2	5	0.350	2	\$ 325.34
18B-Q-10	10	12.5	12.5	45	2	10	0.700	2	268.81
18B9-Q-10	10	12.5	12.5	45	2	10	0.580	2	305.73
18B-Q-20	20	12.5	22.5	45	2	20	1.400	2	386.75
18B-Q-40	40	12.5	42.5	45	2	40	2.800	2	522.04
18B-Q-50	50	12.5	52.5	45	2	50	3.500	2	730.64

Starna Cells, Inc (800) 228-4482



Micro Cells with stopper

Type 28 cells are identical to Type 18 Micro cells, except these cells are supplied with a PTFE stopper, or stoppers as pictured, to fit in a ground cone to reduce evaporation of volatile samples (The Type 28B comes with stoppers even though the stoppers are not pictured). The external height is 48mm plus the stopper. Micro cells are available with either clear walls which will transmit energy or opaque black walls for improved sensitivity. Alignment of Micro cells in instrument cell holders is critical.

Smaller sample volumes can be achieved by using cell Type 28/9 or 28B9 with a 9mm instead of a 3mm thick base.

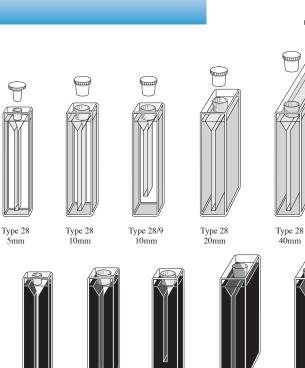
Note: Cells with a 9mm base are not suitable for instruments with an 8.5mm 'Z' *dimension.*

Short Pathlength Spacers

Black anodized aluminum spacers are available in
three sizes for use with 1, 2, and 5mm path length
cells, supporting them in a normal 12.5 x 12.5mm
holder where there is no cell holder path length
adjustment facility.Cat. NoDescriptionPrice, each

SPA-1for 1mm path length cells\$ 68.36SPA-2for 2mm path length cells68.36SPA-5for 5mm path length cells68.36

no cell holder path length n **Price, each** th length cells \$68.36 th length cells 68.36 th length cells 68.36



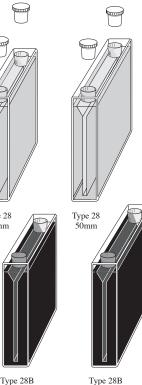
Type 28B9

10mm

Type 28B

20mm

40mm



50mm

Catalog	Path Length	E	xterior, n	ım	Interi	or, mm	Nominal	Polished	Price
Number	mm	Width	Length	Height	Width	Length	Vol. ml	Windows	per cell
Spectrosil [®]	Far UV Quartz win	dows, Us	eable ran	ge: 170 to	2700 nm				
28-Q-5	5	12.5	7.5	48	2	5	0.350	2	\$ 256.66
28-Q-10	10	12.5	12.5	48	2	10	0.700	2	208.59
28/9-Q-10	10	12.5	12.5	48	2	10	0.580	2	237.59
28-Q-20	20	12.5	22.5	48	2	20	1.400	2	316.31
28-Q-40	40	12.5	42.5	48	2	40	2.800	2	392.82
28-Q-50	50	12.5	52.5	48	2	50	3.500	2	423.58
Spectrosil [®]	Far UV Quartz win	dows, Us	eable ran	ge: 170 to	2700 nm				
28B-Q-5	5	12.5	7.5	48	2	5	0.350	2	\$ 435.68
28B-Q-10	10	12.5	12.5	48	2	10	0.700	2	354.55
28B9-Q-10	10	12.5	12.5	48	2	10	0.580	2	404.04
28B-Q-20	20	12.5	22.5	48	2	20	1.400	2	538.70
28B-Q-40	40	12.5	42.5	48	2	40	2.800	2	747.31
28B-Q-50	50	12.5	52.5	48	2	50	3.500	2	816.48

Type 28B

10mm

Type 28B

5 mm



Sub-Micro Cells

Sub-Micro cells retain the exterior dimensions of a standard cell and are designed for the measurement of very small samples, with volumes ranging from 10μ l to 160μ l. The entrance to the sample compartment is hemispherical, being designed without sharp corners to eliminate potential loss of sample due to capillary action.

The amount of sample required to fill the sample chamber is reduced to an absolute minimum, typically fifteen to twenty per cent greater than the absolute sample chamber volume.

The sample compartment in the Sub-Micro range of cells optimizes the alignment of the sample for maximum sensitivity in the spectrophotometer. The sample is easily inserted into and retrieved from the cell, by careful use of a pipette. The correct 'Z' dimension needs to be selected for this range, typically 8.5 or 15mm.

Cells are supplied with a PTFE cover and a tight sealing polyethylene cap.

'Z' Dimension	per Instrument
Manufacturer:	'Z' Dimension:
Agilent®	varies by instrument
Beckman ^(R)	8.5 mm
Bio-Rad [®]	8.5 mm
Eppendorf [®]	8.5 mm
GBC [®]	15 mm
Hewlett Packard®) 15 mm
Hitachi [®]	varies by instrument
Jasco [®]	12 mm
Ocean Optics [®]	15 mm
Perkin-Elmer [®]	15 mm
Pharmacia [®]	15 mm
Shimadzu®	15 mm
StellarNet [®]	15 mm
Thermo Spectroni	$c^{(\mathbb{R})}$ 8.5 and 15 mm
Turner [®]	8.5 mm
Varian [®]	20 mm



Catalog	Path Length	h E	xterior, r	nm	Sample	e Chamb	er, mm	'Z' Dim.	Nominal	Polished	Price
Number	mm	Width	Length	Height	Width	Length	Height	mm	Vol. ml	Windows	per cell
Spectrosil [®] Fa	r UV Quartz	windows	, Useable	range: 1	70 to 270	0 nm				Sub-Micro,	Open Top
16.10-Q-10/Z8.5	10	12.5	12.5	45	1	10	1	8.5	0.010	2	\$ 416.58
16.10-Q-10/Z15	10	12.5	12.5	45	1	10	1	15	0.010	2	416.58
16.10-Q-10/Z20	10	12.5	12.5	45	1	10	1	20	0.010	2	416.58
16.40-Q-10/Z8.5	10	12.5	12.5	45	2	10	2	8.5	0.040	2	332.51
16.40-Q-10/Z15	10	12.5	12.5	45	2	10	2	15	0.040	2	332.51
16.40-Q-10/Z20	10	12.5	12.5	45	2	10	2	20	0.040	2	332.51
16.50-Q-10/Z8.5	10	12.5	12.5	45	2	10	2.5	8.5	0.050	2	332.51
16.50-Q-10/Z15	10	12.5	12.5	45	2	10	2.5	15	0.050	2	332.51
16.50-Q-10/Z20	10	12.5	12.5	45	2	10	2.5	20	0.050	2	332.51
16.100-Q-10/Z8.	5 10	12.5	12.5	45	2	10	5	8.5	0.100	2	332.51
16.100-Q-10/Z15	5 10	12.5	12.5	45	2	10	5	15	0.100	2	332.51
16.100-Q-10/Z20	10	12.5	12.5	45	2	10	5	20	0.100	2	332.51
16.160-Q-10/Z8.	5 10	12.5	12.5	45	2	10	8	8.5	0.160	2	332.51
16.160-Q-10/Z15	5 10	12.5	12.5	45	2	10	8	15	0.160	2	332.51
16.160-Q-10/Z20	10	12.5	12.5	45	2	10	8	20	0.160	2	332.51



Low Head Space Cells, Thermal Melt

Low head space Sub-Micro cells are designed for thermal melt. The low head space cells hold volumes ranging from 10μ l to 160μ l while retaining standard exterior dimensions. The entrance to the sample compartment is hemispherical, being designed without sharp corners to eliminate potential loss of sample due to capillary action.


Cells are supplied with a special PTFE stopper. The liquid tight stopper reduces the volume of air by 95% over the volume of the sub-micro cells on the previous page.

The sample compartment in the Sub-Micro range of cells optimizes the alignment of the sample for maximum sensitivity in the spectrophotometer. The sample is easily inserted into and retrieved from the cell, by careful use of a pipette. The correct 'Z' dimension needs to be selected for this range, typically 8.5, 15 or 20mm.

The amount of sample required to fill the sample chamber is reduced to an absolute minimum, typically fifteen to twenty per cent greater than the absolute sample chamber volume.







26.10LHS-Q-10/Z20

26.40LHS-Q-10/Z20

26.50LHS-Q-10/Z20

26.100LHS-Q-10/Z20



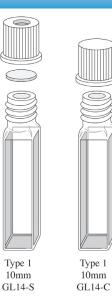
Catalog Patl Number	h Lengt		terior, n Length		1	e Chambe Length	/	'Z' Dim	Nominal Vol. ml	Polished Windows	Price per cell
	mm		0	0		0	meight	mm	voi. IIII	windows	per cen
Spectrosil [®] Far UV	Quartz	windows	, Useable	e range: 1	70 to 27	00 nm			Ult	ra-Micro, Pi _l	oette filling
26.10LHS-Q-10/Z8.5	10	12.5	12.5	45	1	10	1	8.5	0.010	2	\$ 644.41
26.10LHS-Q-10/Z15	10	12.5	12.5	45	1	10	1	15	0.010	2	644.41
26.10LHS-Q-10/Z20	10	12.5	12.5	45	1	10	1	20	0.010	2	644.41
26.40LHS-Q-10/Z8.5	10	12.5	12.5	45	2	10	2	8.5	0.040	2	548.05
26.40LHS-Q-10/Z15	10	12.5	12.5	45	2	10	2	15	0.040	2	548.05
26.40LHS-Q-10/Z20	10	12.5	12.5	45	2	10	2	20	0.040	2	548.05
26.50LHS-Q-10/Z8.5	10	12.5	12.5	45	2	10	2.5	8.5	0.050	2	548.05
26.50LHS-Q-10/Z15	10	12.5	12.5	45	2	10	2.5	15	0.050	2	548.05
26.50LHS-Q-10/Z20	10	12.5	12.5	45	2	10	2.5	20	0.050	2	548.05
26.100LHS-Q-10/Z8.5	10	12.5	12.5	45	2	10	5	8.5	0.100	2	548.05
26.100LHS-Q-10/Z15	10	12.5	12.5	45	2	10	5	15	0.100	2	548.05
26.100LHS-Q-10/Z20	10	12.5	12.5	45	2	10	5	20	0.100	2	548.05
26.160LHS-Q-10/Z8.5	10	12.5	12.5	45	2	10	8	8.5	0.160	2	548.05
26.160LHS-Q-10/Z15	10	12.5	12.5	45	2	10	8	15	0.160	2	548.05
26.160LHS-Q-10/Z20	10	12.5	12.5	45	2	10	8	20	0.160	2	548.05

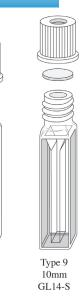
www.starnacells.com

11

Screw Cap Cells, Closed and Septum - GL14

Cell types with suffix **GL14** are able to be used under anaerobic conditions. Cells designated with **GL14** have a standard GL14 threaded top and cap which can be either a septum cap GL14-**S** or a plain closed cap GL14-**C**. Each cap contains a silicon seal to give you an air tight fit. The external diameter of the cap along the bottom rim is close to 20mm.









10mm GL14-C

Type 18

10mm

GL14-S

GL14 Caps, Closed & Septum

Additional screw caps to fit GL14 threaded cells are available as either the closed cap or septum seal cap.

Cat. No	Description	Price, each
GL14-C	Closed cap	\$ 5.79
GL14-S	Septum seal cap	5.79
GL14/SI	Septum Insert	2.32



Catalog	Р	ath Length	Ex	terior, i	mm	Interi	o r, mm	Nominal	Polished	Price
Number	Description	mm	Width	Length	Height	Width	Length	Vol. ml	Windows	per cell
Screw Cap Cells with Closed Cap:										
Special Optical Gla	ss windows, Useable ro	ange: 320 to	o 2500 i	ım						
1-SOG-10-GL14-C	Closed Cap, Standard	10	12.5	12.5	68	10	10	3.500	2	\$ 184.84
Spectrosil [®] Far UV	VQuartz windows, Use	able range:	170 to	2700 nn	n					
1-Q-10-GL14-C	Closed Cap, Standard	10	12.5	12.5	68	10	10	3.500	2	\$ 208.59
9-Q-10-GL14-C	Closed Cap, Semi-Mic	ro 10	12.5	12.5	68	4	10	1.400	2	292.00
18-Q-10-GL14-C	Micro	10	12.5	12.5	68	2	10	0.700	2	327.94
Screw Cap Cells	with Septum Caps	s:								
Special Optical Gla	ss windows, Useable ro	ange: 320 to	o 2500 i	ım						
1-SOG-10-GL14-S	Septum Cap, Standard		12.5	12.5	68	10	10	3.500	2	\$ 184.84
Spectrosil [®] Far UV Quartz windows, Useable range: 170 to 2700 nm										
1-Q-10-GL14-S	Septum Cap, Standard	10	12.5	12.5	68	10	10	3.500	2	\$ 208.59
9-Q-10-GL14-S	Septum Cap, Semi-Mic	cro 10	12.5	12.5	68	4	10	1.400	2	292.00
18-Q-10-GL14-S	Septum Cap, Micro	10	12.5	12.5	68	2	10	0.700	2	327.94

Screw Cap Cells, Closed and Septum - GL14

Cell types with suffix **GL14** are able to be used under anaerobic conditions. Cells designated with **GL14** have a standard GL14 threaded top and cap which can be either a septum cap GL14-**S** or a plain closed cap GL14-**C**. Each cap contains a silicon seal to give you an air tight fit.

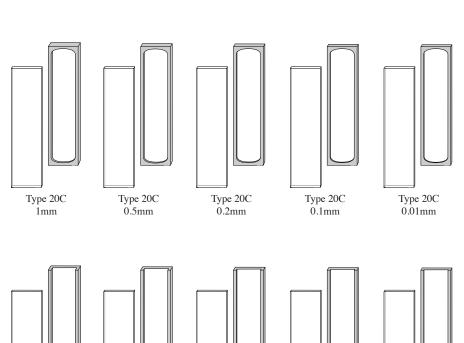
The black walled versions of these cells provide improved sensitivity as the cell insures that all the light that strikes your instrument's photo detector has traveled through your sample.

	your sample.						Y			
	Screw caps to either closed of Cat. No GL14-C GL14-S	ps, Closed of fit GL14 thread ap or septum se Description Closed cap Septum sea Septum Ins	led cells. al cap. n l cap			Type 9B	Type		e 18B Tyj	2 J
	GL14/SI	Septum Ins	ert	2.32		10mm GL14-S	10m GL14	m 10	mm 10	0mm 14-C
Catalog Number	Description	Path Length mm		xterior, m Length H			or, mm Length	Nominal Vol. ml	Polished Windows	Price per cel
	Cells with Closed Ca									
pectrosil [®] Fa B-Q-10-GL14-	tr UV Quartz windows, U C Semi-Micro, Black		: 170 to 12.5	2700 nm 12.5	68	4	10	1.400	2	399.2
8B-Q-10-GL14- 8B-Q-10-GL14		10 10 10	12.5	12.5	68	4	10	0.700	2 2	399.2 448.1
			12.J	12.J	00	2	10	0.700	2	440.
	Cells with Septum Ca		. 170 /	2700						
pectrosil [®] Fc B-Q-10-GL14-	tr UV Quartz windows , U S Semi-Micro, Black		12.5 170 to	2700 nm 12.5	68	4	10	1.400	2	399.
B-Q-10-GL14-		10 10	12.5	12.5	68	4	10	0.700	2 2	
nall ST cap ha	suffix ST are able to be use ve threaded top and cap whi	d under anaerol ch can be either	bic cond	n cap, ST -S	s desig or a p	nated with lain closed				
nall ST cap ha ap, ST-C. Eac		d under anaero ch can be either al to give you	bic cond	itions. Cells n cap, ST -S	s desig or a p	nated with lain closed				
mall ST cap ha ap, ST-C. Ead iameter) do not Small Additonal as either t Cat. No ST-C ST-S	ve threaded top and cap whi ch cap contains a silicon sea extend beyond the perimete Screw Caps, Closed I screw caps to fit ST threade the closed cap or septum seal Description Closed cap Septum seal cap	d under anaerol ch can be either al to give you er of the cell. & Septum ed cells are avai cap. Price, each \$ 26.20 31.31	bic cond · a septur an air tiş lable	itions. Cells n cap, ST -S	s desig or a p s ST ca	nated with lain closed		Type	n 10	ype 1 Domm
mall ST cap ha ap, ST-C. Ead iameter) do not Small Additonal as either t Cat. No ST-C ST-S ST-SI	ve threaded top and cap whi ch cap contains a silicon sea extend beyond the perimete Screw Caps, Closed I screw caps to fit ST threade the closed cap or septum seal Description Closed cap	d under anaerol ch can be either al to give you er of the cell. & Septum ed cells are avai cap. Price, each \$ 26.20 31.31 23.15	bic cond • a septur an air tiş lable	itions. Cells n cap, ST- S ght fit. The ST-S nall Septum Cap	s desig or a p e ST ca	nated with lain closed ps (12mm ST-C mall Solid Cap		10mm ST-S	n 10 S	Omm ST-C
mall ST cap ha ap, ST-C. Ead iameter) do not Small Additonal as either t Cat. No ST-C ST-S ST-SI Catalog	ve threaded top and cap whi ch cap contains a silicon ser extend beyond the perimete Screw Caps, Closed I screw caps to fit ST threade the closed cap or septum seal Description Closed cap Septum seal cap Septum Insert, pack of 10	d under anaerol ch can be either al to give you er of the cell. & Septum ed cells are avai cap. Price, each \$ 26.20 31.31 23.15 Path Length	bic cond • a septur an air tiş lable sn	itions. Cells n cap, ST- S ght fit. The ST-S nall Septum Cap	s desig or a p o ST ca s	nated with lain closed ps (12mm ST-C mall Solid Cap		10mm ST-S Nominal	Polished	Dmm T-C Price
nall ST cap ha ap, ST-C. Ead ameter) do not Small Additonal as either t Cat. No ST-C ST-S ST-SI Catalog Number	ve threaded top and cap whi ch cap contains a silicon ser extend beyond the perimeter Screw Caps, Closed I screw caps to fit ST threade the closed cap or septum seal Description Closed cap Septum seal cap Septum Insert, pack of 10 Description	d under anaerol ch can be either al to give you er of the cell. & Septum ed cells are avai cap. Price, each \$ 26.20 31.31 23.15 Path Length mm	bic cond • a septur an air tiş lable sn	itions. Cells n cap, ST- S ght fit. The ST-S nall Septum Cap	s desig or a p o ST ca s	nated with lain closed ps (12mm ST-C mall Solid Cap	or, mm Length	10mm ST-S	n 10 S	Dmm T-C Price
nall ST cap ha ap, ST-C. Ead iameter) do not Small Additonal as either t Cat. No ST-C ST-S ST-SI Catalog Number Crew Cap (pectrosil [®] Fo	ve threaded top and cap whi ch cap contains a silicon ser extend beyond the perimete Screw Caps, Closed I screw caps to fit ST threade the closed cap or septum seal Description Closed cap Septum seal cap Septum Insert, pack of 10	d under anaerol ch can be either al to give you er of the cell. & Septum ed cells are avai cap. Price, each \$ 26.20 31.31 23.15 Path Length mm	bic cond : a septur an air tig lable Sn Sn E Width	itions. Cells n cap, ST- S ght fit. The ST-S nall Septum Cap Xterior, mi Length H	s desig or a p o ST ca s	nated with lain closed ps (12mm ST-C mall Solid Cap		10mm ST-S Nominal	Polished	T-C Price per ce
mall ST cap ha ap, ST-C. Ead iameter) do not Small Additonal as either t Cat. No ST-C ST-S ST-SI Catalog Number Ccrew Cap (pectrosil [®] Fo -Q-10-ST-C	ve threaded top and cap whi ch cap contains a silicon sea extend beyond the perimeter Screw Caps, Closed I screw caps to fit ST threade the closed cap or septum seal Description Closed cap Septum seal cap Septum Insert, pack of 10 Description Cells with Closed Cap ar UV Quartz windows, U	d under anaerol ch can be either al to give you er of the cell. & Septum ed cells are avai cap. Price, each \$ 26.20 31.31 23.15 Path Length mm p: Useable range 10	bic cond a septur an air tiş lable sn E : Width <i>: 170 to</i> 12.5	itions. Cells n cap, ST-S ght fit. The ST-S nall Septum Cap xterior, mi Length H 2700 nm 12.5	s desig or a p s ST ca s s m [eight	nated with lain closed ps (12mm ST-C mall Solid Cap Interic Width	Length	10mm ST-S Nominal Vol. ml	Polished Windows	Price Per ce 297.2
mall ST cap ha ap, ST-C. Eac iameter) do not Small Additonal as either t Cat. No ST-C ST-S ST-SI Catalog Number Crew Cap (pectrosil [®] Fo Catalog Catalog	ve threaded top and cap whi ch cap contains a silicon ser- extend beyond the perimeter Screw Caps, Closed I screw caps to fit ST threade the closed cap or septum seal Description Closed cap Septum seal cap Septum Insert, pack of 10 Description Cells with Closed Cap To Closed Cap, Small Closed Cap, Small Cells with Septum Ca r UV Quartz windows, U Septum Cap, Small	d under anaerol ch can be either al to give you er of the cell. & Septum ed cells are avai cap. Price, each \$ 26.20 31.31 23.15 Path Length mm p: Jseable range. 10	bic cond a septur an air tig lable Su X Width <i>: 170 to</i> 12.5 <i>: 170 to</i> 12.5	itions. Cells n cap, ST-S ght fit. The ST-S nall Septum Cap xterior, mi Length H 2700 nm 12.5	s desig or a p s ST ca s s m leight 58	nated with lain closed ps (12mm ST-C mail Solid Cap Interio Width	Length 10	I0mm ST-S Nominal Vol. ml 3.500	Polished Windows	0mm 6T-C

Short Path Length, Demountable

The Type 20 cell is designed for use in applications where a short path length and large window surface area is needed. This cell design is especially useful for opaque or viscose solutions. The cell consists of one fully fused component combining one window and the sides of the cell which forms the path length. The other window is separate and the cell can therefore be taken apart for cleaning. The cell wall and the removable window are polished so flat that the two will form a seal when placed in contact. Viscous and aqueous samples will allow the best seal to be formed, organic solvents will creep into the seal area for a less reliable seal.

Type 20/O is open at one end similar to a Standard cell, unlike the Type 20/C which is completely enclosed when the window is in place. It is recommended that the cell holder Type CH-2049, shown below, is used with these cells to keep the cell together while standing in the instrument cell holder.



Type 20O

0.2mm

Type 20O

0.1mm

Type 20O

0.01mm

Cell Holder

This cell holder is designed to lightly clamp the type 20 cells in a vertical orientation for use in a standard instrument cell holder. Exterior dimensions are 12.5 x 12.5 x 52mm. The base is 9mm thick. This cell holder works with cells having a 2mm pathlength or less.



Type 20O

1mm

Type 20O

0.5mm

Cat. NoDescriptionPrice, eachCH-2049Cell holder\$ 93.82

Catalog Number	Path Length mm		terior, n Length	nm Height	-	Chamb Length	· · ·	Nominal Vol ml	Polished Windows	Price per cell
Spectrosil [®] F	ar UV Quartz v	vindows,	, Useable	e range: 1	70 to 2700 nm	n				Open Top
20/O-Q-0.01	0.01	12.5	2.5	45	10	0.01	40	0.004	2	\$ 340.12
20/O-Q-0.1	0.1	12.5	2.6	45	10	0.1	40	0.040	2	225.46
20/O-Q-0.2	0.2	12.5	2.7	45	10	0.2	40	0.080	2	225.46
20/O-Q-0.5	0.5	12.5	3	45	10	0.5	40	0.190	2	225.46
20/O-Q-1	1	12.5	3.5	45	10	1	40	0.390	2	208.59
									Closed	Both Ends
20/C-Q-0.01	0.01	12.5	2.5	45	8	0.01	40	0.003	2	\$ 340.12
20/C-Q-0.1	0.1	12.5	2.6	45	8	0.1	40	0.030	2	232.85
20/C-Q-0.2	0.2	12.5	2.7	45	8	0.2	40	0.060	2	232.85
20/C-Q-0.5	0.5	12.5	3	45	8	0.5	40	0.150	2	232.85
20/C-Q-1	1	12.5	3.5	45	8	1	40	0.310	2	208.59

14

Short Path Length, Flow Cells

Cell Types 48 and 49 are designed for use in various applications where a flow cell with a small path length and a large window surface area is needed. Flow tubes are fused to the front window of the cell, in the case of Type 49, the removable window. The cells will fit any spectrophotometer which can accommodate a normal cell with a 40mm path length. This allows introduction of the inlet/outlet tubes parallel to the light beam. The Type 48 is a fully fused cell.

The demountable cells Type 49, with removable window, must be held together when being used. Cell holder Type CH-2049, shown below, is designed for this purpose. These cells may be taken apart for easy cleaning. This cell design is especially useful for opaque or viscose solutions. The cell consists of one fully fused component combining one window and the sides of the cell which forms the path length. The other window is separate and the cell can therefore be taken apart for cleaning. The cell wall and the removable window are polished so flat that the two will form a seal when placed in contact. Viscous and aqueous samples will allow the best seal to be formed, organic solvents will creep into the seal area for a less reliable seal.

Cell Holder

This cell holder is designed to lightly clamp the type 20 cells in a vertical orientation for use in a standard instrument cell holder. Exterior dimensions are 12.5 x 12.5 x 52mm. The base is 9mm thick. This cell holder works with cells having a 2mm pathlength or less.



Description Price, each Cat. No **CH-2049** Cell holder \$ 93.82

Type 48 Side View X-Section						
	Type 48 5mm	Type 48 2mm	Type 48 1mm	Type 48 0.5mm	Type 48 0.2mm	Type 48 0.1mm
Type 49 Side View X-Section	Type 49 5mm		ype 49 2mm	Type 49 Imm		Fype 49 0.5mm
	Flow	cell Tubulat	tion dimens <i>ID</i>	sions: <i>Length</i>		

2.0mm

16mm

4.2mm

Catalog Number	Path Length mm		xterior, 1 Length	nm Height	1		ber, mm Height	Volume in ml	Polished Windows	Price per cell
Spectrosil [®]	Far UV Quartz v	vindows	, Useabl	e range: 1	70 to 2700 nm	n				
48-Q-0.1	0.1	12.5	2.6	45	8	0.1	40	0.030	2	\$ 320.94
48-Q-0.2	0.2	12.5	2.7	45	8	0.2	40	0.060	2	320.94
48-Q-0.5	0.5	12.5	3	45	8	0.5	40	0.150	2	320.94
48-Q-1	1	12.5	3.5	45	8	1	40	0.300	2	309.36
48-Q-2	2	12.5	4.5	45	8	2	40	0.600	2	309.36
48-Q-5	5	12.5	7.5	45	8	5	40	1.560	2	320.94
Spectrosil [®]	Far UV Quartz v	vindows	, Useabl	e range: 1	70 to 2700 nm	n				
49-Q-0.1	0.1	12.5	2.6	45	8	0.1	40	0.030	2	\$ 320.94
49-Q-0.2	0.2	12.5	2.7	45	8	0.2	40	0.060	2	320.94
49-Q-0.5	0.5	12.5	3	45	8	0.5	40	0.150	2	320.94
49-Q-1	1	12.5	3.5	45	8	1	40	0.300	2	309.36
49-Q-2	2	12.5	4.5	45	8	2	40	0.600	2	309.36
49-Q-5	5	12.5	7.5	45	8	5	40	1.560	2	320.94

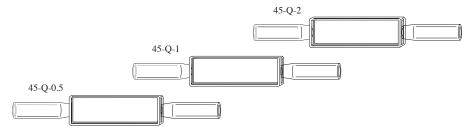
www.starnacells.com

15

Flow Cells, In-Line or Microscope Analysis

The type 45 flow cells provide a large surface to view materials as they flow through the chamber. The thin dimension (3 to 4.5mm external thickness) makes this cell ideal for use with most microscopes.

The inlet/outlet tube dimensions are 25mm long: Up to 2mm pathlength: 2mm ID, 4mm OD 5mm pathlength: 5mm ID, 7mm OD



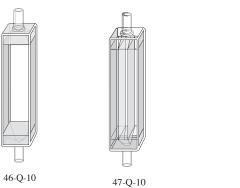
Catalog	Path Length	Ex	terior, r	nm	Interi	ior, mm	Nominal	Polished	Price
Number	mm	Width	Length	Height	Width	Length	Vol. ml	Windows	per cell
Spectrosil [®]	Far UV Quartz win	dows, Use	eable rai	nge: 170 to 2	2700 nm				
45-Q-0.5	0.5	12.5	3.0	40 + tubes	10	0.5	0.225	2	\$ 440.34
45-Q-1	1	12.5	3.5	40 + tubes	10	1	0.450	2	363.82
45-Q-2	2	12.5	4.5	40 + tubes	10	2	0.900	2	340.12

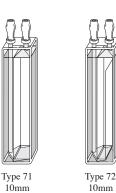
Flow Cells, Standard & Semi-Micro

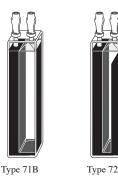
Type 71 Standard, and 72 Semi-Microseries flow cells are suitable for use with instruments which have either 8.5 or 15 mm 'Z' dimensions, where the volume of the sample available is not a critical factor.

Type 46 Standard and 47 Semi-Micro are for in-line continuous flow type applications. Samples normally flow from the bottom to the top.

Flow cell Tubulation dimensions:							
OD	ID	Length					
3.5mm	2.2mm	10mm					







10mm

Type 72B 10mm

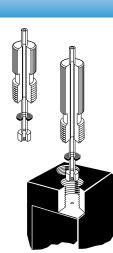
Catalog	Path Length	Ex	xterior, n	ım	Sample	e Chamb	er, mm	'Z' Dim	Nominal	Polished	Price
Number	mm	Width	Length	Height	Width	Length	Height	mm	Vol ml	Windows	per cell
Spectrosil [®] H	Far UV Quartz v	vindows	, Useable	e range: 1	70 to 270	0 nmSta	ndard in-	Line			
46-Q-10 Semi-Micr	10 ro in-Line	12.5	12.5	45	10	10	40	fits all	4.000	2	\$ 280.37
47-Q-10	10	12.5	12.5	45	4	10	40	fits all	1.600	2	\$ 447.28
Catalog	Path Length	Ex	terior, n	ım	Sample	Chamb	er, mm	'Z' Dim	Nominal	Polished	Price
NT I		****	T (1	TT • 1 4	****	T (1	TT • 14		X7 1 1	****	
Number	mm	Width	Length	Height	Width	Length	Height	mm	Vol. ml	Windows	per cell
	mm Far UV Quartz v		0	U		0	Height	mm	Vol. ml		per cell ear Walls
			0	U		0	40	fits all	Vol. ml 3.000		
Spectrosil [®] I	Far UV Quartz v	vindows	, Useable	e range: 1		0 nm	0				ear Walls
Spectrosil [®] I 71-Q-10	Far UV Quartz v 10	vindows 12.5	, Useable 12.5	e range: 1 48	70 to 270 7	0 nm 10	40	fits all	3.000 1.800		ear Walls \$ 476.17 476.17
Spectrosil [®] I 71-Q-10	Far UV Quartz v 10	vindows 12.5	, Useable 12.5	e range: 1 48	70 to 270 7	0 nm 10	40	fits all	3.000 1.800	2 2	ear Walls \$ 476.17 476.17
<i>Spectrosil[®] I</i> 71-Q-10 72-Q-10	Far UV Quartz v 10	vindows 12.5 12.5	, Useable 12.5 12.5	e range: 1 48 48	70 to 270 7	0 nm 10	40 40	fits all fits all	3.000 1.800 <i>Blac</i>	Cle 2 2 k Walls, Self	ear Walls \$ 476.17 476.17 Masking
Spectrosil [®] F 71-Q-10 72-Q-10 71B-Q-1	Far UV Quartz v 10 10	vindows 12.5 12.5 12.5	, Useable 12.5 12.5 12.5	e range: 1 48 48 48	70 to 270 7	0 nm 10 10	40 40 40	fits all fits all fits all	3.000 1.800 <i>Blac</i> 0.300	Cle 2 2 k Walls, Self 2	<i>ear Walls</i> \$ 476.17 476.17 <i>Masking</i> \$ 668.61

16

M6 Threaded Flow Cells

The fully fused Far UV quartz flow cell body mounted in a threaded anodized aluminum jacket. The aluminum exterior has internally threaded (M6 threading) inlet/outlet ports into which the PTFE flow tubes are connected. This allows for a tight seal between the inlet/outlet tubes and the flow cell body while making connections very easy to change. All cells and tubing connections are tested to 5 bar pressure (75 psi).

The exterior dimensions of the flow cells are made to international standards which should allow their use with commonly available commercial instruments. Almost any UV/Vis spectrophotometer has a cell holder which will work with the flow cells having a pathlength of 10mm or less. For pathlengths greater than 10mm consult your instrument handbook for the correct cell holder to use from your instrument manufacturer.



Cut away showing M threaded connectors

Manufacturer:	Z' Dimension:
Agilent®	varies by instrument
Beckman [®]	8.5 mm
Bio-Rad [®]	8.5 mm
Eppendorf [®]	8.5 mm
GBC ^(R)	15 mm
Hewlett Packard®	15 mm
Hitachi [®]	varies by instrument
Jasco [®]	12 mm
Ocean Optics [®]	15 mm
Perkin-Elmer [®]	15 mm
Pharmacia [®]	15 mm
Shimadzu®	15 mm
StellarNet [®]	15 mm
Thermo Spectroni	$c^{\mathbb{R}}$ 8.5 and 15 mm
Turner [®]	8.5 mm
Varian [®]	20 mm

'Z' Dimension per Instrument

M6 Flow cell Tubulation dimensions: OD: 1.6mm ID:1mm Length: 400mm

Flow Cells, Medium Aperture

The Type 583.4 series of flow cells are designed to fit most spectrophotometers and are available in most 'Z' dimensions. They have a rectangular window in a black self masking configuration and are widely used for many standard applications including Tablet dissolution. The sample chamber width is 4mm and is available with path lengths of 5, 10, 20, 40, 50, and 100mm. The inlet and outlet tubes are connected into the flow cell with a M6 threaded connector. The PTFE tubing has an outer diameter of about 1.6mm and an inner diameter of about 1mm. The length of the tubing is approximately 400mm. Each cell is supplied with an inlet and an outlet tube. Extra tubing sets may be purchased.


6		ſ
N	ſ	
		3
	3	

Catalog	Path Length	Ex	terior, n	nm	Sample	e Cham	ber, mm	'Z' Dim	Nominal	Polished	Price
Number	mm	Width	Length	Height	Width	Lengtl	n Height	mm	Vol. ml	Windows	per cell
Spectrosil [®] Far	· UV Quartz w	indow, U	seable ra	ange: 170 t	o 2700 n	m					
583.4-Q-5/Z8.5		12.5	12.5	35	4	5	11	8.5	0.225	2	\$ 619.38
583.4-Q-10/Z8.4	5 10	12.5	12.5	35	4	10	11	8.5	0.450	2	471.54
583.4-Q-20/Z8.4	5 20	12.5	22.5	35	4	20	11	8.5	0.900	2	798.43
583.4-Q-40/Z8.4	5 40	12.5	42.5	35	4	40	11	8.5	1.800	2	984.86
583.4-Q-50/Z8.	5 50	12.5	52.5	35	4	50	11	8.5	2.250	2	1,132.60
583.4-Q-100/Z8	3.5 100	12.5	102.5	35	4	100	11	8.5	4.500	2	1,633.79
583.4-Q-5/Z15	5	12.5	12.5	35	4	5	11	15	0.225	2	\$ 619.38
583.4-Q-10/Z15		12.5	12.5	35	4	10	11	15	0.450	2	471.54
583.4-Q-20/Z15		12.5	22.5	35	4	20	11	15	0.900	2	798.43
583.4-Q-40/Z15		12.5	42.5	35	4	40	11	15	1.800	2	984.86
583.4-Q-50/Z15		12.5	52.5	35	4	50	11	15	2.250	2	1,132.60
583.4-Q-100/Z1	5 100	12.5	102.5	35	4	100	11	15	4.500	2	1,633.79
583.4-Q-5/Z20	5	12.5	12.5	35	4	5	11	20	0.225	2	\$ 619.27
583.4-Q-10/Z20		12.5	12.5	35	4	10	11	20	0.450	2	471.54
583.4-Q-20/Z20		12.5	22.5	35	4	20	11	20	0.900	2	798.43
583.4-Q-40/Z20		12.5	42.5	35	4	40	11	20	1.800	2	984.86
583.4-Q-50/Z20		12.5	52.5	35	4	50	11	20	2.250	2	1,132.60
583.4-Q-100/Z2		12.5	102.5	35	4	100	11	20	4.500	2	1,633.79
M6-SET		xtra inlet/	outlet tub	es with M6	connector	rs (two ti	ibes per set)				101.32

of extra inlet/outlet tubes with M6 connectors (two tubes per set)

Flow Cells, Wide Aperture

The Type 583.65 series of flow cells have a wide aperture (6.5mm) that are optimized for instruments with a wide light beam. They have a rectangular window in a black self masking configuration and are widely used for many standard applications including Tablet dissolution. The sample chamber width of 6.5mm is available with path lengths of 0.1, 0.2, 0.5, 1, 2, 5, 10, 20, 40, 50, and 100mm. The inlet and outlet tubes are connected into the flow cell with a M6 threaded connector. The PTFE tubing has an outer diameter of about 1.6mm and an inner diameter of about 1mm. The length of the tubing is approximately 400mm. Each cell is supplied with an inlet and an outlet tube. Extra tubing sets may be purchased.



Catalog I Number	Path Length mm		terior, n Length		-	e Chamb Length	· ·	'Z' Dim mm	Nominal Vol. ml	Polished Windows	Price per cell
Spectrosil [®] Far	Spectrosil [®] Far UV Quartz window, Useable range: 170 to 2700 nm										
583.65-Q-0.1/Z15		12.5	12.5	35	6.5	0.1	11	15	0.029	2	\$ 900.85
583.65-Q-0.2/Z15		12.5	12.5	35	6.5	0.2	11	15	0.036	2	900.85
583.65-Q-0.5/Z15		12.5	12.5	35	6.5	0.5	11	15	0.072	2	845.84
583.65Q-1/Z15	1	12.5	12.5	35	6.5	1	11	15	0.072	2	662.22
583.65-Q-2/Z15	2	12.5	12.5	35	6.5	2	11	15	0.290	2	650.03
583.65-Q-5/Z15	5	12.5	12.5	35	6.5	5	11	15	0.360	2	578.81
583.65-Q-10/Z15	10	12.5	12.5	35	6.5	10	11	15	0.720	2	495.35
583.65-Q-20/Z15	20	12.5	22.5	35	6.5	20	11	15	1.400	2	746.17
583.65-Q-40/Z15	40	12.5	42.5	35	6.5	40	11	15	2.900	2	1,056.20
583.65-Q-50/Z15	50	12.5	52.5	35	6.5	50	11	15	3.600	2	1,144.84
583.65-Q-100/Z1	5 100	12.5	102.5	35	6.5	100	11	15	7.200	2	1,533.57
583.65-Q-0.1/Z20	0.1	12.5	12.5	40	6.5	0.1	11	20	0.029	2	\$ 900.85
583.65-Q-0.2/Z20	0.2	12.5	12.5	40	6.5	0.2	11	20	0.036	2	900.85
583.65-Q-0.5/Z20	0.5	12.5	12.5	40	6.5	0.5	11	20	0.072	2	845.84
583.65Q-1/Z20	1	12.5	12.5	40	6.5	1	11	20	0.072	2	662.22
583.65-Q-2/Z20	2	12.5	12.5	40	6.5	2	11	20	0.290	2	650.03
583.65-Q-5/Z20	5	12.5	12.5	40	6.5	5	11	20	0.360	2	578.81
583.65-Q-10/Z20		12.5	12.5	40	6.5	10	11	20	0.720	2	495.35
583.65-Q-20/Z20		12.5	22.5	40	6.5	20	11	20	1.400	2	746.17
583.65-Q-40/Z20		12.5	42.5	40	6.5	40	11	20	2.900	2	1,056.20
583.65-Q-50/Z20		12.5	52.5	40	6.5	50	11	20	3.600	2	1,144.84
583.65-Q-100/Z2		12.5	102.5	40	6.5	100	11	20	7.200	2	1,533.57
M6-SET	Set of e	xtra inlet/	outlet tub	es with M	6 connecto	rs (two tul	pes per set)				101.32



Flow Cells, Wide Aperture, short window

The Type 583.65.65 series of flow cells have a wide aperture (6.5mm) and a smaller sample size. They have a rectangular window in a black self masking configuration and are widely used for many standard applications including Tablet dissolution. The sample chamber width of 6.5mm is available with path lengths of 1, 2, 5, 10mm. The inlet and outlet tubes are connected into the flow cell with a M6 threaded connector. The PTFE tubing has an outer diameter of about 1.6mm and an inner diameter of about 1mm. The length of the tubing is approximately 400mm. Each cell is supplied with an inlet and an outlet tube. Extra tubing sets may be purchased.



Catalog Number	Path Length mm		terior, n Length	nm Height	1	e Chamb Length	er, mm Height	'Z' Dim mm	Nominal Vol. ml	Polished Windows	Price per cell
Spectrosil [®] Fa	r UV Quartz	window,	Useable	range: 1	70 to 2700	0 nm					
583.65.65-Q-1/Z	15 1	12.5	12.5	35	6.5	1	6.5	15	0.042	2	\$ 679.03
583.65.65-Q-2/Z	15 2	12.5	12.5	35	6.5	2	6.5	15	0.084	2	667.45
583.65.65-Q-5/Z	15 5	12.5	12.5	35	6.5	5	6.5	15	0.210	2	595.57
583.65.65-Q-10/2	Z15 10	12.5	12.5	35	6.5	10	6.5	15	0.420	2	519.17
583.65.65-Q-1/Z	20 1	12.5	12.5	40	6.5	1	6.5	20	0.042	2	\$ 702.73
583.65.65-Q-2/Z	20 2	12.5	12.5	40	6.5	2	6.5	20	0.084	2	690.61
583.65.65-Q-5/Z	20 5	12.5	12.5	40	6.5	5	6.5	20	0.210	2	619.38
583.65.65-Q-10/2	Z20 10	12.5	12.5	40	6.5	10	6.5	20	0.420	2	535.93
M6-SET	Set of e	xtra inlet/	outlet tub	bes with M	6 connector	rs (two tu	bes per set)				101.32

Flow Cells, Short Path Length

This series of flow cell is typified by a tall sample compartment with a window height of 17.5mm for use in both 8.5 and 15mm 'Z' dimension situations. Path lengths as short as 0.01mm are available in this range. Smooth flow characteristics at very short path lengths are achieved with a bypass facility at each side of the window which also avoids increased pressure in the cell and helps to minimize air bubbles. The width of the sample chamber is 4mm. The PTFE inlet and outlet tubes are connected into the flow cell with a M6 threaded connector. The tubing has an outer diameter of about 1.6mm and an inner diameter of about 1mm. The length of the tubing is approximately 400mm. Each cell is supplied with an inlet and an outlet tube. Extra tubing sets may be purchased.




19

Catalog	Path Length	E	xterior, 1	mm	Sample	e Chamł	oer, mm	'Z' Dim	Nominal	Polished	Price
Number	mm	Width	Length	h Height	Width	Length	Height	mm	Vol. ml	Windows	per cell
Spectrosil [®] Fo	ur UV Quartz w	indow,	Useable	range: 170	to 2700	nm					
584.4-Q-0.01	0.01	12.5	12.5	35	4	0.01	17.5	8.5 & 15	0.036	2	\$ 1,008.13
584.4-Q-0.05	0.05	12.5	12.5	35	4	0.05	17.5	8.5 & 15	0.039	2	953.66
584.4-Q-0.1	0.1	12.5	12.5	35	4	0.1	17.5	8.5 & 15	0.041	2	805.32
584.4-Q-0.2	0.2	12.5	12.5	35	4	0.2	17.5	8.5 & 15	0.047	2	805.32
584.4-Q-0.5	0.5	12.5	12.5	35	4	0.5	17.5	8.5 & 15	0.095	2	805.32
584.4-Q-1	1	12.5	12.5	35	4	1	17.5	8.5 & 15	0.120	2	626.83
584.4-Q-2	2	12.5	12.5	35	4	2	17.5	8.5 & 15	0.240	2	626.83
M6-SET	Set of ex	tra inlet/	outlet tub	es with M6	connector	s (two tub	es per set)				101.32

Flow Cells, Ultra-micro, round aperture

Type 585.1 and 585.15 are designed to optimize a very small sample volume by using a cylindrical sample chamber with a very small diameter. The diameter of the aperture on the 585.1 series of flow cells is 1 mm and the aperture on the 585.15 series is 1.5mm. The choice of the correct 'Z' dimension for your instrument is critical as you must ensure that the light beam of the instrument passes through the sample chamber of the cell. The cell is designed with a threaded jacket which will accept M6 threaded connectors. Available 'Z' Dimensions are 8.5, 15 (cell height 35mm) and 20mm (cell height 40mm).



Catalog Number	Path Length mm		terior, n Length	nm Height	Sample Chan Diameter Ø	/	'Z' Dim mm	Nominal Vol. ml	Polished Windows	Price per cell
Spectrosil [®] Fa	a <mark>r UV Quartz</mark> w	vindows,	Useable	e range: 17	0 to 2700 nm				M6 Thread	led Jacket
585.1-Q-10/Z8.5	5 10	12.5	12.5	35	1	10	8.5	0.008	2	\$ 571.26
585.15-Q-10/Z8	.5 10	12.5	12.5	35	1.5	10	8.5	0.018	2	523.74
585.1-Q-10/Z15	10	12.5	12.5	35	1	10	15	0.008	2	571.26
585.15-Q-10/Z1	5 10	12.5	12.5	35	1.5	10	15	0.018	2	523.74
585.1-Q-10/Z20	10	12.5	12.5	40	1	10	20	0.008	2	607.15
585.15-Q-10/Z2	0 10	12.5	12.5	40	1.5	10	20	0.018	2	559.68

Flow Cells, Sub-micro, round aperture

Type 585.2 is designed to optimize a small sample volume by using a cylindrical sample chamber with a small diameter. The diameter of the aperture on the 585.2 series of flow cells is 2 mm. The choice of the correct 'Z' dimension for your instrument is critical as you must ensure that the light beam of the instrument passes through the sample chamber of the cell. The cell is designed with a threaded jacket which will accept M6 threaded connectors. Available 'Z' Dimensions are 8.5, 15 (cell height 35mm) and 20mm (cell height 40mm).



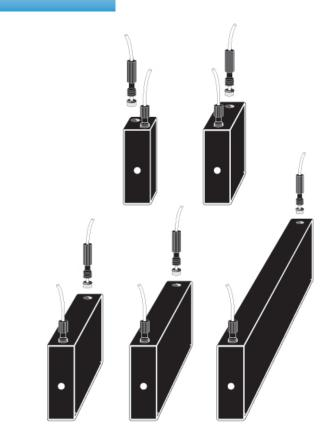
Catalog Number	Path Length mm		terior, n Length	nm Height	Sample Chan Diameter Ø	· ·	'Z' Dim mm	Nominal Vol. ml	Polished Windows	Price per cell
Special Optico	al Glass windov	vs, Useal	ble rang	e: 320 to	2500 nm				M6 Threa	ded Jacket
585.2-SOG-10/2	Z8.5 10	12.5	12.5	35	2	10	8.5	0.032	2	\$ 380.64
585.2-SOG-10/2	Z15 10	12.5	12.5	35	2	10	15	0.032	2	380.64
585.2-SOG-10/2	Z20 10	12.5	12.5	40	2	10	20	0.032	2	416.58
Spectrosil [®] Fe	ar UV Quartz w	vindows,	Useable	range: 1	70 to 2700 nm				M6 Thread	ed Jacket
585.2-Q-10/Z8.	5 10	12.5	12.5	35	2	10	8.5	0.032	2	\$ 523.74
585.2-Q-10/Z15	5 10	12.5	12.5	35	2	10	15	0.032	2	523.74
585.2-Q-10/Z20) 10	12.5	12.5	40	2	10	20	0.032	2	559.68



Flow Cells, Round Aperture

Type 585.3 is designed to optimize a small sample volume by using a cylindrical sample chamber with a small diameter. The diameter of the aperture on the 585.3 series of flow cells is 3mm. The choice of the correct 'Z' dimension for your instrument is critical as you must ensure that the light beam of the instrument passes through the sample chamber of the cell. The cell is designed with a threaded jacket which will accept M6 threaded connectors. Available 'Z' Dimensions are 8.5, 15 (cell height 35mm) and 20mm (cell height 40mm).

'Z' Dimension	per Instrument
Manufacturer:	'Z' Dimension:
Agilent [®]	varies by instrument
Beckman [®]	8.5 mm
Bio-Rad [®]	8.5 mm
Eppendorf®	8.5 mm
GBC [®]	15 mm
Hewlett Packard®	15 mm
Hitachi®	varies by instrument
Jasco®	12 mm
Ocean Optics [®]	15 mm
Perkin-Elmer [®]	15 mm
Pharmacia [®]	15 mm
Shimadzu®	15 mm
StellarNet [®]	15 mm
Thermo Spectronic [®]	³⁰ 8.5 and 15 mm
Turner [®]	8.5 mm
Varian [®]	20 mm

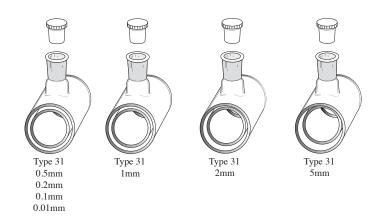


Note: Cells pictured have a Z dimension of 15mm

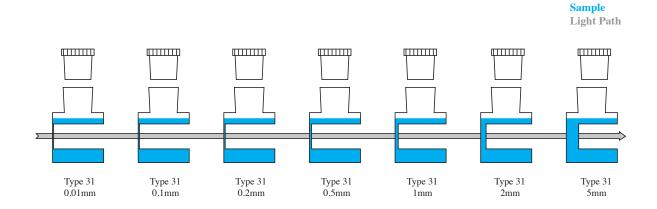
Catalog Number	Path Length mm		terior, n Length		Sample Cha Diameter (· · · · · · · · · · · · · · · · · · ·	'Z' Dim mm	Nominal Vol. ml	Polished Windows	Price per cell
Special Optical	Glass window	vs, Useal	ble range	: 320 to 2	500 nm				M6 Threa	ded Jacket
585.3-SOG-10/Z		12.5	12.5	35	3	10	15	0.070	2	\$ 368.46
585.3-SOG-20/Z	15 20	12.5	22.5	35	3	20	15	0.140	2	566.69
585.3-SOG-40/Z	15 40	12.5	42.5	35	3	40	15	0.280	2	834.26
585.3-SOG-50/Z	15 50	12.5	52.5	35	3	50	15	0.350	2	1,008.13
585.3-SOG-100/2	Z15 100	12.5	102.5	35	3	100	15	0.700	2	1,561.97
(Z=8.5mm and Z	2=20mm also av	ailable)								
Spectrosil [®] Fai	r UV Quartz w	vindows,	Useable	range: 17	70 to 2700 nm				M6 Thread	ed Jacket
585.3-Q-10/Z8.5	10	12.5	12.5	35	3	10	8.5	0.070	2	\$ 447.28
585.3-Q-20/Z8.5	20	12.5	22.5	35	3	20	8.5	0.140	2	619.38
585.3-Q-40/Z8.5	40	12.5	42.5	35	3	40	8.5	0.280	2	1,001.12
585.3-Q-50/Z8.5	50	12.5	52.5	35	3	50	8.5	0.350	2	1,151.78
585.3-Q-100/Z8.	5 100	12.5	102.5	35	3	100	8.5	0.700	2	1,597.96
585.3-Q-10/Z15	10	12.5	12.5	35	3	10	15	0.070	2	\$ 447.28
585.3-Q-20/Z15	20	12.5	22.5	35	3	20	15	0.140	2	619.38
585.3-Q-40/Z15	40	12.5	42.5	35	3	40	15	0.280	2	1,001.12
585.3-Q-50/Z15	50	12.5	52.5	35	3	50	15	0.350	2	1,151.78
585.3-Q-100/Z15	100	12.5	102.5	35	3	100	15	0.700	2	1,597.96
585.3-Q-10/Z20	10	12.5	12.5	40	3	10	20	0.070	2	\$ 483.23
585.3-Q-10/220	20	12.5	22.5	40	3	20	20	0.140	2	655.33
585.3-Q-20/Z20	20 40	12.5	42.5	40	3	20 40	20	0.140	$\frac{2}{2}$	1,032.38
585.3-Q-40/Z20	40 50	12.5	42.5 52.5	40	3	40 50	20	0.280	$\frac{2}{2}$	1,032.38
585.3-Q-100/Z20		12.5	102.5	40	3	100	20	0.700	2	1,640.74
2										

22

The Type 31 range has path lengths 0.01mm to 5mm, with a sample compartment aperture of 15mm. Please note when filling cylindrical cells, to avoid damage to the windows, do not fill cell to the top. Leave an air gap otherwise the windows will be broken by the hydraulic pressure of the stopper being inserted. A PTFE stopper is supplied with the cell.



INTERNAL CROSS SECTION

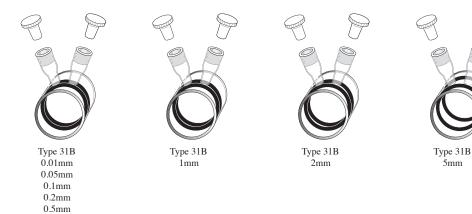


Catalog Number	Path Length mm	Exterio Diameter	· · · · · · · · · · · · · · · · · · ·	Interio Width	or, mm Length	Nominal Vol. ml	Number of Stoppers	Polished Windows	Price per cell
Spectrosil [®]	Far UV Quartz		U	e: 170 to 270	0				L
31-Q-0.01	0.01	22	22.5	15	0.01	2.150	1	2	\$ 595.57
31-Q-0.1	0.10	22	22.5	15	0.1	2.150	1	2	404.40
31-Q-0.2	0.20	22	22.5	15	0.2	2.180	1	2	404.40
31-Q-0.5	0.50	22	22.5	15	0.5	2.220	1	2	404.40
31-Q-1	1	22	22.5	15	1	2.310	1	2	392.82
31-Q-2	2	22	22.5	15	2	2.490	1	2	388.08
31-Q-5	5	22	22.5	15	5	3.020	1	2	332.51
Infrasil [®] o	r equivalent Nea	r Infrared Q	uartz winde	ows, Useable	e range: 22	0 to 3800 nm			
31-I-0.01	0.01	22	22.5	15	0.01	2.150	1	2	\$ 619.38
31-I-0.1	0.10	22	22.5	15	0.1	2.150	1	2	423.58
31-I-0.2	0.20	22	22.5	15	0.2	2.180	1	2	423.91
31-I-0.5	0.50	22	22.5	15	0.5	2.220	1	2	423.58
31-I-1	1	22	22.5	15	1	2.310	1	2	423.58
31-I-2	2	22	22.5	15	2	2.490	1	2	392.71
31-I-5	5	22	22.5	15	5	3.020	1	2	345.30

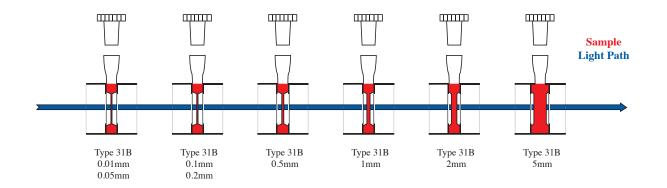
The Type 31B range has path lengths 0.01mm to 5mm, with a sample compartment aperture of 13mm. The structure of this cylindrical cell allows for lower volume usage as compared to the requirements of the Type 31 cells.

Please note when filling cylindrical cells, to avoid damage to the windows, do not fill cell to the top. Leave an air gap otherwise the windows will be broken by the hydraulic pressure of the stopper being inserted. PTFE stoppers are supplied with these cells as shown in drawing below.

The tubulations are 7mm OD x 5mm ID.



INTERNAL CROSS SECTION



Catalog Number	Path Length mm	Exterio Diameter	or, mm Length	Interio Width	or, mm Length	Nominal Vol. ml	Number of Stoppers	Polished Windows	Price per cell
Spectrosil [®]	Far UV Quartz	windows, Us	eable range	e: 170 to 270	00 nm				
31B-Q-0.01	0.01	22	22.5	13	0.01	0.140	2	2	\$ 828.33
31B-Q-0.05	0.05	22	22.5	13	0.05	0.151	2	2	718.11
31B-Q-0.1	0.1	22	22.5	13	0.1	0.165	2	2	477.30
31B-Q-0.2	0.2	22	22.5	13	0.2	0.194	2	2	477.30
31B-Q-0.5	0.5	22	22.5	13	0.5	0.278	2	2	477.30
31B-Q-1	1	22	22.5	13	1	0.420	2	2	477.30
31B-Q-2	2	22	22.5	13	2	0.703	2	2	452.92
31B-Q-5	5	22	22.5	13	5	1.552	2	2	452.92

23

Type 32 and 34 cells range from path lengths of 10mm to 100mm with an internal diameter of 19mm. Other diameters available from 5mm ID to 30mm ID on request. Please note when filling cylindrical cells, to avoid damage to the windows, do not fill cell to the top. Leave an air gap otherwise the windows will be broken by the hydraulic pressure of the stopper being inserted. PTFE stoppers are supplied with each cell as pictured.

Adaptor for IR instruments

These adaptors will allow the use of 10 through 100mm cylindrical cells with Infrared instruments. All come complete with a 3" x 2" back plate to fit standard Infrared instrument holders. The adaptors are constructed of black anodized aluminum.

Cat. No	Description	Price, each
CH-34/100	Cylindrical 50 to 10	00mm \$ 220.72



Catalog Number	Path Length mm	Exterio Diameter	/	Interio Width	or, mm Length	Nominal Vol. ml	Number of Stoppers	Polished Windows	Price per cell
Special Opt	ical Glass windo	ws, Useable	range: 320	to 2500 nm					
32-SOG-10	10	22	12.5	19	10	2.800	1	2	\$ 113.56
32-SOG-20	20	22	22.5	19	20	5.600	1	2	125.13
34-SOG-50	50	22	52.5	19	50	14.100	2	2	137.26
34-SOG-100	100	22	102.5	19	100	28.200	2	2	149.50
Spectrosil [®]	Far UV Quartz	windows, Us	seable rang	e: 170 to 270	00 nm				
32-Q-10	10	22	12.5	19	10	2.800	1	2	\$ 154.13
32-Q-20	20	22	22.5	19	20	5.600	1	2	165.71
34-Q-50	50	22	52.5	19	50	14.100	2	2	220.72
34-Q-100	100	22	102.5	19	100	28.200	2	2	244.42
Infrasil [®] or	r equivalent Nea	r Infrared Q	uartz winde	ows, Useabl	e range: 2	20 to 3800 nm			
32-I-10	10	22	12.5	19	10	2.800	1	2	\$ 172.65
32-I-20	20	22	22.5	19	20	5.600	1	2	185.39
34-I-50	50	22	52.5	19	50	14.100	2	2	237.54
34-I-100	100	22	102.5	19	100	28.200	2	2	268.79

Type 32

10mm

Type 32

20mm

Type 34

50mm

Type 34

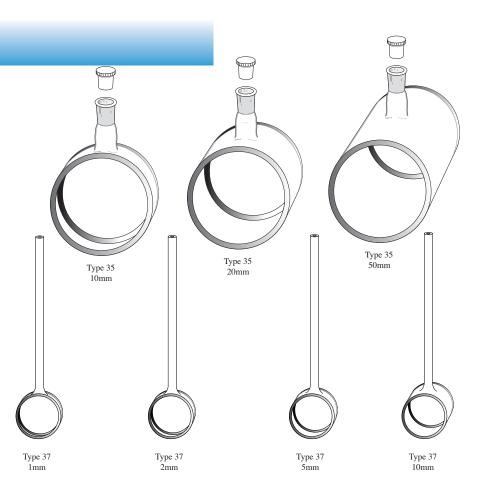
100mm



Type 35 cells have a large aperture for use where a large surface irradiation area is required in either short or long path lengths. A PTFE stopper is supplied with the type 35 cells.

Note: Liquids do not compress like gases and therefore excessive pressure applied to the stopper of an overfilled cell will cause damage to the cell.

Although a tube can be attached to virtually any cell, the Type 37 design already incorporates a tube so that the cell can be attached to other apparatus, or sealed off with a flame, depending on the application. The tube can also be specified as a quartz to pyrex graded seal. Where this is required, call us for a quotation.



Catalog Number	Path Length mm	Exterior Diameter	· ·	Interio Diameter	· ·	Nominal Vol. ml	Number of Stoppers	Polished Windows	Price per cell			
Optical Pyr	rex windows, Use	able range: 3	320 to 2500) nm								
35-PX-10	10	50	12.5	47	10	17.00	1	2	\$ 208.59			
35-PX-20	20	50	22.5	47	20	35.00	1	2	220.72			
35-PX-50	50	50	52.5	47	50	86.00	1	2	249.17			
Spectrosil [®]	Far UV Quartz	windows, Us	eable rang	e: 170 to 270	00 nm							
35-Q-10	10	50	12.5	47	10	17.00	1	2	\$ 399.76			
35-Q-20	20	50	22.5	47	20	35.00	1	2	483.23			
35-Q-50	50	50	52.5	47	50	86.00	1	2	555.11			
Optical Pyr	Optical Pyrex windows, Useable range: 320 to 2500 nm Tube Length mm											
37-PX-1	1	22	3.5	19	1	0.28	70	2	\$ 113.56			
37-PX-2	2	22	4.5	19	2	0.56	70	2	113.56			
37-PX-5	5	22	7.5	19	5	1.40	70	2	113.56			
37-PX-10	10	22	12.5	19	10	2.80	70	2	113.56			
Spectrosil [®]	⁹ Far UV Quartz	windows, Us	eable rang	e: 170 to 270	00 nm							
37-Q-1	1	22	3.5	19	1	0.28	70	2	\$ 213.22			
37-Q-2	2	22	4.5	19	2	0.56	70	2	213.22			
37-Q-5	5	22	7.5	19	5	1.40	70	2	201.65			
37-Q-10	10	22	12.5	19	10	2.80	70	2	197.02			
Infrasil [®] o	r equivalent Nea	r Infrared Q	uartz winde	ows, Useable	e range: 22	0 to 3800 nm						
37-I-1	1	22	3.5	19	1	0.28	70	2	\$ 225.46			
37-I-2	2	22	4.5	19	2	0.56	70	2	225.46			
37-I-5	5	22	7.5	19	5	1.40	70	2	220.72			
37-I-10	10	22	12.5	19	10	2.80	70	2	208.59			

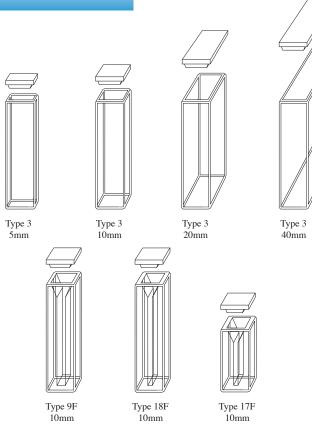
www.starnacells.com

25

Fluorometer Cells, Standard, Semi-Micro, Micro

Standard rectangular fluorometer cells Type 3 are the most popular cells for general fluorescence measurement and they will fit virtually every fluorometer instrument. All four windows and the bottom of the cell are polished and because of the technique used in their construction they remain extremely flat, right to the very edge of the window, allowing them to be used in some laser applications. Each cell is supplied with a PTFE cover.

Smaller volume Types 9F, 17F & 18F are identical to the Type 9 Semi-Micro, Type 17 Short-Micro and Type 18 Micro range, except that all cell walls and the base are optically polished.



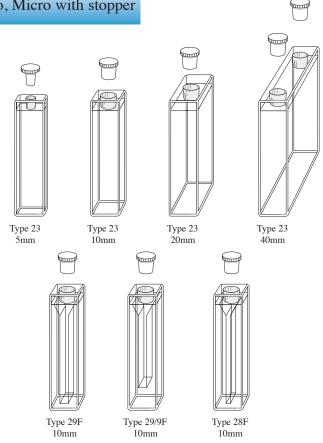
Catalog	Path Length	Exterior, mm		Interio	or, mm	Nominal	Polished		Price			
Number	mm	Width	Length	Height	Width	Length	Vol. ml	Window	s Base	per cell		
Optical Glass	Optical Glass windows, Useable range: 334 to 2500 nm											
3-G-5	5	12.5	7.5	45	10	5	1.700	4	1	\$ 93.82		
3-G-10	10	12.5	12.5	45	10	10	3.500	4	1	85.77		
3-G-20	20	12.5	22.5	45	10	20	7.000	4	1	149.50		
3-G-40	40	12.5	42.5	45	10	40	14.00	4	1	189.96		
Special Optic	cal Glass windows,	Useable	range: 320) to 2500 i	nm							
3-SOG-10	10	12.5	12.5	45	10	10	3.500	4	1	\$ 125.13		
Spectrosil [®] 1	Far UV Quartz, win	idows, Us	eable rang	ge: 170 to	2700 nm							
3-Q-5	5	12.5	7.5	45	10	5	1.700	4	1	\$ 232.85		
3-Q-10	10	12.5	12.5	45	10	10	3.500	4	1	164.85		
3-Q-20	20	12.5	22.5	45	10	20	7.000	4	1	273.48		
3-Q-40	40	12.5	42.5	45	10	40	14.00	4	1	320.94		
Infrasil [®] or	equivalent Near In	frared Q	uartz wind	lows, Use	able range: 2	220 to 3800 n	m					
3-I-5	5	12.5	7.5	45	10	5	1.700	4	1	\$ 237.59		
3-I-10	10	12.5	12.5	45	10	10	3.500	4	1	220.72		
3-I-20	20	12.5	22.5	45	10	20	7.000	4	1	316.42		
3-I-40	40	12.5	42.5	45	10	40	14.00	4	1	368.46		
Spectrosil [®] 1	Far UV Quartz win	idows, Us	eable rang	ge: 170 to	2700 nm			Sem	i-Micro,	Ope8Top		
9F-Q-10	10	12.5	12.5	45	4	10	1.400	4	1	\$ 292.05		
									Micro, C	Open Top		
17F-Q-10	10	12.5	12.5	25	2	10	0.400	4	1	\$ 256.66		
18F-Q-10	10	12.5	12.5	45	2	10	0.700	4	1	320.94		



Fluorometer Cells, Standard, Semi-Micro, Micro with stopper

Type 23 cells are identical to Standard Rectangular fluorometer cells as listed on page 26 except that instead of having an open rectangular hole at the top, a block is fused to the top of the cell with a ground hole to receive a PTFE stopper. This provides a more suitable seal for volatile liquids. A PTFE stopper is supplied with each cell. Two stoppers are supplied with cells which have a path length of 40mm or greater.

Smaller volume Types 29F and 28F are identical to Types 9F Semi-Micro and Type 18F Micro cell ranges except they have a stopper instead of a lid. A PTFE stopper is supplied with each cell.



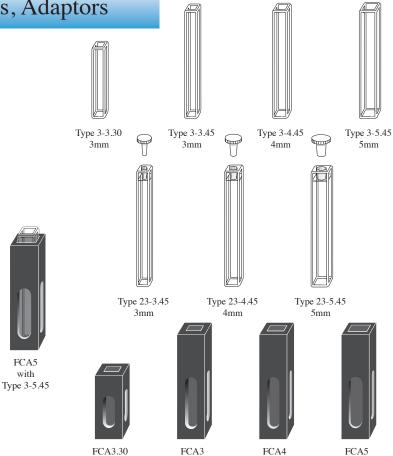
Catalog	Path Length	Exterior, mm		Interio	or, mm	Nominal	Polished		Price	
Number	mm	Width	Length	Height	Width	Length	Vol. ml	Window	s Base	per cell
Optical Glass	s windows, Useabl	e range: 3	34 to 250	0 nm						
23-G-5	5	12.5	7.5	48	10	5	1.700	4	1	\$ 137.26
23-G-10	10	12.5	12.5	48	10	10	3.500	4	1	118.19
23-G-20	20	12.5	22.5	48	10	20	7.000	4	1	220.72
23-G-40	40	12.5	42.5	48	10	40	14.00	4	1	261.29
Special Option	cal Glass windows,	Useable i	range: 32	0 to 2500 i	nm					
23-SOG-10	10	12.5	12.5	48	10	10	3.500	4	1	\$ 172.65
Spectrosil [®]	Far UV Quartz, wir	ndows, Us	eable ran	ge: 170 to	2700 nm					
23-Q-5	5	12.5	7.5	48	10	5	1.700	4	1	\$ 273.48
23-Q-10	10	12.5	12.5	48	10	10	3.500	4	1	220.72
23-Q-20	20	12.5	22.5	48	10	20	7.000	4	1	345.31
23-Q-40	40	12.5	42.5	48	10	40	14.00	4	1	424.13
Infrasil [®] or	equivalent Near In	ifrared Qi	uartz wind	dows, Use	able range:	220 to 3800 r	ım			
23-I-5	5	12.5	7.5	48	10	5	1.700	4	1	\$ 316.42
23-I-10	10	12.5	12.5	48	10	10	3.500	4	1	297.23
23-I-20	20	12.5	22.5	48	10	20	7.000	4	1	380.64
23-I-40	40	12.5	42.5	48	10	40	14.00	4	1	451.91
Spectrosil [®]	Far UV Quartz wir	ndows, Us	eable ran	ge: 170 to	2700 nm			Se	mi-Micr	o, Stopprr
29F-Q-10	10	12.5	12.5	48	4	10	1.400	4	1	\$ 352.25
29/9F-Q-10	10	12.5	12.5	48	4	10	1.160	4	1	392.82
									Micro	o, Stopper
28F-Q-10	10	12.5	12.5	48	2	10	0.700	4	1	\$ 368.46

Fluorometer Micro Square Cells, Adaptors

This range of Micro Fluorometer cells has been specifically designed by Starna for use with the FCA range of adaptors listed below. The adaptor locates the square cross section cell accurately in the center of the instrument cell compartment. Therefore, for a given path length, the cell is optimized for minimum volume and maximum sensitivity. All four windows and the base of the cells are polished and are available with either an open top or with a PTFE stopper supplied with the type 23- cells.

The FCA adaptors have exterior dimensions of a standard fluorometer cell (12.5mm x 12.5mm) and interior dimensions to accommodate the square micro fluorometer cells listed. Apertures are machined into the adaptor wall to allow for transmission of the excitation and emission energy for instrument 'Z' dimensions of 8.5, 15 or 20mm. The aluminum adaptors are black anodized to eliminate stray light. The correct adaptor for a particular cell can be identified from the listing below.

Adaptor	Adaptor Aperture Dimensions										
	Width mm	Height mm	Number of Openings								
FCA3.30	2.5	11	4								
FCA3	2.5	21	4								
FCA4	3.5	21	4								
FCA5	4.5	21	4								
	From the bottom of the adaptor to the bottom of the opening is 5.8 mm for all adaptors.										



Catalog Number	Path Length mm		xterior, n Length		Interio Width	/	Adapter	Nominal Vol. ml	Polished Windows	Price per cell
Special Opt	ical Glass windo	ws, Useabl	le range:	320 to 250	0 nm					Open Top
3-3.30-SOG-	3 3	5.5	5.5	30	3	3	FCA3.30	0.225	5	\$ 125.13
3-3.45-SOG-	3 3	5.5	5.5	45	3	3	FCA3	0.315	5	125.13
3-4.45-SOG-	4 4	6.5	6.5	45	4	4	FCA4	0.560	5	125.13
3-5.45-SOG-	5 5	7.5	7.5	45	5	5	FCA5	0.875	5	125.13
										Stopper
23-3.45-SOG	-3 3	5.5	5.5	48	3	3	FCA3	0.315	5	\$ 149.50
23-4.45-SOG	-4 4	6.5	6.5	48	4	4	FCA4	0.560	5	149.50
23-5.45-SOG		7.5	7.5	48	5	5	FCA5	0.875	5	149.50
Spectrosil [®]	Far UV Quartz	windows, l	Useable 1	range: 170	to 2700 nm					Open Top
3-3.30-Q-3	3	5.5	5.5	30	3	3	FCA3.30	0.225	5	\$ 280.37
3-3.45-Q-3	3	5.5	5.5	45	3	3	FCA3	0.315	5	280.37
3-4.45-Q-4	4	6.5	6.5	45	4	4	FCA4	0.560	5	280.37
3-5.45-Q-5	5	7.5	7.5	45	5	5	FCA5	0.875	5	280.37
										Stopper
23-3.45-Q-3	3	5.5	5.5	48	3	3	FCA3	0.315	5	\$ 292.00
23-4.45-Q-4	4	6.5	6.5	48	4	4	FCA4	0.560	5	292.00
23-5.45-Q-5	5	7.5	7.5	48	5	5	FCA5	0.875	5	292.00

FCA5 with

Adapters for the above series of Micro cells

Catalog			terior, m	m	Interi	or, mm		Price
Number	Description	Width	Length	Height	Width	Length	Fit cell types	per adapter
FCA3.30	Adapter	12.5	12.5	30	5.55	5.55	3-3.30	\$ 142.00
FCA3	Adapter	12.5	12.5	45	5.55	5.55	3-3, 23-3	142.00
FCA4	Adapter	12.5	12.5	45	6.55	6.55	3-4, 23-4	142.00
FCA5	Adapter	12.5	12.5	45	7.55	7.55	3-5, 23-5	142.00



Fluorometer Sub-Micro

Sub-Micro cells, Type 16F, while retaining the exterior dimensions of a standard cell, are designed for the measurement of very small samples with volumes ranging from $10\mu l$ to $160\mu l$. The fluorometer Sub-Micro cells have a third window at 90° to the incident light to allow emission energy to be measured. Special adaptors are not required for this cell.

The entrance to the sample compartment is hemispherical, being designed without sharp corners to eliminate potential loss of sample by capillary action. The amount of sample required to fill the sample chamber is reduced to an absolute minimum, typically fifteen to twenty per cent greater than the absolute sample chamber volume. The sample is easily inserted into and retrieved from the cell by careful use of a pipette or syringe.

The sample compartment in the Sub-micro range of cells optimizes the alignment of the sample for maximum sensitivity in the fluorometer. The correct 'Z' dimension needs to be selected for this range, typically 8.5 or 15 mm. Open top cells are supplied with a tight sealing polypropylene cap, as well as a PTFE lid.

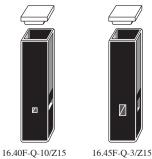
'Z' Dimensions for some fluorometers

Manufacturer:	Z' Dimension:
	s by instrument
Jasco [®]	18mm
Molecular Devices [®]	15mm
Ocean Optics [®]	15mm
Perkin-Elmer [®]	15mm
Pharmacia [®]	15mm
PTI (Photon Technolog	y) [®] 15mm
Shimadzu®	15mm
SLM/Spectronics [®]	15mm
Spectra Max [®]	15mm
Spex®	15mm
StellarNet [®]	15mm
TSS®	15mm
Varian [®]	20mm





16.12F-Q-1.5/Z15



7

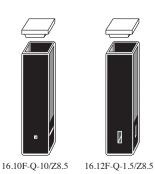




16.100F-Q-10/Z15



16.10F-Q-10/Z15





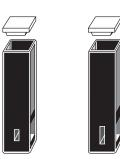
16.40F-Q-10/Z8.5



16.50F-Q-10/Z15

16.50F-Q-10/Z8.5

16.160F-Q-10/Z15



16.100F-Q-10/Z8.5 16.160F-Q-10/Z8.5

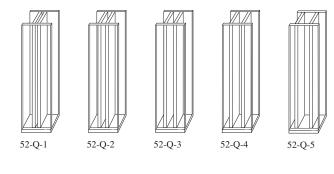
Catalog Number	Path Length mm		terior, n Length		-	e Chamb Length	· · ·	'Z' Dim mm	Nominal Vol. ml	Polished Windows	Price per cell
Spectrosil [®] Fai	r UV Quartz w	vindows,	, Useable	range: 1	70 to 270	0 nm					Open Top
16.10F-Q-10/Z15	10	12.5	12.5	45	1	10	1	15	0.010	3	\$ 519.17
16.10F-Q-10/Z8.	5 10	12.5	12.5	45	1	10	1	8.5	0.010	3	519.17
16.12F-Q-1.5/Z1	5 1.5	12.5	12.5	45	1.5	1.5	5	15	0.012	3	519.17
16.12F-Q-1.5/Z8.	5 1.5	12.5	12.5	45	1.5	1.5	5	8.5	0.012	3	519.17
16.40F-Q-10/Z15	10	12.5	12.5	45	2	10	2	15	0.040	3	495.35
16.40F-Q-10/Z8.	5 10	12.5	12.5	45	2	10	2	8.5	0.040	3	495.35
16.45F-Q-3/Z15	3	12.5	12.5	45	3	3	5	15	0.045	3	483.23
16.45F-Q-3/Z8.5	3	12.5	12.5	45	3	3	5	8.5	0.045	3	483.23
16.50F-Q-10/Z15	10	12.5	12.5	45	2	10	2.5	15	0.050	3	471.54
16.50F-Q-10/Z8.	5 10	12.5	12.5	45	2	10	2.5	8.5	0.050	3	471.54
16.100F-Q-10/Z1	5 10	12.5	12.5	45	2	10	5	15	0.100	3	459.52
16.100F-Q-10/Z8	.5 10	12.5	12.5	45	2	10	5	8.5	0.100	3	459.52
16.160F-Q-10/Z1	5 10	12.5	12.5	45	2	10	8	15	0.160	3	459.52
16.160F-Q-10/Z8	.5 10	12.5	12.5	45	2	10	8	8.5	0.160	3	459.52

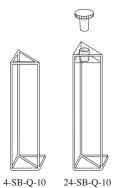
16.45F-Q-3/Z8.5

Fluorometer, Triangular, Dual Path Length

Triangular fluorometer cells Type 4, with open top or Type 24 with PTFE stopper, are useful for front surface fluorescence measurement. This technique is employed when the sample is too dense for the transmission of excitation or emission energy. Analysis is made by exciting the face of the sample at an angle of 45° to both the excitation source and the emission detector.

Dual path length cells Types 52 and 53 allow for both fluorescence and absorbance measurements to be made with small volumes with a choice of two path lengths, dependent on the orientation of the cell in the cell holder. All cells have a 10mm path length in one direction and a smaller path length at 90°. All four windows and the base are clear. Type 53 is supplied with a PTFE stopper.







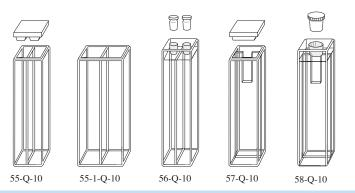
					53-Q-1	53-Q-2	53-Q-3	53-Q-4	53-Q-5
Catalog Number	Path Length mm	E: Width	xterior, n Length		Inter Width	ior, mm Length	Nominal Vol. ml	Polished Windows	Price per cell
Spectrosil [®] F	ar UV Quartz wii	ndows, Us	eable ran	o 2700 nm			Triangular,	Open Top	
4-SB-Q-10	Surface	12.5	12.5	45	10	10	1.700	3	\$ 273.48
								Triangula	ır, Stopper
24-SB-Q-10	Surface	12.5	12.5	48	10	10	1.700	3	\$ 344.75

Catalog	Path Length	Exterior, mm			Interi	or, mm	Nominal	Polished	Price
Number	mm	Width	Length	Height	Width	Length	Vol. ml	Windows	per cell
Spectrosil [®]	Far UV Quartz wir	ndows, Us	eable ran	ge: 170 to	2700 nm			Dual Path,	Open Top
52-Q-1	1 and 10	12.5	12.5	45	1	10	0.400	5	\$ 256.66
52-Q-2	2 and 10	12.5	12.5	45	2	10	0.800	5	256.66
52-Q-3	3 and 10	12.5	12.5	45	3	10	1.200	5	256.66
52-Q-4	4 and 10	12.5	12.5	45	4	10	1.600	5	256.66
52-Q-5	5 and 10	12.5	12.5	45	5	10	2.000	5	256.66
								Dual Path, wi	th Stopper
53-Q-1	1 and 10	12.5	12.5	48	1	10	0.400	5	\$ 327.94
53-Q-2	2 and 10	12.5	12.5	48	2	10	0.800	5	327.94
53-Q-3	3 and 10	12.5	12.5	48	3	10	1.200	5	327.94
53-Q-4	4 and 10	12.5	12.5	48	4	10	1.600	5	327.94
53-Q-5	5 and 10	12.5	12.5	48	5	10	2.000	5	327.94

30

Fluorometer, Tandem or Divided Rectangular

Types 55, 56, 57 and 58 are all cells with two chambers which can be used either in parallel or series and with the exception of Type 55-1, have all walls polished. Types 57 and 58 have the facility for the intentional mixing of two liquids within the cell itself. PTFE stoppers supplied for type 56 and type 58 as pictured.



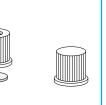
Catalog	Path Length	Exterior, mm			Inte	erior, mm	Nominal	Polished	Price
Number	mm	Width	Length	Height	Width	Length	Vol. ml	Windows	per cell
Spectrosil [®] H	Far UV Quartz wir	ıdows, Us	eable ran	ge: 170 to	2700 nm		Tandem or Divide	ed Rectangular	, Open top
55-Q-10	2 x 10	12.5	12.5	45	10	2 x 4.375	2 x 1.500	6	\$ 256.66
55-1-Q-10	2 x 10	12.5	23.75	45	10	2 x10	2 x 3.500	3	297.23
						Tan	dem or Divided Re	ectangular, with	h Stoppers
56-Q-10	2 x 10	12.5	12.5	48	10	2 x 4.375	2 x 1.500	6	\$ 392.82
						Mixing	, Tandem or Divide	ed Rectangular	, Open top
57-Q-10	2 x 10	12.5	12.5	45	10	2 x 4.375	2 x 1.000	6	\$ 332.51
						Mixing, Tan	dem or Divided Re	ectangular, with	h Stoppers
58-Q-10	2 x 10	12.5	12.5	48	10	2 x 4.375	2 x 1.000	6	\$ 380.64

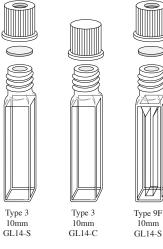
Fluorometer Screw Cap Cells, Closed and Septum

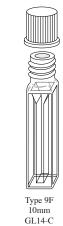
These fluorometer cells with the suffix GL14 are able to be used under anaerobic conditions. The cells with the GL14 suffix have a standard GL14 threaded top and cap which can be either a septum cap, GL14-S, or a plain closed cap, GL14-C.



Screw caps to fit	GL14 threaded cells	. Available as	6
either closed cap	or septum seal cap.		
Cat. No	Description	Price, each	
GL14-C	Closed cap	\$ 5.79	\geq
GL14-S	Septum seal cap	5.79	J
GL14/SI	Septum Insert	2.32	







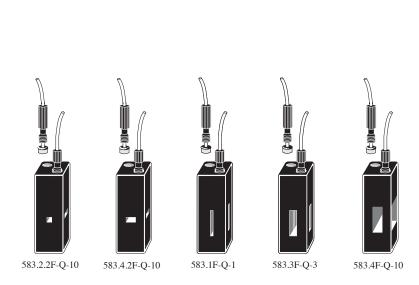
10mm

Catalog	Pa	ath Length	ı Ez	xterior, 1	mm	Interio	or, mm	Nominal	Polisł	ied	Price
Number	Description	mm	Width	Length	Height	Width	Length	Vol. ml	Windows	Bas	e each
Special Optical	Glass windows, Useable ra	nge: 334 t	o 2500 i	nm							
3-SOG-10-GL14-	C Closed Cap, Fluorometer	10	12.5	12.5	68	10	10	3.500	4	1	\$ 249.17
Spectrosil [®] Far	UV Quartz windows, Usea	ible range:	: 170 to	2700 nn	n						
3-Q-10-GL14-C	Closed Cap, Fluorometer	10	12.5	12.5	68	10	10	3.500	4	1	\$ 327.94
9F-Q-10-GL14-C	Closed Cap, Semi-Micro,	F 10	12.5	12.5	68	4	10	1.400	4	1	428.76
Special Optical	Glass windows, Useable ra	nge: 334 t	o 2500 i	nm							
3-SOG-10-GL14-	S Septum Cap, Fluorometer	r 10	12.5	12.5	68	10	10	3.500	4	1	\$ 249.17
Spectrosil [®] Far	UV Quartz windows, Usea	ible range:	170 to	2700 nn	n						
3-Q-10-GL14-S	Septum Cap, Fluorometer	r 10	12.5	12.5	68	10	10	3.500	4	1	\$ 327.94
9F-Q-10-GL14-S	Septum Cap, Semi-Micro	,F 10	12.5	12.5	68	4	10	1.400	4	1	428.76

Fluorometer Flow Through

Type 583-F range of fluorometer flow cells is designed to fit most standard fluorometers. The inlet/outlet tubes are connected with a threaded M6 connector with PTFE tubing attached. A pair of M6 connectors is supplied with the type 583 cell. The cells have three clear windows. The excitation beam passes through the cell, which also allows the cell to be used for absorption spectroscopy as well. The emmission window is at 90 degrees to the excitation windows.

The cells are available in several configurations offering a range of sample volumes. The 'Z' dimension is the distance from the bottom of the cell holder to the center of the excitation beam. It is important to match the cell 'Z' dimension with that of your instrument.



'Z' Dimensions for s	some fluorometers
	Z' Dimension:
Hitachi [®] varie	s by instrument
Jasco [®]	18mm
Molecular Devices [®]	15mm
Ocean Optics [®]	15mm
Perkin-Elmer [®]	15mm
Pharmacia [®]	15mm
PTI (Photon Technolog	y) [®] 15mm
Shimadzu [®]	15mm
SLM/Spectronics [®]	15mm
Spectra Max [®]	15mm
Spex [®]	15mm
StellarNet [®]	15mm
TSS [®]	15mm
Varian [®]	20mm



Flow cell Tubulation dimensions:										
Туре	OD	ID	Length							
Non-Threaded:	3.5mm	2.2mm	10mm							
M6	1.6mm	1mm	400mm							

Extra M6 tubing sets may be ordered.

Each set has one inlet and one outlet tube each with an M6 connector. The tubing supplied is approximately 1.5 meters long.

Catalog#DescriptionPrice/setM6-SetM6 Inlet/Outlet tubes\$ 101.32

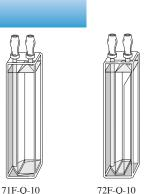
Catalog Number	Path Length mm		xterior, 1 Length		1		ber, mm Height	'Z' Dim mm	Nominal Vol ml	Polished Windows	Price per cell
Spectrosil [®] F	ar UV Quartz	windows	, Useabl	e range: .	170 to 270	0 nm					
583.2.2F-Q-10/	Z15 10	12.5	12.5	35	2	10	2	15	0.040	3	\$ 829.63
583.2.2F-Q-10/	Z20 10	12.5	12.5	35	2	10	2	20	0.040	3	829.63
583.4.2F-Q-10/	Z15 10	12.5	12.5	35	4	10	2	15	0.080	3	858.08
583.4.2F-Q-10/	Z20 10	12.5	12.5	35	4	10	2	20	0.080	3	858.08
583.1F-Q-1/Z1	5 1	12.5	12.5	35	1	1	11	15	0.011	3	858.08
583.3F-Q-3/Z1	5 3	12.5	12.5	35	3	3	11	15	0.100	3	870.20
583.4F-Q-10/Z	15 10	12.5	12.5	35	4	10	11	15	0.440	3	906.14



Fluorometer Flow Through

Fluorometer cells Type 46F and 47F (Semi-Micro) are for inline continuous flow type applications, usually measuring at one wavelength. Samples normally flow from the bottom to the top.

Types 71F and 72F (Semi-Micro) fluorescent cells have long windows and will fit normal cell holders. They can be used with instruments of any 'Z' dimension and are particularly suitable for any application where sample volume is not critical.





							x				
Catalog Number	Path Length mm		xterior, 1 Length		-		ber, mm Height	'Z' Dim mm	Nominal Vol ml	Polished Windows	Price per cell
Spectrosil [®] F	ar UV Quartz v	windows	, Useabl	e range: i	170 to 270	0 nm				Standar	d in-Line
46F-Q-10	10	12.5	12.5	45	10	10	40	all	4.000	4 Semi-Micr	\$ 602.52 o in-Line
47F-Q-10	10	12.5	12.5	45	4	10	40	all	1.600 Reci	4 tangular lon	\$ 702.73 g window
71F-Q-10	10	12.5	12.5	48	7	10	40	all Recta	3.000 ngular lon g	3 g window Se	\$ 626.88 mi-Micro
72F-Q-10	10	12.5	12.5	48	4	10	40	all	1.800	3	\$ 650.03

Fluoresence Reference Set

Molecular fluorescence spectroscopy is a sensitive and often selective technique. Unlike absorption spectrophotometry, it is not an absolute technique: instruments therefore require calibration before every series of measurements. This may be achieved using a stable reference material, which should absorb and emit at similar wavelengths to the samples of interest. Use of the general purpose fluorescent reference material set type 6BF enables the day to day stability of fluoresence instruments to be verified.

The 6BF reference materials are not standards with absolute values, but a set of six relatively stable fluorescent materials in a polymethylmethacrylate matrix with which the stability of the instrument can be monitored. Four blocks exhibit broad band spectra which cover the normally used UV and visible region of the spectrum. Two blocks contain materials suitable for illustrating the selectivity of the technique as well as checking instrument resolution and wavelength calibration.



Acrylic polymer references for Fluoresence

Stability:	no degradation, no evaporation
Safety:	no chemicals to mix
Robust:	unbreakable, easy to store and use
For more information	ation call for our 6BF technical reference

Catalog Number 6BF

Description

Fluorescence Reference Set, 6 polymer blocks

Price per Set \$ 1,114.63

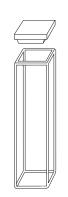
Starna Cells, Inc (800) 228-4482

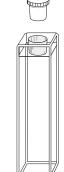
33


Dye Laser Cells

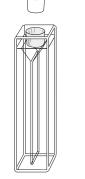
Dye Laser Cells must be made extremely accurate with a surface flatness which extends to the edge of the cell. Many of the fluorometer type of cells illustrated in this catalog may be used for laser applications. However, to ensure their optical flatness, fluorometer cells must be polished to more exacting tolerances. The Dye Laser Cells have a window polish of 20/10 Scratch/Dig and are given the prefix **DLC**.

Specifically designed cells for laser applications are listed below. The DLC-3-Q-10 is supplied with a PTFE lid while the other dye laser cells shown in the top row are supplied with a PTFE stopper. The DLC300-Q-20 and DLC300-Q-40 are supplied without a lid.

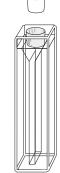












DLC-3-Q-10

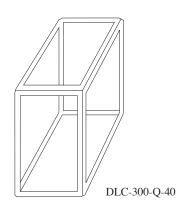
DLC-23-Q-10 DLC-29F-Q-10

DLC-28.05F-Q-10

DLC-28.1F-Q-10 D

DLC-28F-Q-10





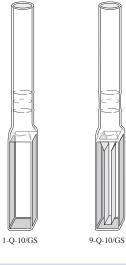
Catalog	Path Length	Ex	terior, n	ım	Interi	or, mm	Nominal	Polish	ed	Price
Number	mm	Width	Length	Height	Width	Length	Vol. ml	Windows	Base	per cell
Spectrosil [®] F	ar UV Quartz win	idows, Use	eable ran	ge: 170 to	2700 nm					
DLC-3-Q-10	10	12.5	12.5	45	10	10	3.500	4	1	\$ 340.12
DLC-23-Q-10	10	12.5	12.5	48	10	10	3.500	4	1	392.82
DLC-29F-Q-10	10	12.5	12.5	48	4	10	1.400	4	1	459.41
DLC-28.05F-Q	-10 10	12.5	12.5	48	0.5	10	0.175	4	1	535.93
DLC-28.1F-Q-1	10 10	12.5	12.5	48	1	10	0.350	4	1	555.11
DLC-28F-Q-10	10	12.5	12.5	48	2	10	0.700	4	1	512.11
	20	26	26	40	20	20	12,000	4		1 0 6 9 2 2
DLC-300-Q-20		26	26	40	20	20	12.000	4	no S	5 1,068.32
DLC-300-Q-40	40	26	46	40	20	40	24.000	4	no	1,275.81

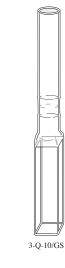


~ . .

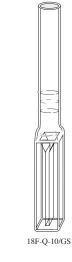
Cells with Quartz to Pyrex Graded Seal

Quartz to Pyrex graded seals can be fused to most rectangular quartz cells, allowing them to be joined to other borosilicate apparatus. The price indicated is for the graded seal, the cost of fusing to a cell plus the cost of the chosen cell. The dimensions of the normal graded seals used are OD 10 mm, ID 8 mm, Length 70mm.





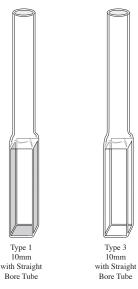
18-Q-10/GS



Catalog	Path Length	Ex	xterior, n	ım	Interi	or, mm	Nominal	Polished	Price
Number	mm	Width	Length	Height	Width	Length	Vol. ml	Windows	per cell
Spectrosil [®] H	Far UV Quartz win	dows, Us	eable ran	nge: 170 to	2700 nm				
1-Q-10/GS	10	12.5	12.5	115	10	10	3.500	2	\$ 273.48
9-Q-10/GS	10	12.5	12.5	115	4	10	1.400	2	332.51
18-Q-10/GS	10	12.5	12.5	115	2	10	0.700	2	340.12
3-Q-10/GS	10	12.5	12.5	115	10	10	3.500	5	340.12
9F-Q-10/GS	10	12.5	12.5	115	4	10	1.400	5	464.04
18F-Q-10/GS	10	12.5	12.5	115	2	10	0.700	5	495.35

Cells with Straight Bore Tube

Straight bore tubes in a range of sizes can be attached to most cells. Quartz tubes can be fused to quartz cells but for Glass materials, the tube and the cell need to be fabricated from borosilicate glass. Prices quoted are for the cost of the tube and fusing it to the cell plus the original cell cost. The dimensions of the standard tubes supplied are OD 10 mm, ID 8 mm, Length 70mm.



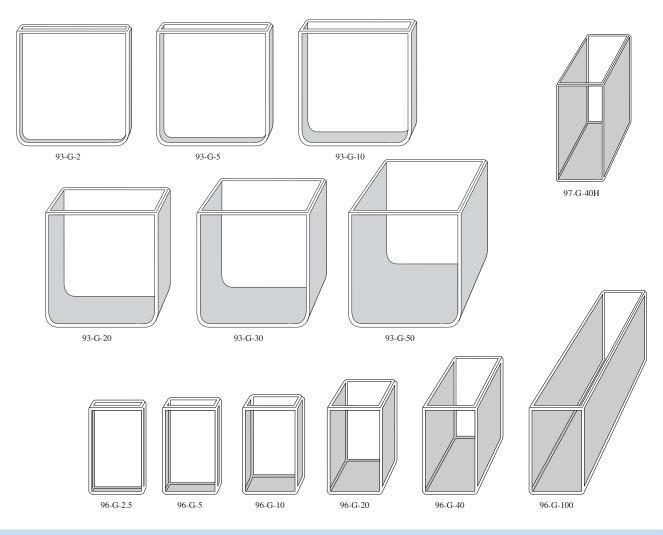
9F-Q-10/GS

Catalog Number	Path Length mm		xterior, m Length		Interi Width	or, mm Length	Nominal Vol. ml	Polished Windows	Price per cell	
Special Optico	al Glass windows,	Useable	range: 32	0 to 2500 i	nm					
1-SOG-10/SBT		12.5	12.5	115	10	10	3.500	2	\$ 208.59	
Spectrosil [®] F	Spectrosit [®] Far UV Quartz windows, Useable range: 170 to 2700 nm									
1-Q-10/SBT	10	12.5	12.5	115	10	10	3.500	2	\$ 261.29	
3-Q-10/SBT	10	12.5	12.5	115	10	10	3.500	5	327.94	



Colorimeter Cells

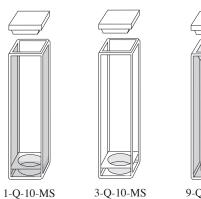
Colorimeter cells are fully fused glass cells for use with colorimeters. Each cell has two polished windows and an open top with no cover.

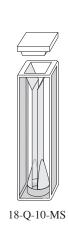


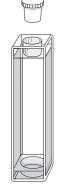
Catalog	Path Length	E	xterior, m	ım	Interio	or, mm	Nominal	Polished	Price
Number	mm	Width	Length	Height	Width	Length	Vol. ml	Windows	per cell
For use wit	h: Hunter Colori	imeter, AC	S, Data C	Color and o	others				
93-G-2	2	55	2	56	51	2	25	2	\$ 237.59
93-G-5	5	55	9	56	51	5	12.5	2	190.95
93-G-10	10	55	14	56	51	10	25	2	172.65
93-G-20	20	55	24	56	51	20	50	2	213.22
93-G-30	30	55	34	56	51	30	75	2	297.23
93-G-50	50	55	54	56	51	50	125	2	345.31
For use wit	h: CP method an	d general	colorime	tric work					
97-G-40H	40	20	44	45	16	40	25	2	\$ 93.82
For use wit	h: Absorptiomete	rs							
96-G-2.5	2.5	28	8.5	40	24	2.5	1.8	2	\$ 49.83
96-G-5	5	28	11	40	24	5	3.6	2	49.83
96-G-10	10	28	16	40	24	10	7.2	2	49.83
96-G-20	20	28	26	40	24	20	14	2	70.67
96-G-40	40	28	46	40	24	40	28	2	93.93
96-G-100	100	28	106	40	24	100	70	2	149.50

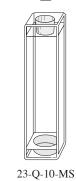
36


Cells for use with Magnetic Stirrers














ш

9-Q-10-MS

This range of spectrophotometer cells is designed specifically for use with magnetic stir bar type stirrers. The circular recess in the bottom both contains the stir bar and increases the stirring efficiency. Cells are supplied with a PTFE lid or stopper as pictured. 21-Q-10-MS

29-Q-10-MS

28-Q-10-MS

Catalog Number	Description	Windows Clear	Material	Nominal Volume	Price per cell
1-Q-10-MS	Stirring Cell, Standard Rectangular	2	Far UV Quartz	3.5	\$ 213.22
3-Q-10-MS	Stirring Cell, Fluorometer Rectangular	4	Far UV Quartz	3.5	304.18
9-Q-10-MS	Stirring Cell, Semi-Micro Rectangular	2	Far UV Quartz	1.8	280.37
18-Q-10-MS	Stirring Cell, Micro Rectangular	2	Far UV Quartz	0.9	304.18
21-Q-10-MS	Stirring Cell, Standard with Stopper	2	Far UV Quartz	3.5	273.48
23-Q-10-MS	Stirring Cell, Fluorometer with Stopper	4	Far UV Quartz	3.5	368.46
29-Q-10-MS	Stirring Cell, Semi-Micro with Stopper	2	Far UV Quartz	1.8	316.31
28-Q-10-MS	Stirring Cell, Micro with Stopper	2	Far UV Quartz	0.9	332.51
MSB-5X2	Magnetic Stirring Bars for above cells, 5m	n x 2mm, 10/Pack			\$ 49.83/pack
MSB-6X1.5	Magnetic Stirring Bars for above cells, 6mr	n x 1.5mm, 10/Pack			\$ 49.83/pack
MSB-6X3	Magnetic Stirring Bars for above cells, 6mr	n x 3mm, 10/Pack			\$ 49.83/pack

Magnetic Stirrer

Spinette Magnetic Cell Stirrer

The Spinette cell stirrer is a simple solution to mixing solutions inside of a spectrophotometer or fluorometer cell. The spinette drives a small electronic magnetic stirrer which has the same exterior dimension as a normal cell and is only 5mm thick. It is placed into the bottom of the cell compartment, the cell is then placed on top of the magnet drive. A ribbon connector is brought up the non-transmitting side of the cell and then connected into the spinette controller. A standard cell is fully mixed within 4 seconds. The spinette works well with any standard cell with a 10mm x 10mm interior or with any of the special stirring cells as listed above. Each spinette comes complete with one stir bar, electronic magnet driver, ribbon cable and 120V AC controller.

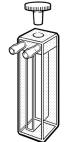


Catalog Number	Description	Price
9400	Spinette Cell Stirrer	\$ 893.96 ea.
MSB-5X2	Magnetic Stirring Bars, 5 x 2mm, 10/Pack	49.83/pk
MSB-6X1.5	Magnetic Stirring Bars, 6 x 1.5mm, 10/Pack	49.83/pk
MSB-6X3	Magnetic Stirring Bars, 6 x 3mm, 10/Pack	49.83/pk
	www.starnacells.com	37

Constant Temperature Cells

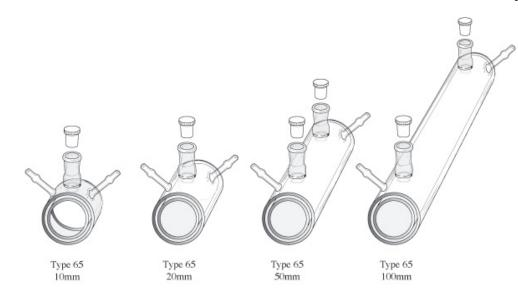
Constant temperature cell Types 62, 63 and 65 are designed with a separate chamber surrounding the sample compartment through which a temperature controlling fluid can be circulated to keep the sample at a specific temperature. Type 62 cells have connection tubes exiting from the top, Type 63 on the front face and Type 65 on the upper portion of the cell. The light beam of the spectrophotometer is not intended to pass through the water jacket. PTFE stoppers are supplied as pictured.





Type 63

Type 62



Catalog Number	Path Length mm		xterior, r Length	nm Height	1		ber, mm 1 Height	Overall Height	Nominal Vol ml	Polished Windows	Price per cell
Spectrosil [®] Fo 62-Q-10	ar UV Quartz v 10	windows 12.5	, Useabl 12.5	e range: 1 48	70 to 270	0 nm 10	40	60	Rectangula 1.520	e r, Vertical Fl 2	low Tubes \$ 507.54
63-Q-10	10	12.5	12.5	48	4	10	40	Re 60	ectangular, 1 1.520	Horizontal Fl 2	<i>ow Tubes</i> \$ 507.54

Catalog	Path Length	Exterior	, mm	Sample Cha	mber, mm	Overall	Nominal	Polished	Price
Number	mm	Diameter	Length	Diameter	Length	Height	Vol ml	Windows	per cell
Spectrosil [®]	Far UV Quartz w	vindows, Usea	ble range: 1	70 to 2700 nm				(Cylindrical
65-Q-0.01	0.01	22	20	10	0.01	32	0.737	2	\$ 1,079.90
65-Q-0.1	0.1	22	20	10	0.1	32	0.747	2	888.73
65-Q-1	1	22	20	10	1	32	0.849	2	774.62
65-Q-2	2	22	20	10	2	32	0.962	2	757.75
65-Q-5	5	22	20	10	5	32	1.300	2	710.34
65-Q-10	10	22	20	13	10	32	0.825	2	356.88
65-Q-20	20	22	20	13	20	32	1.650	2	399.76
65-Q-50	50	22	50	13	50	32	4.125	2	535.93
65-Q-100	100	22	100	13	100	32	8.250	2	650.03



Cell Cleaning Suggestions

Why Clean Cells?

Clean cells are the foundation of any spectrophotometric or fluorometric analysis. The residue from previous analysis will cause inaccuracies, low sensitivity and lack of precision. More important, it will waste your time! Also inspect the condition of the cells. If they are cracked, chipped or scratched it is important to replace the cells with new ones as your time is more valuable than the cost of new cells.

How to Clean Cells: It is important to determine the residual material in the cell that needs to be removed. The table below will give you some suggestions for cleaning:

Solvent	Material	Suggested Cleaning Methods			
Aqueous	Protein, DNA, Biologics	Warm water with detergent, Dilute acid rinse, Copious water rinse			
Aqueous	Salt solution	Warm water Acid rinse, copious water rinse			
Aqueous	Basic solutions	Warm water with detergent, Dilute acid rinse, Copious water rinse			
Organic	Oil based	Rinse with solvent, Warm water with detergent, Dilute acid rinse, Copious water			
rinse					
Organic	Alcohol solutions	Rinse with solvent, Copious water rinse			
Organic	Acidic solutions	Rinse with solvent, Copious water rinse			
Organic	Basic solutions	Rinse with solvent, Dilute acid rinse, Copious water rinse			
Fluorescence measurements - Clean cells in Nitric Acid (5M) use a copious water rinse immediately before use.					

General Considerations:- Keeping cell clean while in use is the most important element of a long, useful Cell life. During the day, never let your cells dry out. If you keep them in a water or solvent bath between usage, the material that you are using will not have a chance to dry out and stick. Use only lens cleaning paper or fine cloth to wipe the optical surfaces, most paper products contain wood fibres which may scratch or damage the cell face or surface. At the end of the day, ensure all cells are well cleaned and store in a suitable container after drying.

Definitions

Dilute Acid	Dilute Hydrochloric acid (2M) or Nitric Acid (2M)
Acid	Hydrochloric (5M) acid or Nitric Acid (5M) (see note below)
Solvent rinse	Rinse with the solvent that solvated your sample in the first place!
Copious water rinse	Use a pure water like deionized, distilled or RO and rinse at least 10 times
Detergent	Use a neutral pH detergent if available but dilute acid wash and water rinse to remove detergent residues

Important Exceptions:

5M Nitric acid: Do not use this treatment on Anti-reflection or mirror coated cells

Ultrasonic Cleaners: We do not recommend the use of ultrasonic cleaning baths with cells. Each bath generates a different frequency and if your bath operates at the resonant frequency of a cell, the cell will break. We do not warranty our cells for cleaning in an ultrasonic cleaner.

Cell Holder for Infrared Instruments

Cell Holder, long path length

Cell holders Type CH-1/50 and CH-1/100 are for rectangular cells up to 50 and 100mm path lengths respectively. All come complete with a 3" x 2" back plate to fit standard Infrared instrument holders.

Cat. No	Description	Price, each
CH-1/50	Rectangular to 50mm	\$ 340.12
CH-1/100	Rectangular to 100mm	416.58

