
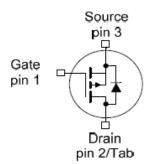


# LTspice Model PMOS Infineon IPD50P04P4L-11





## **Model Information**

Model A macro model based on BSIM3 model

Call Name MDC\_IPD50P04P4L-11\_LT

Pin Assign 1:G 2:D 3:S

File List Model Library MDC\_IPD50P04P4L-11\_LT01.lib

Model Report MDC\_IPD50P04P4L-11\_LT.pdf (this file)

**Verified Simulator Version** 

Note

LTspice version XVII

#### References

The information which was used for modeling is as follow:

[Data Sheet]

Date/Version
 Product name
 06.08.2010 Rev. 1.0
 IPD50P04P4L-11

■Company name Infineon Technologies AG

● Characteristics IdVds[Vgs],Rds(on)Id[Vgs],IdVgs[Temp],Rds(on)Temp[Id],Vt

hTemp[Id],CapacitanceVds[Cname],IsVsd[Temp],BvTemp[ir],VgsQg[Vdd],SwitchingIdd[Tname],Trrlf[Ir],Qrrlf[Ir],Switching

Waveform, TrrWaveform

#### Simulation Range

This table shows the range of evaluated simulation range that was not occurs any convergence problems in this area.

Item	Range			Unit
	Min.		Max.	
Drain-source voltage (DC)	0	to	-40	V
Gate-source voltage (DC)	16	to	-16	V
Temperature	-55	to	175	deg C



**Model Functions Table** 

# **MOSFET**

O:Implemented

×: Not Implemented

—: Not applicable

## RANK=1

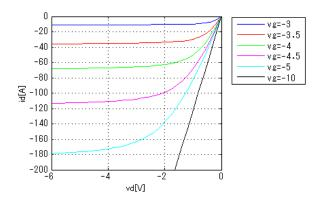
	IVAININ-1	
Functions	RANK	Implemented
ID-VDS-VGS	1	0
ID-VGS(Temp)	1	0
RDS(on)	1	0
Capacitance	1	0
Gate Charge	1	0
IS-VSD(Forward)	1	0
Reverse recovery	1	0
Switching(Typ.)	1	0
Bv	1	0
Yfs	1	_
Vth	1	0



Simulation results are following. Explanatory notes — : simulated

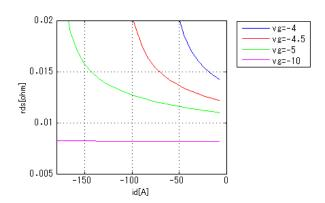
#### IdVds[Vgs]

Temp = 25degC



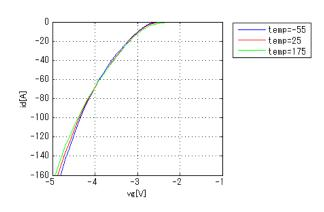
#### Rds(on)Id[Vgs]

Temp = 25degC



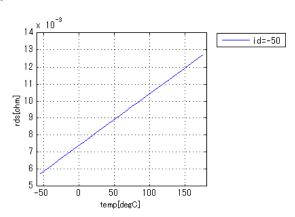
#### IdVgs[Temp]

Vds = -6V



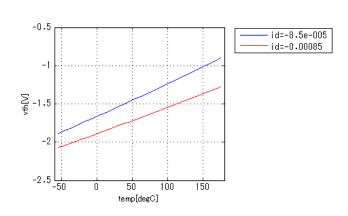
#### Rds(on)Temp[Id]

Vgs = -10V



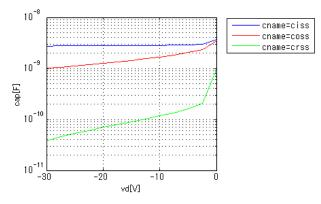
#### VthTemp[Id]

Vd = Vg



#### CapacitanceVds[Cname]

freq = 1000000Hz

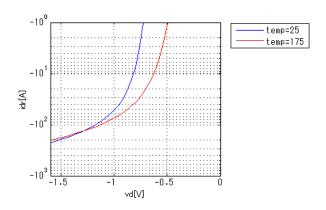




Simulation results are following. Explanatory notes — : simulated

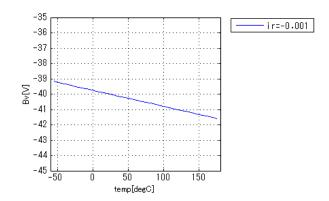
#### IsVsd[Temp]

vg = 0V



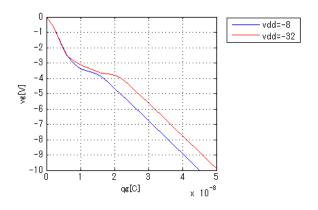
#### BvTemp[ir]

ir = -0.001A



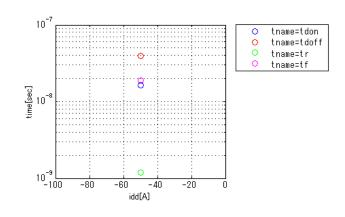
#### VgsQg[Vdd]

Id = -50A



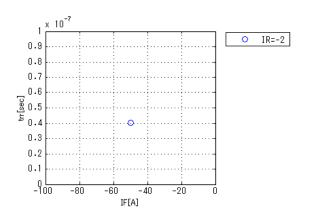
## Switchingldd[Tname]

vgg = -10V, vdd = -50V, RGG = 3.5ohm



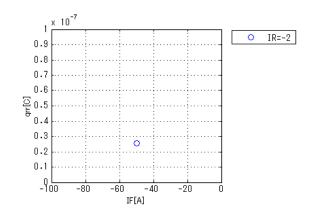
#### Trrlf[Ir]

vdd = -20V, didt = 100A/us, Temp = 25degC



#### Qrrlf[lr]

vdd = -20V, didt = 100A/us, Temp = 25degC



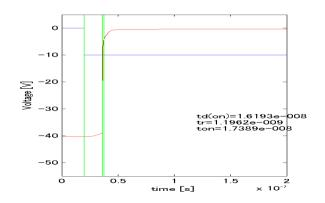


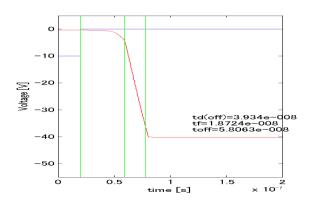
Simulation results are following.

Explanatory notes — : simulated

#### Switching Waveform ( Blue : INPUT Red : OUTPUT )

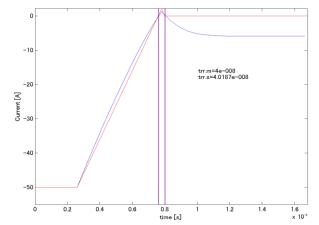
vgg = -10V, vdd = -50V, RGG = 3.5ohm, Temp = 25degC, Idd = -50A





#### Trr Waveform ( Red : Datasheet Blue : Simulation )

didt = 100A/us, vdd = -20V, if = -50A, ir = -2A





#### **DISCLAIMER**

- 1. This SPICE (Simulation Program with Integrated Circuit Emphasis) model and its content (the "Contents") are copyright of MoDeCH Inc. All rights reserved. Any redistribution or reproduction of any or all part of the Contents in any form is prohibited without express written permission made by MoDeCH Inc.
- MoDeCH Inc. as licensor (the "Licensor") hereby grants to you, as licensee (the "Licensee"), a nonexclusive, non-transferable license to use the Contents as long as you abide by the terms and conditions of this DISCLAIMER.
- 3. The Licensee is not authorized to sell, loan, rent and redistribute or license the Contents in whole or in part, or in modified form, to anyone.
- 4. The Licensor shall in no way be liable to the Licensee or any third party for any loss or damage (including ,but not limited to, lost profits, or other incidental, consequential, or punitive damages), however caused (including through negligence) which may be directly or indirectly suffered from, arising out of, or in connection with, any use of the Contents.
- 5. Notwithstanding anything contained in this DISCLAIMER, in no event shall Licensor be liable for any claims, damages or loss which may arise from the modification, combination, operation or use of the Contents with the Licensee's computer programs.
- 6. The Licensor does not warrant that the Contents will function in any environment.
- 7. The Contents may be changed or updated without notice. MoDeCH Inc. may also make improvements and/or changes in the products, pricing and/or the programs related to the Contents at any time without notice.



MoDeCH Inc.

**Head Office** 

Location: 5-15 Yokoyama-cho, Hachioji-Shi, Tokyo 192-0081, Japan

Tel:+81-42-656-3360

E-Mail:model-on-support@modech.co.jp

URL:http://www.modech.com/en/