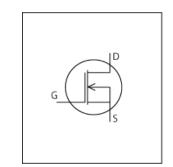


LTspice Model NMOS Infineon IRFH5025TRPBF



Model Information

Model A macro model based on BSIM3 model

Call Name MDC_IRFH5025TRPBF_LT Pin Assign 1:S 2:S 3:S 4:G 5:D 6:D 7:D 8:D

File List Model Library MDC_IRFH5025TRPBF_LT02.lib

Model Report MDC_IRFH5025TRPBF_LT.pdf (this file)

Verified Simulator Version

Note

LTspice version XVII

References

The information which was used for modeling is as follow:

[Data Sheet]

Date/Version May 19,2015Product name IRFH5025TRPBF

●Company name Infineon Technologies AG

Characteristics IdVds[Vgs],IdVds[Vgs]2,IdVgs[Temp],NormRds(on)Temp[Id], CapacitanceVds[Cname],VgsQg[Vdd],VthTemp[Id],Rds(on)V

gs[Temp],SwitchingIdd[Tname],Trrlf[Ir],Qrrlf[Ir],SwitchingWa

veform, TrrWaveform

Simulation Range

This table shows the range of evaluated simulation range that was not occurs any convergence problems in this area.

Item	Range			Unit
	Min.		Max.	
Drain-source voltage (DC)	0	to	250	V
Gate-source voltage (DC)	-20	to	20	V
Temperature	-55	to	150	deg C



MOSFET

O: Implemented

×: Not Implemented
—: Not applicable

Model Functions Table RANK=1

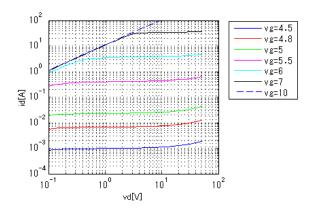
	KANK=1	
Functions	RANK	Implemented
ID-VDS-VGS	1	0
ID-VGS(Temp)	1	0
RDS(on)	1	0
Capacitance	1	0
Gate Charge	1	0
IS-VSD(Forward)	1	_
Reverse recovery	1	0
Switching(Typ.)	1	0
Bv	1	_
Yfs	1	_
Vth	1	0



Simulation results are following. Explanatory notes — : simulated

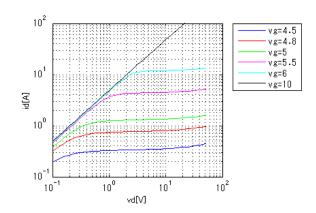
IdVds[Vgs]

Temp = 25degC



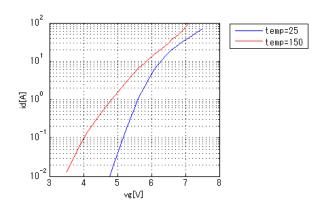
IdVds[Vgs]2

Temp = 150degC



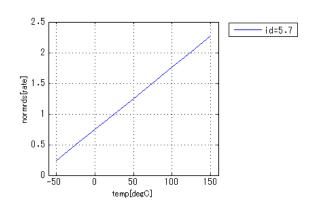
IdVgs[Temp]

Vds = 50V



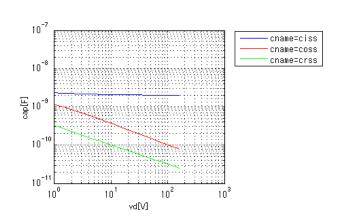
NormRds(on)Temp[Id]

Vgs = 10V



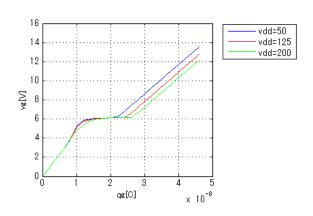
CapacitanceVds[Cname]

freq = 1000000Hz



VgsQg[Vdd]

Id = 5.7A

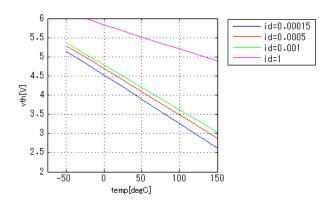




Simulation results are following. Explanatory notes — : simulated

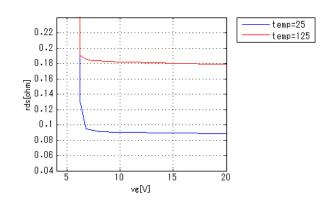
VthTemp[ld]

Vd = Vg



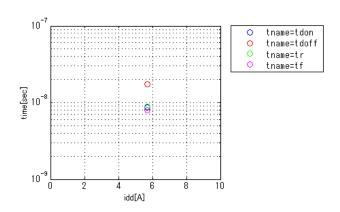
Rds(on)Vgs[Temp]

Id = 5.7A



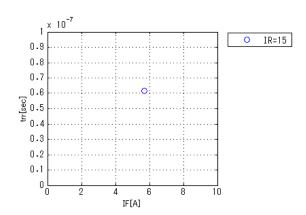
SwitchingIdd[Tname]

vgg = 10V, vdd = 125V, RGG = 1.80hm



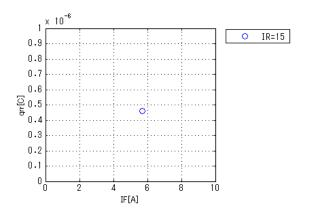
Trrlf[lr]

vdd = 125V, didt = 500A/us, Temp = 25degC



Qrrlf[lr]

vdd = 125V, didt = 500A/us, Temp = 25degC

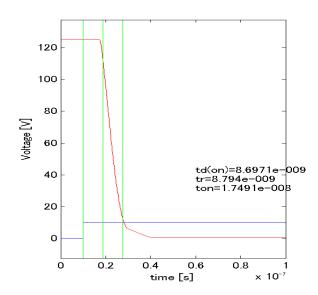


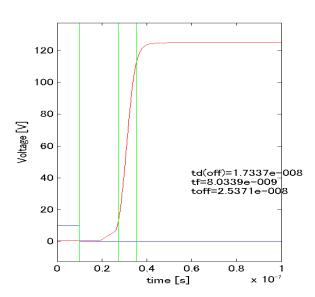


Simulation results are following. Explanatory notes — : simulated

Switching Waveform (Blue : INPUT Red : OUTPUT)

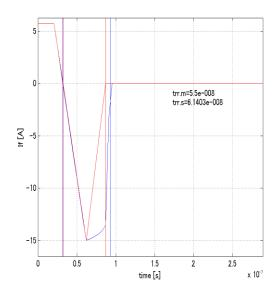
vgg = 10V, vcc = 125V, RGG = 1.8ohm, Temp = 25degC, Ic = 5.7A





Trr Waveform (Red: Datasheet Blue: Simulation)

didt = 500A/us, vcc = 500V, if = 5.7A, ir = 15A





DISCLAIMER

- 1. This SPICE (Simulation Program with Integrated Circuit Emphasis) model and its content (the "Contents") are copyright of MoDeCH Inc. All rights reserved. Any redistribution or reproduction of any or all part of the Contents in any form is prohibited without express written permission made by MoDeCH Inc.
- MoDeCH Inc. as licensor (the "Licensor") hereby grants to you, as licensee (the "Licensee"), a nonexclusive, non-transferable license to use the Contents as long as you abide by the terms and conditions of this DISCLAIMER.
- 3. The Licensee is not authorized to sell, loan, rent and redistribute or license the Contents in whole or in part, or in modified form, to anyone.
- 4. The Licensor shall in no way be liable to the Licensee or any third party for any loss or damage (including ,but not limited to, lost profits, or other incidental, consequential, or punitive damages), however caused (including through negligence) which may be directly or indirectly suffered from, arising out of, or in connection with, any use of the Contents.
- 5. Notwithstanding anything contained in this DISCLAIMER, in no event shall Licensor be liable for any claims, damages or loss which may arise from the modification, combination, operation or use of the Contents with the Licensee's computer programs.
- 6. The Licensor does not warrant that the Contents will function in any environment.
- 7. The Contents may be changed or updated without notice. MoDeCH Inc. may also make improvements and/or changes in the products, pricing and/or the programs related to the Contents at any time without notice.



MoDeCH Inc.

Head Office

Location: 5-15 Yokoyama-cho, Hachioji-Shi, Tokyo 192-0081, Japan

Tel:+81-42-656-3360

E-Mail:model-on-support@modech.co.jp

URL:http://www.modech.com/en/