

# LTspice Model Inductor Built-in Step-Down DC/DC Converters TOREX SEMICONDUCTOR LTD. XCL205A333CR-G

## **Model Information**

Model A macro model

Call Name MDC\_XCL205A333\_LT

Pin Assign1:Lx 2:Vss 3:Vout/FB 4:CE/MODE 5:Vss 6:VIN 7:L1 8:L2File ListModel LibraryMDC\_ XCL205A333CR-G \_LT01.lib

Model Report MDC\_ XCL205A333CR-G \_LT.pdf (this file)

Verified Simulator Version

Note

LTspice XVII

#### References

The information which was used for modeling is as follow:

[Data Sheet]

Date/Version JTR2801-015Product name XCL205A333CR-G

Company name TOREX

[Characteristics listed]

CharacteristicsFixed PWM control

Current Limit
UVLO Protection

Soft Start

CE/MODE Pin Function

#### Simulation Condition

This table shows the range of evaluated simulation range that was not occurs any convergence problems in this area.

Item	Condition	Unit
Temperature	25	deg C



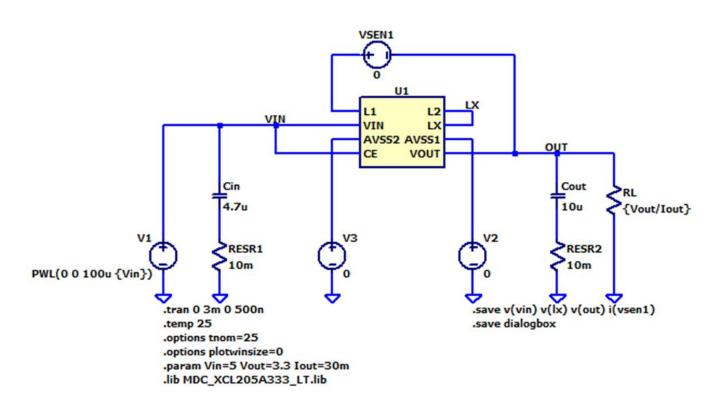
## **Model Functions Table**

Functions	Implemented
Fixed PWM control	0
Current Limit	0
UVLO Protection	0
Soft Start	0
CE/MODE Pin Function	0



**V<sub>OUT</sub> Testbench** 

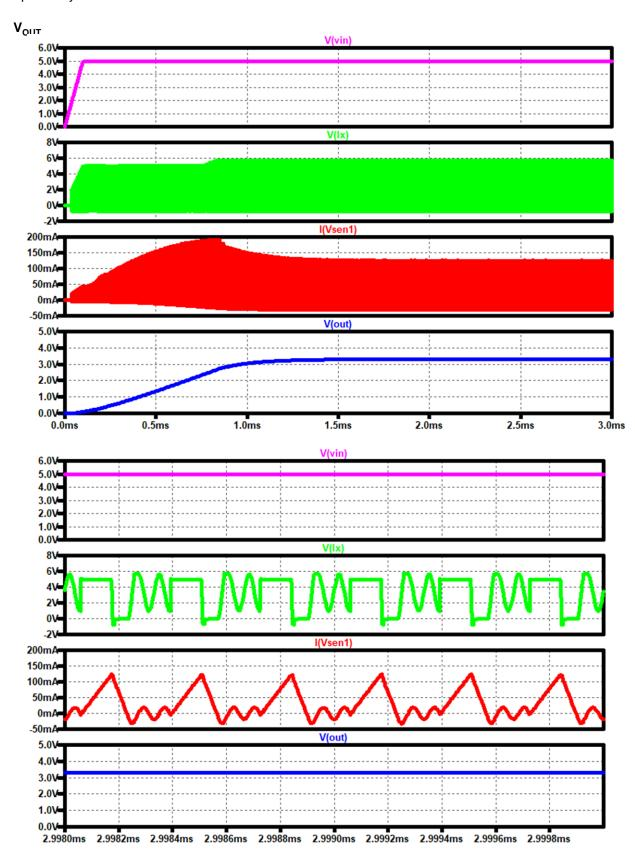
# **Referred to Data Sheet**



© 2021 MoDeCH inc. Feb 26,2021



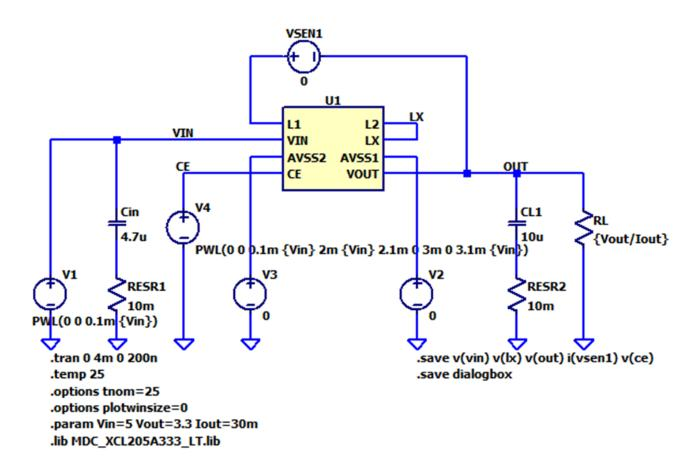
Simulation results are following. Explanatory notes — : simulated





#### **CE Function Testbench**

## **Referred to Data Sheet**

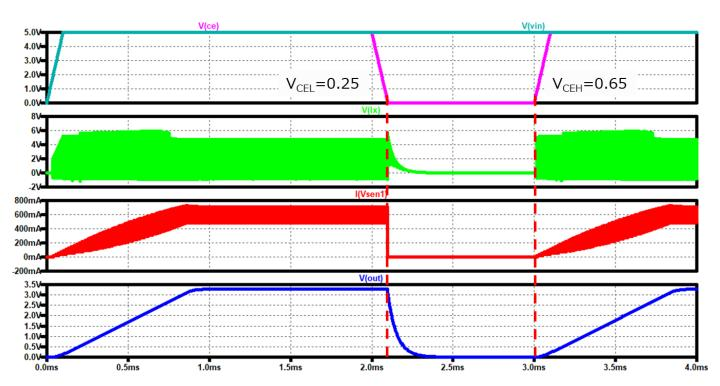


© 2021 MoDeCH inc. Feb 26,2021



Simulation results are following. Explanatory notes — : simulated

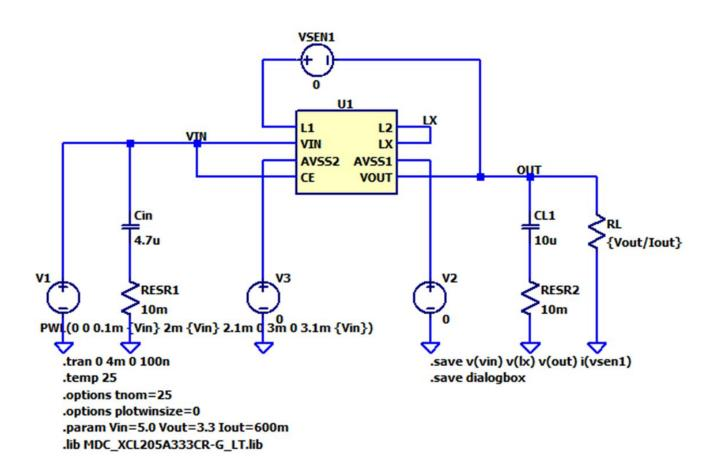
#### **CE Function**





#### **UVLO Protection Testbench**

# **Referred to Data Sheet**

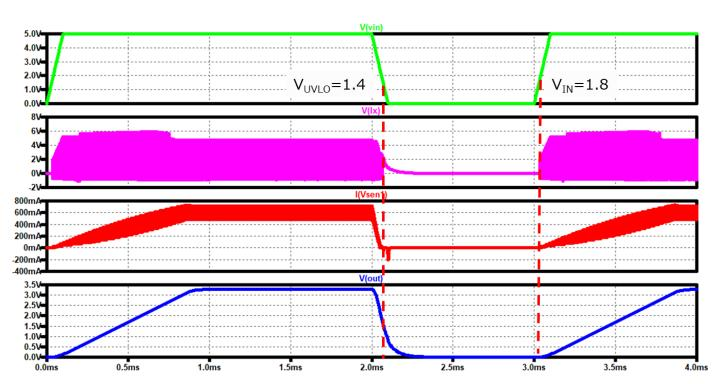


© 2021 MoDeCH inc. Feb 26,2021



Simulation results are following. Explanatory notes — : simulated

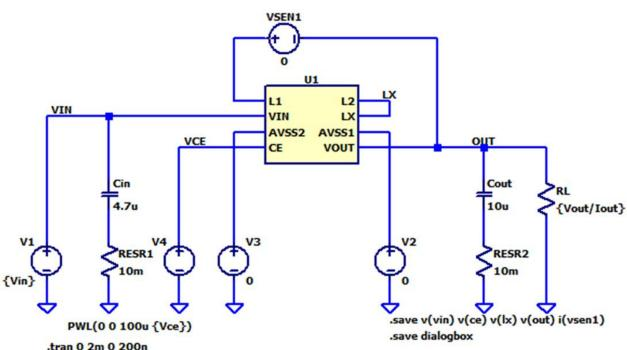
### **UVLO Protection**





#### **Soft Start Testbench**

# **Referred to Data Sheet**



.tran 0 2m 0 200n

.temp 25

.options tnom=25

.options plotwinsize=0

.param Vin=5 Vout=3.3 Iout=1m Vce=5

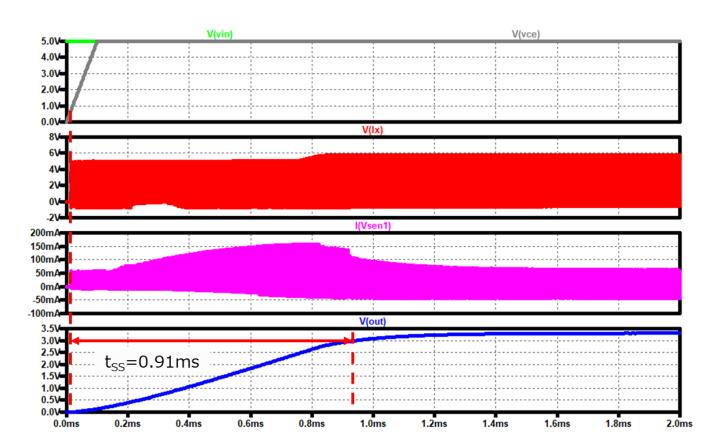
.lib MDC\_XCL205A333CR-G\_LT.lib

© 2021 MoDeCH inc. Feb 26,2021



Simulation results are following. Explanatory notes — : simulated

#### **Soft Start**



© 2021 MoDeCH inc. Feb 26,2021 Rev. 1.0



## **DISCLAIMER**

- 1. This SPICE (Simulation Program with Integrated Circuit Emphasis) model and its content (the "Contents") are copyright of MoDeCH Inc. All rights reserved. Any redistribution or reproduction of any or all part of the Contents in any form is prohibited without express written permission made by MoDeCH Inc.
- MoDeCH Inc. as licensor (the "Licensor") hereby grants to you, as licensee (the "Licensee"), a nonexclusive, non-transferable license to use the Contents as long as you abide by the terms and conditions of this DISCLAIMER.
- 3. The Licensee is not authorized to sell, loan, rent and redistribute or license the Contents in whole or in part, or in modified form, to anyone.
- 4. The Licensor shall in no way be liable to the Licensee or any third party for any loss or damage (including ,but not limited to, lost profits, or other incidental, consequential, or punitive damages), however caused (including through negligence) which may be directly or indirectly suffered from, arising out of, or in connection with, any use of the Contents.
- 5. Notwithstanding anything contained in this DISCLAIMER, in no event shall Licensor be liable for any claims, damages or loss which may arise from the modification, combination, operation or use of the Contents with the Licensee's computer programs.
- 6. The Licensor does not warrant that the Contents will function in any environment.
- 7. The Contents may be changed or updated without notice. MoDeCH Inc. may also make improvements and/or changes in the products, pricing and/or the programs related to the Contents at any time without notice.



MoDeCH Inc.

**Head Office** 

Location: 5-15 Yokoyama-cho, Hachioji-Shi, Tokyo 192-0081, Japan

Tel:+81-42-656-3360

E-Mail:model-on-support@modech.co.jp

URL:http://www.modech.com/en/

© 2021 MoDeCH inc. Feb 26,2021

11