

SHADE FACT&RY.

SHADE FACT&RY.

Longevity • Durability • User-friendly

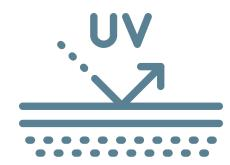
Umbrellas are the perfect solution to make "pockets" of shade, with multiple style options available.

Maximize personal outdoor spaces with shaded activity and lounging areas.





Shade Factory[®] offers high quality umbrellas featuring high UV light hour protection, strong aluminum or wood construction and easy function.



POLYESTER CANOPY

- •180 GRAM
- 1000 UV LIGHT HOUR
- SOLUTION DYED

FRAME & POLE



RUST FREE ALUMINUM



LIGHT TEAK OIL FINISH WOOD

COASTAL with SHADE FACTORY

Beige Breeze **59633**

Natural **Y99151**

Simply White **59631**

Midnight Blue **59626**

Navy Blue **59632**

Tahoe Blue **59625**



9FT ALUMINUM MARKET UMBRELLA

9' ALUMINUM MARKET UMBRELLA YOUR CHOICE OF COLORS

- 1000 UV LIGHT HOUR SOLUTION DYED POLYESTER
- RUST FREE ALL ALUMINUM CONSTRUCTION
- DURABLE THREADED POLE ATTACHMENT – NO WOBBLE!
- AUTO TILT CRANK FEATURE

ITEM DIMENSIONS

Length: **107.8 in.** Width: **107.8 in.** Height: **92.9 in.** Weight: **12.1 lb.**

40HQ: **2400** Case QTY: **1**

SILVA SFT ALLANDA ALLA

Hibiscus Red **59629**

Sunburst Orange **59627**

Sunflower Yellow **59630**

Spring Green **59634**

Evergreen **59613** Tahoe Blu **59625**





9FT WOOD MARKET UMBRELLA

9' WOOD MARKET UMBRELLA TWO COLORS AVAILABLE

- DOUBLE PULLEY OPENING SYSTEM
- LIGHT TEAK OIL FINISH
- 180 GRAM POLYESTER CANOPY WITH VENT (WITHOUT FLAPS)
- POLE DIA: 38MM
- 8 RIBS, RIB SIZE: 13 X 22MM

Natural **Y99151**

6

ITEM DIMENSIONS Length: 105.51 in. Width: 105.51 in. Height: 96.85 in. Weight: 12.13 lb.

40HQ: **2250** Case QTY: **1**



Shade Factory[®] offers high quality umbrella bases, available in multiple materials, weights and styles.

BASE CONSTRUCTION OPTIONS

SOLID GRANITE

CEMENT AND CERAMIC TILE

CONCRETE

POLYCRETE

ENVIROSTONE® RESIN

100% PLASTIC

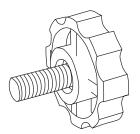
GHP'S PATENTED UMBRELLA BASE DESIGN HAS COMPLETELY REMOVED ALL SOURCES OF RUST.

Our newly reformatted umbrella base features a threaded umbrella post sheath which eliminates the metal bolt that harnesses the post to the base, leaving patio surfaces pristine.

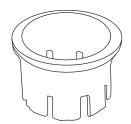
RUST-FREE

STABILIZING HOLDER UMBRELLA BASE DESIGN

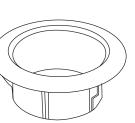
The average umbrella base allows the umbrella post room to lean and teeter within the base, but GHP umbrella bases feature a stabilizing holder that guides the umbrella pole into a centered and upright position.



TENSION SCREW



ADAPTER RING



PLASTIC TOP



SELF-STRAIGHTENING CUP KEEPS POLES STRAIGHT



6 **5**| B MOSAIC UMBRELLA BASE





65 LB MOSAIC UMBRELLA BASE

39013A

- ADJUSTABLE WITH TWO SIDE KNOBS
- ACCOMMODATES UMBRELLAS FROM 1.25"(32CM) TO 1.5"(38CM)
- CEMENT AND CERAMIC TILE
 MOSAIC PATTERN

ITEM DIMENSIONS Length: **19.68 in.** Width: **19.68 in.** Height: **14.37 in.** Weight: **65lb.**

40Q: **580** Case QTY: **1**

19L SQUARE WATER UMBRELLA BASE



19L SQUARE WATER UMBRELLA BASE

59667

- 5 GALLON CAPACITY
- WEIGHS UP TO 55 LBS. IF FILLED WITH SAND
- CREATED OF 100% PLASTIC
- EASY TO LIFT AND CARRY WITH ITS BUILT-IN HANDLE
- FITS STANDARD UMBRELLAS FROM 1.25"(32CM) TO 1.5"(38CM)

Length: **17.32 in.** Width: **17.32 in.** Height: **4.92 in.** Weight: **3.3 lb.**

40Q: **2210** Case QTY: **1**

81.4LB **CONCRETE UMBRELLA BASE** WITH WHEELS



81.4 LB CONCRETE UMBRELLA BASE WITH WHEELS


59618

- CONCRETE CONSTRUCTION
- ATTACHABLE LOCKING WHEELS INCLUDED
- ADJUSTABLE WITH A SIDE KNOB
- ACCOMMODATES STANDARD UMBRELLAS FROM 1.25" (32CM) TO 1.5" (38CM)

Length: 19.70 in. Width: 19.70 in. Height: 16.54 in. Weight: 81.40 lb.

40Q: **570** Case QTY: **1**







42 LB GRANITE UMBRELLA BASE 39012A

- SOLID GRANITE BASE
- DURABLE STEEL POLE
- WEATHER-RESISTANT COATING
- BUILT IN CARRYING HANDLE

ITEM DIMENSIONS Length: 16.90 in. Width: 16.90 in. Height: 13.97 in. Weight: 42 lb.

40Q: **860** Case QTY: **1**

12KG SECTOR UMBRELLA BASE



12KG SECTOR BASE - BLACK

60479A

- ENVIROSTONE® CONSTRUCTION
- RUST AND WEATHER RESISTANT
- FOR QUADRANTS OF AN OFFSET UMBRELLA BASE'S CROSS BEAMS
- BUILT IN CARRYING HANDLE

Length: **25.98 in.** Width: **19.09 in.** Height: **1.65 in.** Weight: **26.4 lb.**

40Q: **1400** Case QTY: **1**

18KG ANTIQUE BRONZE UMBRELLA BASE

18KG VERANDA UMBRELLA BASE - ANTIQUE BRONZE

60480A

- ENVIROSTONE® CONSTRUCTION
- RUST AND WEATHER RESISTANT
- CLASSIC DESIGN AND BRONZE FINISH
- FITS UMBRELLA POLES UP TO 2 INCHES IN DIAMETER

TEM DIMENSIONS Length: 21.5 in. Width: 21.5 in. Height: 13.58 in. Weight: 39.6 lb.

40Q: **890** Case QTY: **1**



AVAILABLE IN BLACK #60481A

12KG GAELEN UMBRELLA BASE

18KG GAELEN UMBRELLA BASE

- ENVIROSTONE® CONSTRUCTION
- RUST AND WEATHER RESISTANT
- CLASSIC DESIGN
- FITS UMBRELLA POLES UP TO **2 INCHES IN DIAMETER**

ITEM DIMENSIONS Length: **17.72 in.** Width: **17.72 in.** Height: **13.19 in.** Weight: 26.4 lb.

40Q: **1400** Case QTY: 1



60475A


60474A

60476A

60478A



22KG POLYCRETE UMBRELLA BASE





22KG POLYCRETE UMBRELLA BASE - BLACK 69324

- COMPOUND CONCRETE UMBRELLA BASE
- RUST AND WEATHER RESISTANT
- CLASSIC DESIGN AND BRONZE FINISH
- INCLUDES ADAPTERS TO FIT 38 48 MM UMBRELLA POLES

Length: **18.9 in.** Width: **18.9 in.** Height: **13.78 in.** Weight: **48.4 lb.**

40Q: **850** Case QTY: **1**

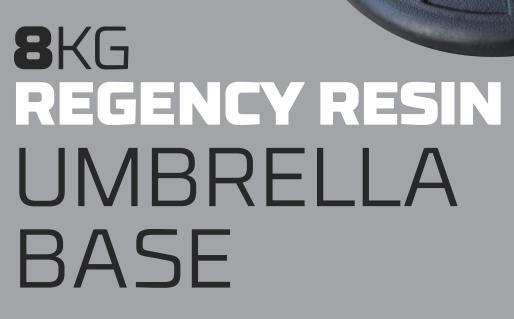
14KG **STONE RESIN UMBRELLA BASE**

14KG STONE RESIN UMBRELLA BASE 63138

- ENVIROSTONE® CONSTRUCTION
- RUST AND WEATHER RESISTANT
- CLASSIC DESIGN
- FITS UMBRELLA POLES UP TO 2 INCHES IN DIAMETER

ITEM DIMENSIONS Length: **19.48 in.** Width: **19.48 in.** Height: **12.80 in.** Weight: **30.8 lb.**

40Q: **1200** Case QTY: **1**



8KG REGENCY RESIN UMBRELLA BASE 63137

- ENVIROSTONE® CONSTRUCTION
- RUST AND WEATHER RESISTANT
- CLASSIC DESIGN
- FITS UMBRELLA POLES UP TO 2 INCHES IN DIAMETER

ITEM DIMENSIONS Length: **16.73 in.** Width: **16.73 in.** Height: **12.60 in.** Weight: **17.60 lb.**

40Q: **2050** Case QTY: **1**



GHP Group, INC. 6440 W Howard St., Niles, IL 60714 1-877-447-4768 | ghpgroupinc.com OutdoorLiving@ghpgroupinc.com