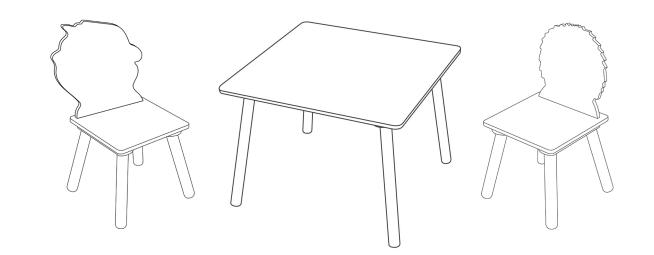
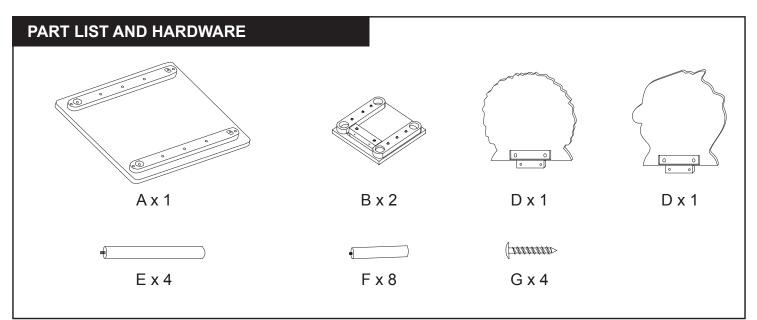


Liberty House Toys Jungle Table and Two Chairs Set Item Code: MZ3868-N








CARE/CLEANING INSTRUCTIONS

- Wipe furniture with a soft dry cloth, do not use paper as this may be abrasive to the finish.
- The set should be cleaned with a damp cloth and dried with a dry cloth.
- DO NOT use bleach or chemical solutions to clean the product.
- DO NOT expose to sunlight or other heat sources for a prolonged period.
- DO NOT store or leave outside.
- Periodically check the tightening of legs and screws.

 \triangle

TOOLS REQUIRED:

Phillips Head Screw Driver (not supplied)
Flat Head Screw Driver (not supplied)




CHAIR ASSEMBLY

Step ①

B G G D



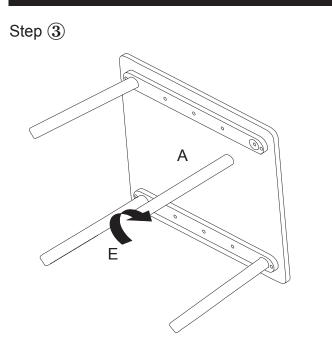
Complete



Secure Seat Back D to Seat B using 2 x Screw G. **REPEAT FOR OTHER CHAIR.**

Screw 4 x Chair Leg F in to Seat B. **REPEAT FOR OTHER CHAIR.**

TABLE ASSEMBLY





Screw 4 x Table Leg E in to Table Top A.



Liberty House Toys 20-24 Gibraltar Row King Edward Industrial Estate Liverpool L3 7HJ United Kingdom

WARNING: CHOKING HAZARD – Small parts.