SB-3660 drop-in bathtub

Model number:

141101

Dimensions: 60" x 36" x 22" **Installation:** Drop-in **Material:** AcrylX™



Standard Features:

- Deep and spacious bathing well
- Backrest with lumbar support
- Armrests
- Deck for faucet
- 20 1/2 inch deep sump
- Bottom bathing well: 44 inch L x 22 inch W
- Textured floor
- End drain

Product characteristics:

- Integrated Armrest
- Deck Space for Faucet
- Comfortable backrest

Systems:

8 Bodywrap

Warranty:

Lifetime limited

Stand	lard	l col	lors:

S	White (002)	ş	Bone (004)	Biscuit (007)

Certifications

MAAX products adhere to one or more of the following certifications:



Options (Visit our website for a complete list of our options)

No	Description
☐ OPT 10172	In-line heater (factory-installed)
☐ OPT 10174	Pump position opposite standard position
☐ OPT 10175	Designer grab bars in Chrome
OPT 20209	Trim Kit for Bodywrap whirlpool system

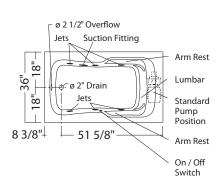


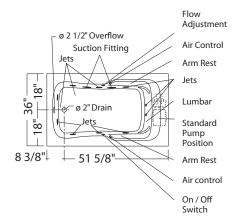
SB-3660 drop-in bathtub

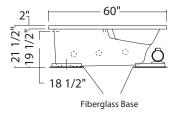
Model number:

141101

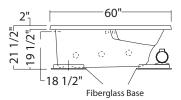
Dimensions: 60" x 36" x 22" **Installation:** Drop-in **Material:** AcrylX™







6-jet Homestead Collection SB-3660 HMS (illustrated)



10-jet Bodywrap System SB-3660 BWS (illustrated)

Dimensions:

60 x 36 x 21 1/2 in.

Water capacity:

96 gallons

Weight:

79 lbs

Bathing well:

51 1/8 X 25 1/8 in.

Deep sump height:

19 3/4 in.

Deck width:

4 1/2 in.

Drain location:

End

All dimensions are approximate. Structure measurements must be verified against the unit to ensure proper fit.

Project:
Contractor:
Representative:
Date:
Tel:
Notes:

