
### N 70, Induction hob, 60 cm, T46PD53X2





Induction	Width (cm)	▶ 56 ◀	
-----------	------------	--------	--

#### Optional accessories

Z9442X0 Set of 3 pots and 1 pan

#### Standalone induction cooktop with TouchControl.

- $\sqrt{}$  TouchControl is a highly convenient way to control the hob. One touch is enough. A timer is also included.
- $\checkmark\,$  Combi Induction 2 individual induction cooking zones can be combined to 1 large zone with even heat distribution.
- $\sqrt{}\,$  Power Move 2 the CombiZone is divided into two heating zones: boiling in the front and keeping warm in the rear zone.
- $\sqrt{}$  Induction With induction cooking, the heat is generated directly in the cookware for precise cooking that stops when power is off.
- $\checkmark\,$  PanBoost Optimised power level function for more flexible and even faster heating.

#### Features

#### Technical Data

Product name/family : Cooking zone ceramic Construction type : Built-in Energy input : Electric Total number of positions that can be used at the same time : 4 Required niche size for installation (HxWxD) :  $56 \times 560-576 \times$ 500-516 Width of the product (mm) : 572 Dimensions of the product (mm) : 56 x 572 x 512 Dimensions of the packed product (HxWxD) (mm) :  $126 \times 753 \times 608$ Net weight (kg) : 11.591 Gross weight (kg) : 13.0 Residual heat indicator : Separate Location of control panel : Hob front Basic surface material : Ceramic Color of surface : Black Approval certificates : AENOR, CE Length of electrical supply cord (cm) : 110 EAN code : 4242004232797 Electrical connection rating (W) : 6900 Voltage (V) : 220-240 Frequency (Hz): 60; 50



# *N* 70, Induction hob, 60 cm, T46PD53X2

#### Features

#### Control

• Touch control

#### Flexibility

- Combi zone
- 4 zone induction hob
- •

#### Special features

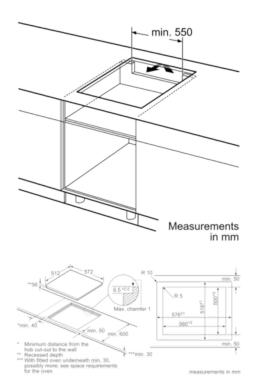
- Boost setting for all zones
- Variable 17-stage power settings for each zone
- Digital display of cooking levels
- 2 stage residual heat indicators
- Timer with automatic shut off for all zones LED timer for each zone with switch off function and acoustic signal
- ReStart function
- Automatic pan recognition Safety cut out facility Control panel lock Control panel suspension
- Keep warm function
- Energy consumption display

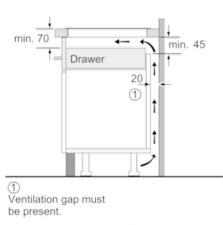
#### Technical information

- Cooking zones: 1 x Ø 210 mm, 2.2 KW (max. Power levels 3.7 KW) Induction; 1 x Ø 190 mm, 2.2 KW (max. Power levels 3.7 KW) Induction; 1 x Ø 145 mm, 1.4 KW (max. Power levels 2.2 KW) Induction; 1 x Ø 180 mm, 1.8 KW (max. Power levels 3.1 KW) Induction
- Measurement: (H/B/T) 56 x 572 x 512 mm
- Installation dimensions: (ID/W/D) 56 mm x 560 mm x 500 mm
- 60 cm width
- Length wire connection: 110 cm
- Main switch
- Min. worktop thickness: 30 mm
- Output 6900 W
- Cable included in packaging

# *N* 70, Induction hob, 60 cm, T46PD53X2

## Dimensioned drawings





Measurement in mm

