


Serie | 4, Induction hob, 60 cm, PUE611BF1B



OO OO Touchselect	HIh hIH	QuickStart	
-------------------------	------------	------------	--

Optional accessories HEZ390042 : Set of 3 pots and 1 pan

The Induction hob: Faster than gas and ceramic hobs, induction is easier to clean and more energy efficient.

- **TouchSelect:** Selection of the desired cooking zone and easy setting of the desired power level.
- **Induction:** Fast, precise cooking, easy cleaning and low energy consumption.
- Plug & Play: Plugs easily into the socket.
- PowerBoost: Up to 50% more power for faster heating.
- **Timer with switch-off function:** Turns off the assigned cooking zone after the set time.

Technical Data

ng zone ceramic Built-in Electric same time : 4 0-560 x 490-500 592 51 x 592 x 522 1) :
Electric same time : 4 0-560 x 490-500 592 51 x 592 x 522
same time : 4 0-560 x 490-500 592 51 x 592 x 522
0-560 x 490-500 592 51 x 592 x 522
592 51 x 592 x 522
592 51 x 592 x 522
51 x 592 x 522
n):
.26 x 753 x 603
11.115
12.0
Separate
Hob front
Ceramic
Black
AENOR, CE
110
4242002870526
3000
220-240
50; 60





Serie | 4, Induction hob, 60 cm, PUE611BF1B

The Induction hob: Faster than gas and ceramic hobs, induction is easier to clean and more energy efficient.

Key Information

- Electronic control
- TouchControl
- Digital display
- Automatic safety shut off
- Control panel lock
- PowerBoost function for all zones
- Automatic pan recognition sensor Automatic safety shut off Control panel lock

Design

- **-** 592 mm
- Frameless design
- 4 induction cooking zones

Safety Features

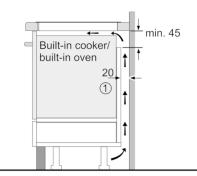
- Variable 17-stage power settings for each zone
- Main on/off switch
- Timer for all zones Timer - shows how long the cooktop is in use
- QuickStart function
- PowerBoost function for all zones
- ReStart function

Performance/technical information

- Connection cable (1.1 M)
- Connected load: 3 kW
- Min. worktop thickness: 30 mm
- 2 stage residual heat indicator for each zone
- Cooking zones: 1 x Ø 180 mm, 1.8 KW (max. Power levels 3 KW) Induction; 1 x Ø 180 mm, 1.8 KW (max. Power levels 3 KW) Induction; 1 x Ø 145 mm, 1.4 KW (max. Power levels 2.2 KW) Induction; 1 x Ø 210 mm, 2.2 KW (max. Power levels 3 KW) Induction
- This hob is equipped with a UK 3 pin plug for an easy plug & play installation. The plug limits the maximum power output to 3 kW. For higher power output, please select a hob without plug and ensure installation is carried out by a qualified electrician.



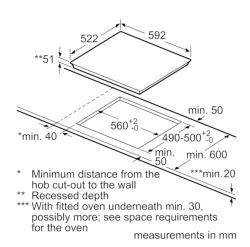
Serie | 4, Induction hob, 60 cm, PUE611BF1B

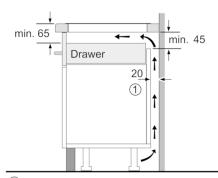




① Ventilation gap must be present

All measurements in mm







Measurements in mm

