# FLOS

#### **BELVEDERE SPOT SINGLE F3**

9°

Beam angle Mounting Lamps description Environment Finish Technical description

Base on ground 6 x IW Power LED - 3000k Outdoor Grey, Deep brown Family of adjustable outdoor LED lighting luminaires (double rotation wortischer and herizontal auto) suitable for floor

rotation, vertical and horizontal axle) suitable for floor installations (ground or buried) and with remote power supply box; also available in the version with base and stake, both solutions have no installation box. Available in three different heights. Remote power supply box IP67, factory-sealed, external connection IP68 with anti-humidity gel, watertight cable gland IP68, sealed head.



designed by Antonio Citterio with Toan Nguyen

Family of adjustable outdoor LED lighting luminaires

Deep brown

Grey

#### ELECTRICAL

Emergency Voltage (V)

#### PHYSICAL

Construction material Weight (kg) Aluminum 2.30

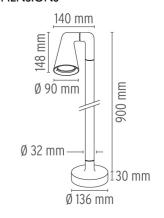
Without 100/240



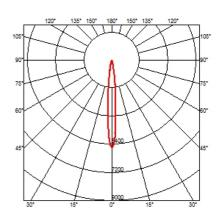
### 

F0982018

F0982006







www.flos.com info@flos.it

## FLOS

Belvedere Spot Single F3 . Lamps



IW Power LED 9

Lamp Watt: | W Lamp category: LED Lamp type: POWER LED 6 x IW 9°



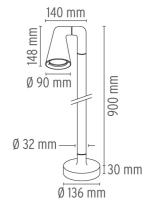
Belvedere Spot Single F3

designed by Antonio Citterio with Toan Nguyen

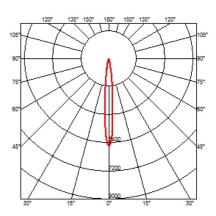
Family of adjustable outdoor LED lighting luminaires



DIMENSIONS







www.flos.com info@flos.it