



CALURATEN

Features and Benefits

- Nourishes & Protects hair and scalp
- 3x Faster than standard permanent hair colour • 4 series that offer 100% white hair coverage
- All Shades Intermixable
- Offers up to 3 levels of lift
- Longevity & Shine

Mixing ratio 1:1

	PROCESSING	TIME
Tone on tone or darker	10 minutes	20 vol. (6%)
White hair coverage	10 minutes	20 vol. (6%)
1 level of lift	15 minutes	20 vol. (6%)
2 levels of lift	15 minutes	30 vol. (9%)
3 level of lift	15 minutes	40 vol. (12%)

Tip: Timely application is imperative. Do not exceed processing time.

For global colour application service, use Calura Gloss or Calura Permanent Shine Hair Colour for mid-lengths and ends.

After all colour services, follow with Calura Moisture Balance Cleanser and Colour Lock for maximum longevity.

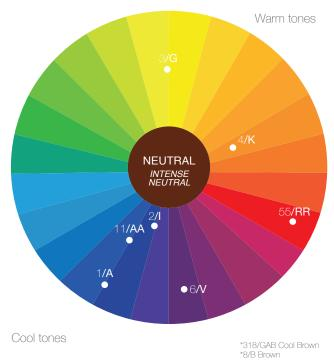
White hair coverage

- For optimal white hair coverage, use a level 8 or darker.
- For resistant white hair, use a 20 vol. (6%) developer, 15 minutes is the minimum processing time.
- Fashion shades do not cover white hair. For coverage: 25% White = 25% Covering shades + 75% Fashion Shades +50% White = 50% Covering shades + 50% Fashion Shades

RIES	TONE	DIRECTION
		_


Neutral Neutral Intense Neutral 318/GAB Cool natural 100% white coverage series 8/B Warm


Colour wheel




Natural levels Underlying pigments 10- Very pale blonde Extra pale yellow 9- Very light blonde Pale yellow 8- Light blonde Yellow 7- Medium blonde Yellow-orange Orange Orange-red Red-orange 2- Very dark brown Red-brown Dark red-brown

Neutral Intense Ash Intense Neutral 11/AA 1/A 100% 100% 7-1/7A 6-11 / 6AA








Gold

3/G

Cool Brown


318/GAB

100%




Copper

4/K



Intense Red

55/RR



Violet

6/V

Brown

8/B