
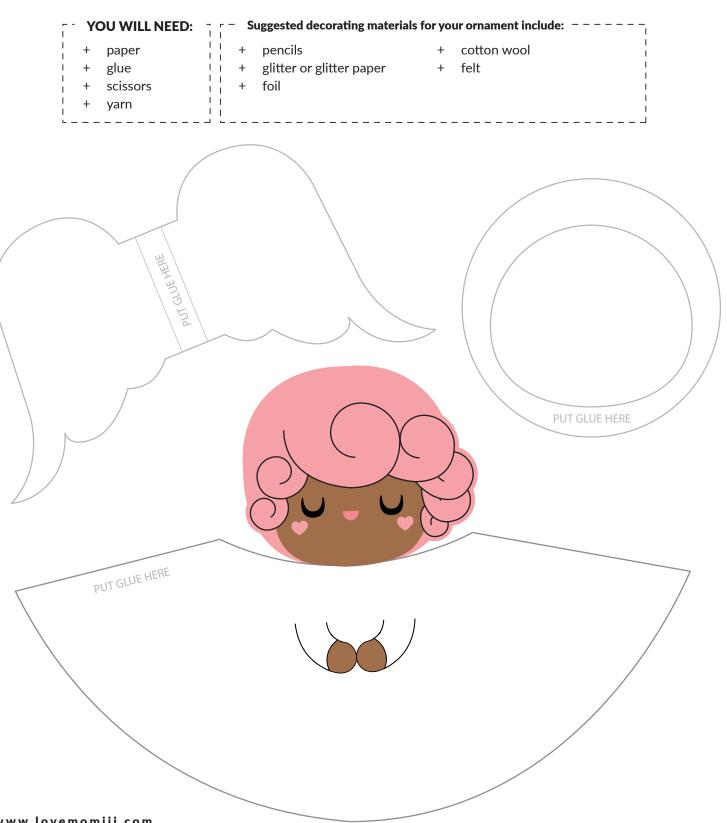


- 1. Cut out all the shapes and decorate them however you like!
- 2. Bend the body into a cone shape and glue it together at the back
- 3. Glue the wings onto the back of the body
- 4. Attach the halo onto the back of her hair with glue
- 5. Punch a hole in the halo and then thread yarn through, tying it together at the top.






- 1. Cut out all the shapes and decorate them however you like!
- 2. Bend the body into a cone shape and glue it together at the back
- 3. Glue the wings onto the back of the body
- 4. Attach the halo onto the back of her hair with glue
- 5. Punch a hole in the halo and then thread yarn through, tying it together at the top.





- 1. Cut out all the shapes and decorate them however you like!
- 2. Bend the body into a cone shape and glue it together at the back
- 3. Glue the wings onto the back of the body
- 4. Attach the halo onto the back of her hair with glue
- 5. Punch a hole in the halo and then thread yarn through, tying it together at the top.





- 1. Cut out all the shapes and decorate them however you like!
- 2. Bend the body into a cone shape and glue it together at the back
- 3. Glue the wings onto the back of the body
- 4. Attach the halo onto the back of her hair with glue
- 5. Punch a hole in the halo and then thread yarn through, tying it together at the top.

