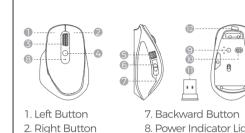


RECHARGEABLE • THUMB SCROLL



- 3. Scroll Wheel 4. DPI Button
- 5. Scroll Wheel
- 6. Forward Button
- 10. Switch
- 12.Charging Port





PRODUCT FUNCTION



- 11. USB Receiver



8. Power Indicator Light 9. Mode Switch Button





2.4GHZ CONNECTION



- Slide the power 2. Take the USB receiver. switch to "ON" 0 10
- 3. Plua the USB Receiver into the USB port.



the mouse enters the USB mode.

button until the white



BLUETOOTH® CONNECTION

 Slide the power 4. Press the mode switch switch to "ON".



3. Long press the mode switch button for 3-5 seconds until the white light flashes quickly, means that the mouse enters the Bluetooth pairing mode.

BLUETOOTH® CONNECTION



switch button to switch





System Windows

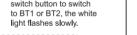


2. Press the mode





QW PCM-265 M4 / QW PCM-265 M4





4 Click "Setting"-Bluetooth-ON



Search for "QW PCM-265 M4 / QW PCM-265 M4", recommend to click "QW PCM-265 M4" to enter pairing.



BLUETOOTH® CONNECTION

The mouse will work when "QW PCM-265 M4 / QW PCM-265 M4" showed as "connected".



For Mac OS

Please refer to Step 1-3 of Bluetooth Mode Connection before pairing.

Mac click: "System Preferences"



System Preferences "click" Bluetooth

BLUETOOTH® CONNECTION



The mouse will work when "QW PCM-265 M4/ QW PCM-265 M4" showed as "connected".



For iOS

4 Click on iPad: "Settings."



Please refer to Step 1-3 of Bluetooth Mode Connection before pairing.



6 Click: General-Bluetooth-ON



* This mouse supports iOS 13 or above.





The mouse will work when "QW PCM-265 M4 / QW PCM-265 M4" showed as "connected".

Notifications

Location Services

Brightness & Wallpaper

Mail, Contacts, Calendars

Connection before pairing.

For Android

BLUETOOTH® CONNECTION





BLUETOOTH® CONNECTION

QW PCM-265 M4

Please refer to Step 1-3 of Bluetooth Mode

BLUETOOTH® CONNECTION

Status bar and Notifications

The mouse will work when "QW PCM-265 M4/ QW PCM-265 M4"

6 "System Preferences" click "Bluetooth"

(Personal Hotspot

Bluetooth

showed as "connected".

Paired devices

QW PCM-265 M4

QW PCM-265 M4

MULTI-CONNECT

The light shows white

BT1 Mode

BT2 Mode

of the mouse.

The light shows white

The light shows white

Short press the mode switch button on the bottom

Engine: Optical Mouse DPI: 800/1200/1600/2400/3200 dpi After completing BT1, BT2 and 2.4G connection, short press the mode switch button on the bottom Mouse Button Life: 5 million times click Battery: 450 mAh rechargeable battery of the mouse to easily switch between devices. Mouse Size: 120x78x45mm

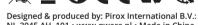
> Mouse Weight: 110g 2.4GHz Transmission Main Specifications: Transmission Distance: 20 meters Working Voltage: 1.5 V

Working Current: 15mA Bluetooth Transmission Main Specifications:

MAIN SPECIFICATIONS

Transmission Distance: 20 meters Working Voltage: 1.5 V Working Current: 15mA





NL-3045 AH, 101 • www.gware.nl • Made in China Requires PC/mac with USB port. Comply with all Windows &

Mac operation systems. Specifications, colours and contents may vary from illustrations. All trademarks and trade names are those of their respective owners.