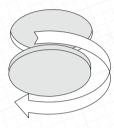
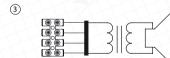


MC 4TA metal ceiling loudspeaker

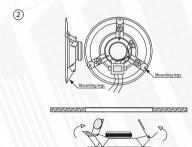
(1)



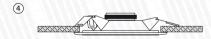
Cut out Ø 155 mm hole for MC 4TA.



Connect speaker to signal line via block terminal. (Select required transformer power tap)



Lift speaker mounting legs.



Carefully push speaker into cut hole.

Please pay attention: Mount the loudspeaker on the reliable base only.