
EXI-410 Inverted Microscope



EXI-410 Inverted Microscope

ACCU-SCOPE's new EXI-410 Inverted Microscope delivers outstanding optical performance, convenience and flexibility to researchers, educators and clinicians. Ideal for the daily rigors of tissue culture applications and more advanced observation methods, the EXI-410 features a newly designed NIS60 infinity-corrected optical path with long working distance Plan Achromat and semi-Apochromatic objectives and an extra-long working distance condenser.

The EXI-410 is available in three standard configurations featuring a selection of contrast methods including brightfield, phase contrast, emboss contrast and fluorescence, suitable to address a wide variety of applications.

SPECIFICATIONS

Optical System Observation Methods NIS60 Infinity Optical System, f=200mm

Brightfield, Phase Contrast, Emboss Contrast, Fluorescence

Viewing Body

Seidentopf Viewing Head, Inclined at 45°, Interpupillary 48-75mm; binocular head rotates to raise/lower viewing position by 35mm; ø30mm eyetubes; left-

side camera port (light split with eyepieces: 100/0 and 0/100)

Eyepieces **Nosepiece**

Objectives

WF10x/22mm Quintuple Nosepiece

Infinity LWD Plan Phase 10x, 20x, 40x

Infinity LWD S-APO Fluor Phase 4x, 10x, 20x, 40x

Infinity LWD S-APO Plan Fluor 4x, 10x, 20x, 40x

Stage

Holders

Fixed plain stage 170mm(X) × 250mm(Y); 300mm wide with auxiliary stages installed; Optional mechanical stage movement range 129mm(X) × 83mm(Y)

• Terasaki holder / ø65mm petri dish holder

ø35mm petri dish holder

ø54mm petri dish holder, hemocytometer, glass slide holder

ø90mm petri dish holder

• Universal holder for Terasaki plate holder, glass slide, ø35-65 dish

and hemocytometer

Well clamper

Extra-long working distance condenser, WD 75mm, N.A. 0.3 Condenser Slider Universal phase contrast slider 4x, 10x/20x/40x, filter slot

Cast aluminum alloy Stand

Illumination 3 watt S-LED transmitted illuminator

3 watt LED transmitted illuminators: DAPI 365nm, 395nm or 405nm; GFP/FITC Fluorescence

470nm; TRITC 525nm; Texas Red 560nm; Cy5 640nm; 3-position filter cube

Coaxial coarse and fine focus; fine-focus precision 0.002mm; Focusing focus range: 7mm up, 1.5mm down; total travel limit 18.5mm

Camera adapters, eyepieces, reticles, micrometers, IF550nm green filter, Accessories

Dust cover, Centering telescope

543mm x 243mm x 470mm (563mm x 243mm x 470mm **Dimensions (LWH)**

with fluorescence configuration)

5-year limited warranty for parts, labor and electronic components. Warranty

1-year warranty on LED bulbs

Design, features and specifications are subject to change without notice.

ISO 9001


ISO 14001

ACCU-SCOPE®

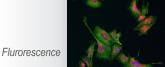




Standard side-mount camera port allows easy access to camera controls.

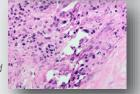


Optional holders accommodate a variety of specimens.





Phase Contrast



Brightfield



Embossed



