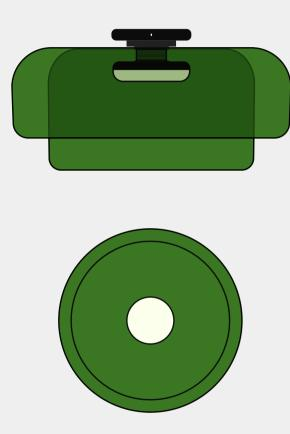
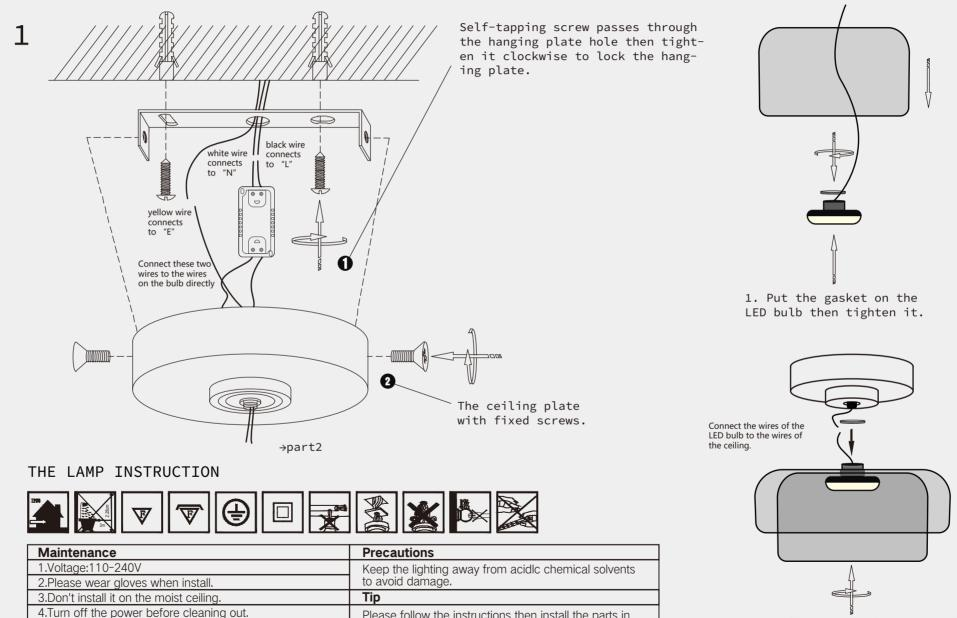


Installation Instructions



Nordic Designer Creative Personality Medieval Glass Ceiling Lamp

CL0028



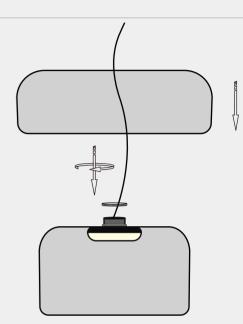
Please follow the instructions then install the parts in

the correct order


5.Please wash with the sanitizer without corrosivity.

3. LED bulb crosses through the hole of the first large shade then with the third gasket tightened.

2



2. LED bulb crosses through the hole of the second layer shade, put the second gasket then tighten it.



4.Installation completed Turn on the power.