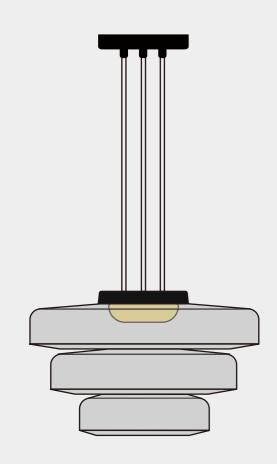
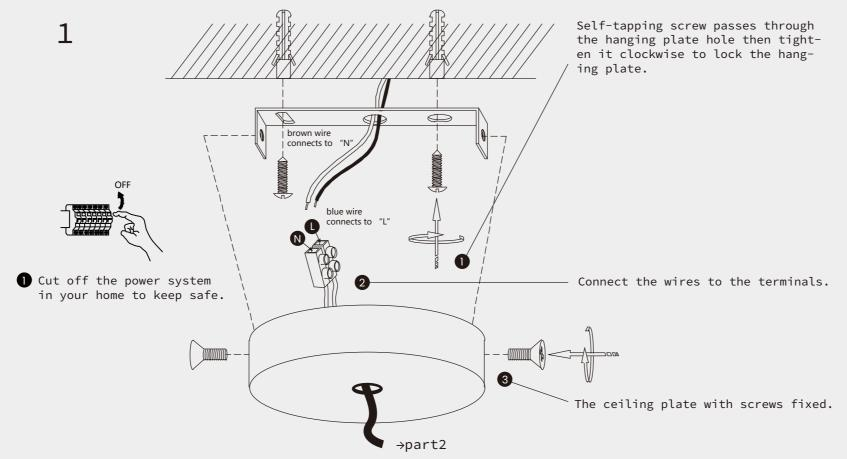


Installation Instructions



Nordic Postmodern Creative Glass Pendant Lighting

PL0503

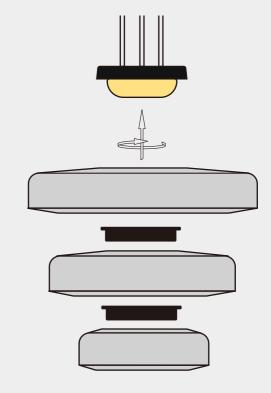


THE LAMP INSTRUCTION



Nbjoufobodf	Qsfdbvujpot
2/Wpmubhf;221.351W	Lffq!uif!mjhiujoh!bxbz!gspn!bdjemd!difnjdbm!tpmwfout!
3/Qmfbtf!xfbs!hmpwft!xifo!jotubmm/	up!bwpjelebnbhf/
4/Epo(u!jotubmm!ju!po!uif!npjtu!dfjmjoh/	Ujq
5/Uvso!pgg!uif!qpxfs!cfgpsf!dmfbojoh!pvu/	Qmfbtf!gpmmpx!uif!jotusvdujpot!uifo!jotubmm!uif!qbsut!jo
6/Qmfbtf!xbti!xjui!uif!tbojuj{fs!xjuipvu!dpssptjwjuz/	uif!dpssfdu!psefs/

nstall 3 lampshades from top to bottom.



3 Turn on the power.

