Outono Poplar Medium

REFERENCE AP1366/1



DESCRIPTION

Inspired by the nostalgic and dramatic autumn season. The mysterious and melodramatic Outono collection was one of the first collections to embrace the Serip organic style. Designed with a random disposition of glass leaves that look like floating lights embraced by branches. The clear glass gives the collection a totally contemporary look. Ideal for classic and contemporary areas. The flat solutions of the Outono collection are ideal for not very high spaces.

Finish shown here Metal FO/PB | Glass 06

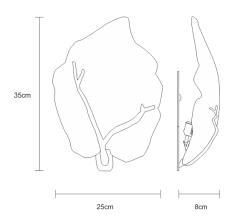
Designed and produced by hand in Portugal.

Serip reserves the right to make changes or improvements at any time it deems useful to guarantee the highest quality standards for its products.

Hand-finished, some variations may occur.

All the glass models are designed by Serip and exclusively handmade produced, establishing a unique and prestigious feature of the glass handwork art. For this reason, there is the possibility of variation in measures, weight, colour and shape represented.

TECHNICAL DRAWING



TECHNICAL SPECIFICATIONS

MEASUREMENTS

FIXTURE SIZE & WEIGHT Width 25cm / 10in Height 35cm / 14in Depth 8cm / 3in Weight 2kg / 4lb

PACKAGE SIZE & WEIGHT
(m)Package 1/2 0.64cm x 0.46cm x 0.64cm
=0.19CBM
(in)Package 1/2 0.25in x 0.18in x 0.25in
=6.65US GAL

ELECTRIC FEATURE

Installation Wall IP degree IP 20

220-240V 50Hz-60Hz Max Power Consuption 40W Light Sources 1 x G9 Max 40W

Included Sources
Light Sources
1 x G9 LED 2W
Lumens 230lm
Kelvin 3000
CRI 80

Optional Sources Light Sources 1 x G9 LED 3W Lumens 300lm Kelvin 3000 CRI 80

110-120V 50Hz-60hZ Max Power Consuption 25W Light Sources 1 x G9 Max 25W

CARE INSTRUCTIONS

Due to the nature of our exquisite hand applied finishes, wipe clean with a soft, dry cloth or static duster must be used to clean the fixture.

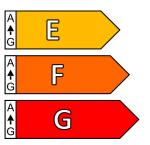
Always avoid the use of harsh chemicals or abrasive cleaners as they may cause damage to the fixture's finish.

Cleaning is limited to the outer surfaces, shades or glass. It is important to ensure that no moisture enters the terminal compartment or reaches any live parts.

As our products are subject to technical modifications, we cannot guarantee, that all information is always up to date. Please contact our technical department with any queries.

ENERGY RATING

This luminaire allows lights sources with energy efficiency class



CERTIFICATIONS



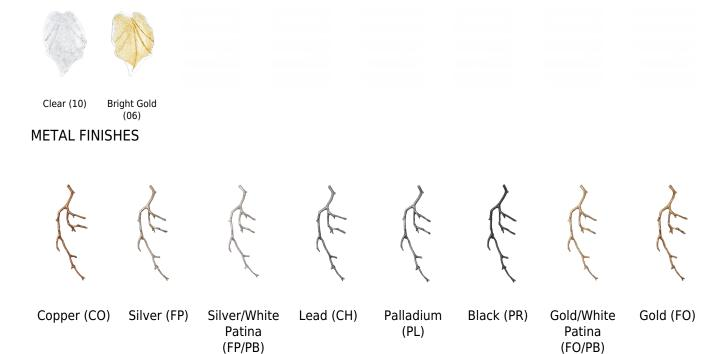






OPTIONAL FINISHES

GLASS FINISHES



The state of the s

Talha (TA)