Nenufar Nymphaea Medium

REFERENCE AP1475/6



DESCRIPTION

Ethereal and whimsical, the Nenufar Collection stands closely connected to its direct inspiration, the aqueous nature. Beyond its particular dense structure and closed shape in some designs, it seeks an uncanny levitating sense, allowing multiple perspectives through the carefully crafted Murano glass pieces. Through the glass specifications, the Nenufar achieves diffuse lighting providing an alluring romantic sense, reminiscent of the natural beauty of nature. Ideal for delicate interiors of vertical architecture.

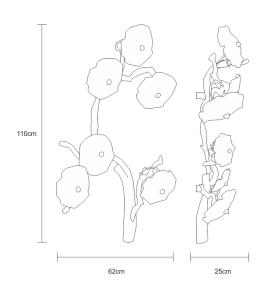
Designed and produced by hand in Portugal.

Serip reserves the right to make changes or improvements at any time it deems useful to guarantee the highest quality standards for its products.

Hand-finished, some variations may occur.

All the glass models are designed by Serip and exclusively handmade produced, establishing a unique and prestigious feature of the glass handwork art. For this reason, there is the possibility of variation in measures, weight, colour and shape represented.

TECHNICAL DRAWING



TECHNICAL SPECIFICATIONS

MEASUREMENTS Height 110cm / 43in Depth 30cm / 12in Lenght 72cm / 28in Weight 25kg / 55lb

PACKAGE SIZE & WEIGHT

(m)Package 1/2 1.20cm x 0.90cm x 1.20cm =1.30CBM (in)Package 1/2 0.47in x 0.35in x 0.47in =45.76US GAL ELECTRIC FEATURE

Installation Wall IP degree IP 20

220-240V 50Hz-60Hz Max Power Consuption 240W Light Sources 6 x G9 Max 40W

Included Sources
Light Sources
6 x G9 LED 2W
Lumens 1380Im
Kelvin 3000
CRI 80

Optional Sources Light Sources 6 x G9 LED 3W Lumens 1800lm Kelvin 3000 CRI 80

110-120V 50Hz-60hZ Max Power Consuption 150W Light Sources 6 x G9 Max. 25W

CARE INSTRUCTIONS

Due to the nature of our exquisite hand applied finishes, wipe clean with a soft, dry cloth or static duster must be used to clean the fixture.

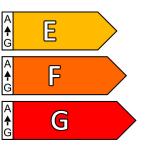
Always avoid the use of harsh chemicals or abrasive cleaners as they may cause damage to the fixture's finish.

Cleaning is limited to the outer surfaces, shades or glass. It is important to ensure that no moisture enters the terminal compartment or reaches any live parts.

As our products are subject to technical modifications, we cannot guarantee, that all information is always up to date. Please contact our technical department with any queries.

ENERGY RATING

This luminaire allows lights sources with energy efficiency class



CERTIFICATIONS







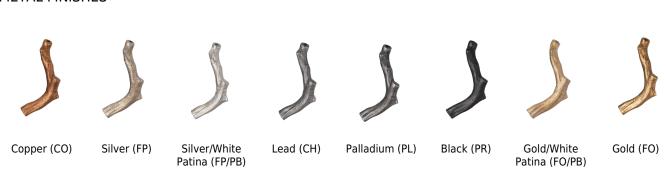


OPTIONAL FINISHES

GLASS FINISHES



METAL FINISHES





Talha (TA)