Aqua Morganianum Horizontal

REFERENCE AP1423/6



DESCRIPTION

Inspired by Winter water drops. The Aqua Collection is an iconic set of the Serip family, both by its element of inspiration and by its inherent association with our identity, expressing a strong connection to our main inspiration source, nature. The bronze structure expands in entangled branches that lead to floating glass pieces, a characteristic that concedes an airy touch together with its delicate and elegant look, concepts visible in the smallest detail of the glass drops. Through several chromatic choices and design options, the Aqua Collection presents itself as an exquisite nature-inspired piece, perfect for any concept.

Finish shown here Metal PR | Glass 44

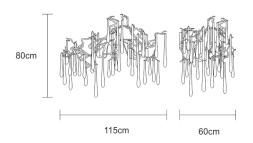
Designed and produced by hand in Portugal.

Serip reserves the right to make changes or improvements at any time it deems useful to guarantee the highest quality standards for its products.

Hand-finished, some variations may occur.

All the glass models are designed by Serip and exclusively handmade produced, establishing a unique and prestigious feature of the glass handwork art. For this reason, there is the possibility of variation in measures, weight, colour and shape represented.

TECHNICAL DRAWING



SERIP

TECHNICAL SPECIFICATIONS

MEASUREMENTS

=27.78US GAL

FIXTURE SIZE & WEIGHT Width 115cm / 45in Height 80cm / 31in Depth 60cm / 24in Weight 16kg / 35lb

PACKAGE SIZE & WEIGHT
(m)Package 1/2 0.94cm x 0.90cm x 0.93cm = 0.79CBM
(in)Package 1/2 0.37in x 0.35in x 0.37in

ELECTRIC FEATURE

Installation Wall IP degree IP 20

220-240V 50Hz-60Hz Max Power Consuption 240W Light Sources 6 x G9 Max 40W

Included Sources
Light Sources
6 x G9 LED 2W
Lumens 1380Im
Kelvin 3000
CRI 80

Optional Sources Light Sources 6 x G9 LED 3W Lumens 1800lm Kelvin 3000 CRI 80

110-120V 50Hz-60hZ Max Power Consuption 240W Light Sources 6 x G9 Max 40W

CERTIFICATIONS







CARE INSTRUCTIONS

Due to the nature of our exquisite hand applied finishes, wipe clean with a soft, dry cloth or static duster must be used to clean the fixture.

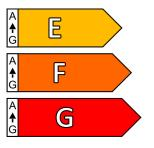
Always avoid the use of harsh chemicals or abrasive cleaners as they may cause damage to the fixture's finish.

Cleaning is limited to the outer surfaces, shades or glass. It is important to ensure that no moisture enters the terminal compartment or reaches any live parts.

As our products are subject to technical modifications, we cannot guarantee, that all information is always up to date. Please contact our technical department with any queries.

ENERGY RATING

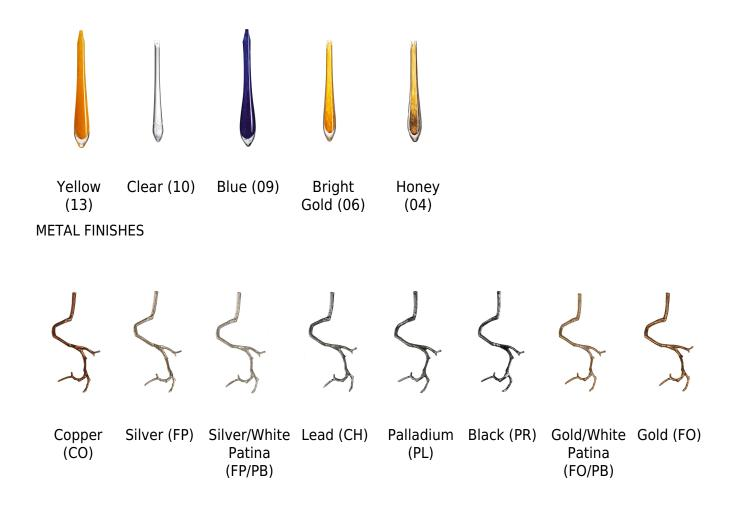
This luminaire allows lights sources with energy efficiency class



OPTIONAL FINISHES

GLASS FINISHES







Talha (TA)