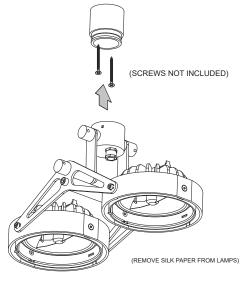
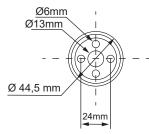
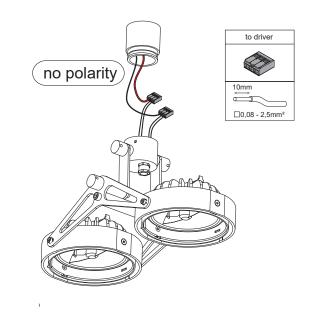
## NOMAD 2xLED GE

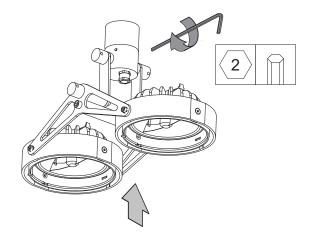
123520XX\_123521XX







Drive Current (mA)	Forward Voltage (Vf)	Power (W)
500	36	18





Turn off fixture immediatly when one lamp is broken. This will result in overloading the remaining lamps

The light source contained in this luminaire shall only be replaced by

the manufacturer or his service agent

## ONLY TO BE USED WITH LAMPS:

- 70000156 LU ARRAY 20°
- 70000157 LU ARRAY 45°

## Drivers:

see driver matrix - latest version on website www.supermodular.com or check sales contact









