

#### **TOILETS**

#### **DIANA BIDET TOILET**

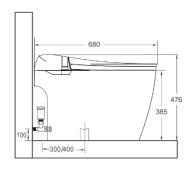
#### Diana Luxurious Integrated Toilet

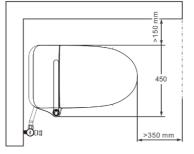


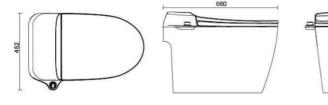












### eatures

- Hybrid Ecology System
  WATER SAVING dual flush 4.5 / 3L
  - minimum required water pressure only at 0.12MPa (Dynamic)
- TORNADO FLUSH for powerful flushing effect with less amount of water
- EWATER+ keeps toilet bowl and nozzle clean by prebenting bacteria with sanitizing
- CEFIONTECT prevent debris on toilet
- Fully equipped with comfortable rear, front and oscillating cleansing functions
- Auto lid opening and closing function
- Auto Soft light function usable for night time usage
- Auto Ultraviolet light function usable for sterilizing

EWATER+, highly effective sanitizer created by electrolyzed chloride ion in tap water. After use, it returns back to original state, environmental friendly

# Specifications 5 4 1

Flush system:

TORNADO FLUSH

Water Use: 4.5L / 3L

Rough-in: 300 mm (S-Trap)

D Shape Bowl Shape:

Water Pressure: 0.12MPa~0.75MPa 220~250V, 50/60Hz, Power Rating:

1120W

Length of Power Cord:

1.5 m

Bowl - Vitreous China Material:

Seat & Cover -Plastic Remote Controller -Aluminium

## Parts description

- DIANA Closet Bowl
- DIANA WASHLET unit



White (CEFIONTECT)